

### LABOUR GAZETTE

Started in 1921, the Labour Gazette, issued monthly, is a journal for the use of all interested in obtaining prompt and accurate information on matters specially affecting labour in India and abroad. It contains statistical and other information on consumer price index numbers for working class, industrial disputes, industrial relations, cases under labour laws, labour legislation, etc. Special articles on labour etc., are published from time to time.

Annual subscription for the year Sept. 1978—Aug. 1979 is being accepted at Rs. 12.

All amounts are payable in advance in Bombay, in full, either by M.O. or Cheques/Drafts drawn on Bombay Banks.

ALL CORRESPONDENCE AND REMITTANCES SHOULD BE ADDRESSED TO:

The Commissioner of Labour,
"Commerce Centre", Tardeo, Bombay-34: WB (India).

Tel. No. 393651

#### LABOUR GAZETTE

Advertisement Rates

Position		Full Page	Ha	Half Page		
Fosition	Per	one Per twe		Per twelve insertions		
	I	Rs. P. Rs. 1	P. Rs. P.	Rs. P.		
Inside page		50.00 540.0		324.00		
2nd Cover		55.00 702.0	00 •	•		
3rd Cover		60.00 648.0	00 •	•		
4th Cover	45.	75.00 810.	00 •	•		

<sup>\*</sup>Advertisements for 1/2 pages in the 2nd, 3rd and 4th covers are not accepted.

Advertisements, which are restricted to commercial and business products and services, banking, printing, publishing, etc. are accepted direct or through recognised advertising agents.

### Editoria

Edi

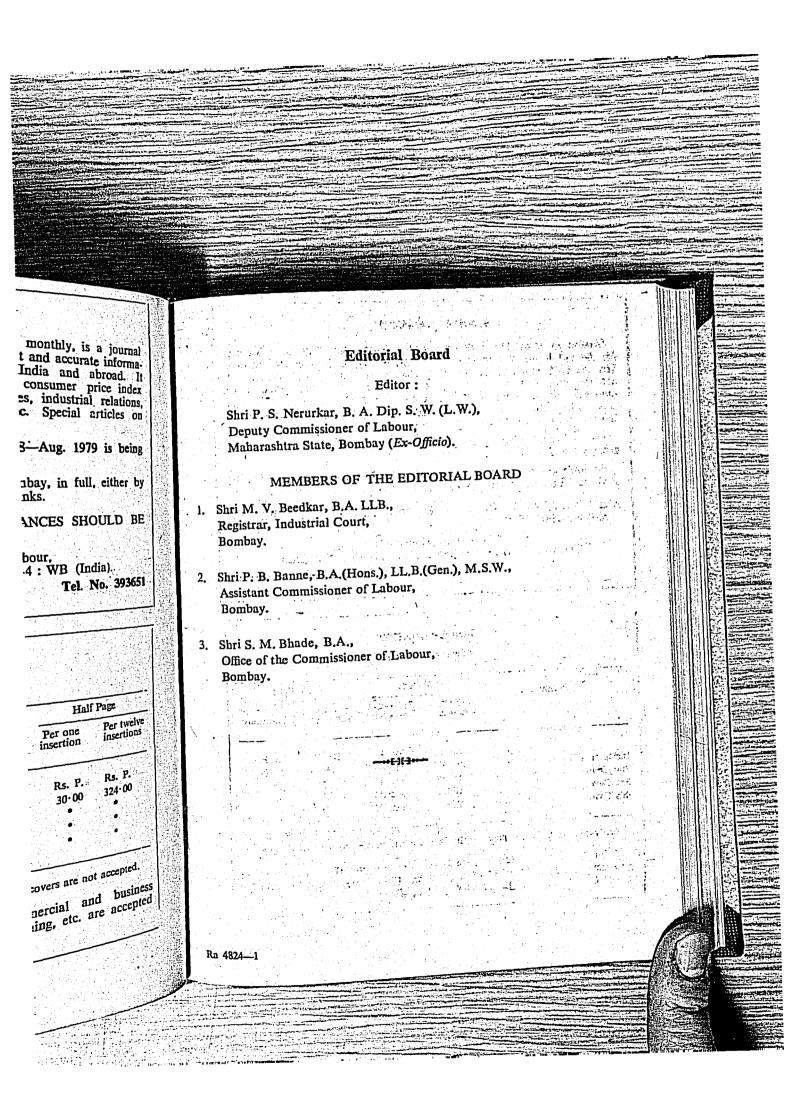
Shri P. S. Nerurkar, B. A. Dij Deputy Commissioner of Lat Maharashtra State, Bombay (

### MEMBERS OF THE

- Shri M. V. Beedkar, B.A. LLB., Registrar, Industrial Court, Bombay.
- Shri P. B. Banne, B.A. (Hons.), Assistant Commissioner of Lab Bombay.

\*\_/\_\_\_

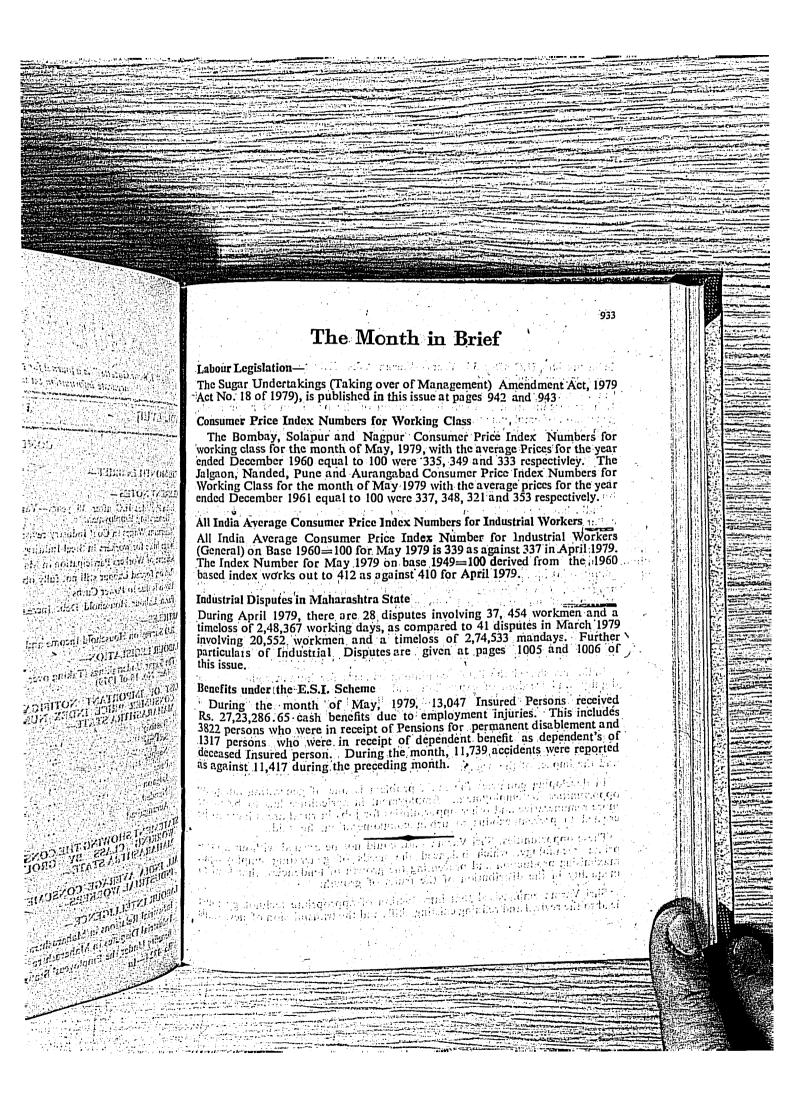
3. Shri S. M. Bhade, B.A.,
Office of the Commissioner of
Bombay.

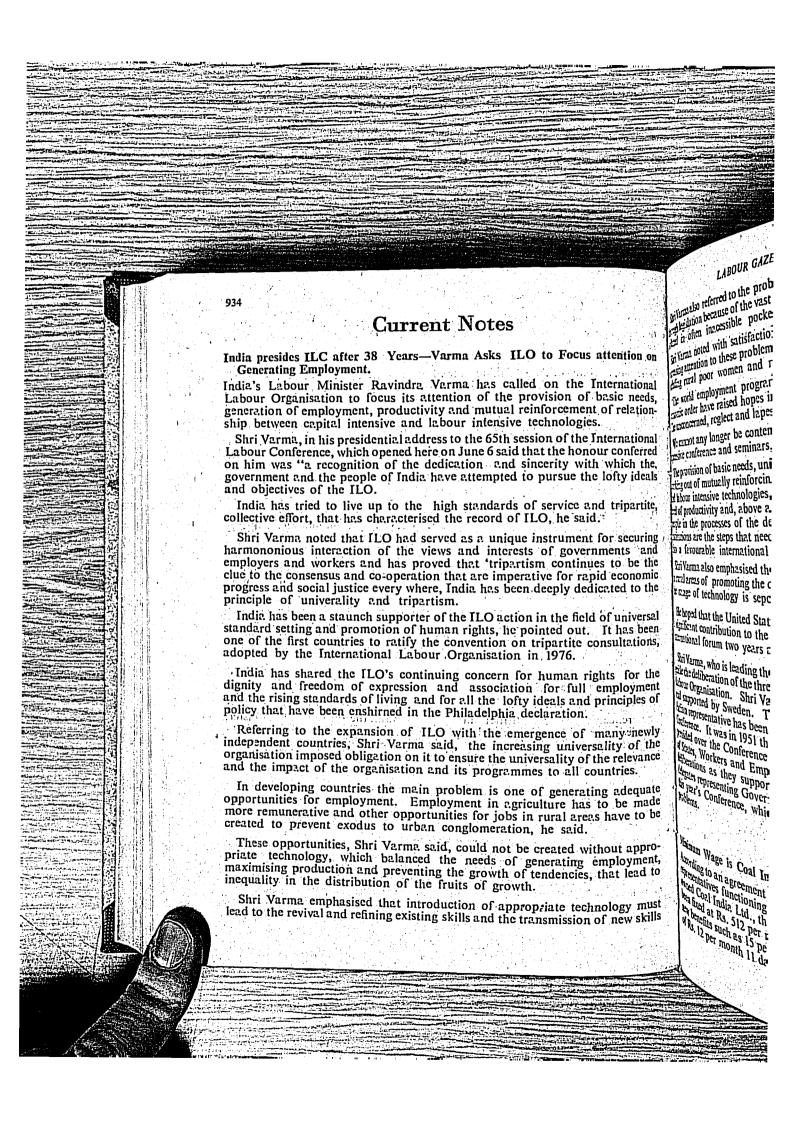


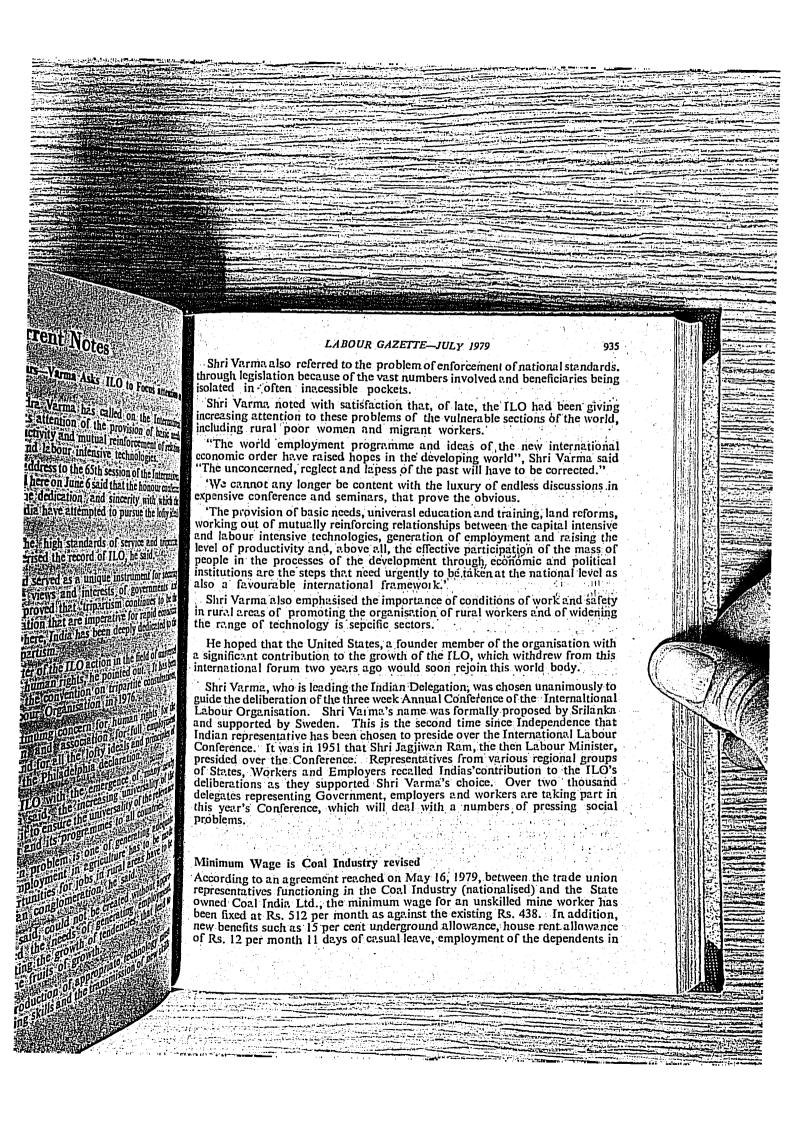


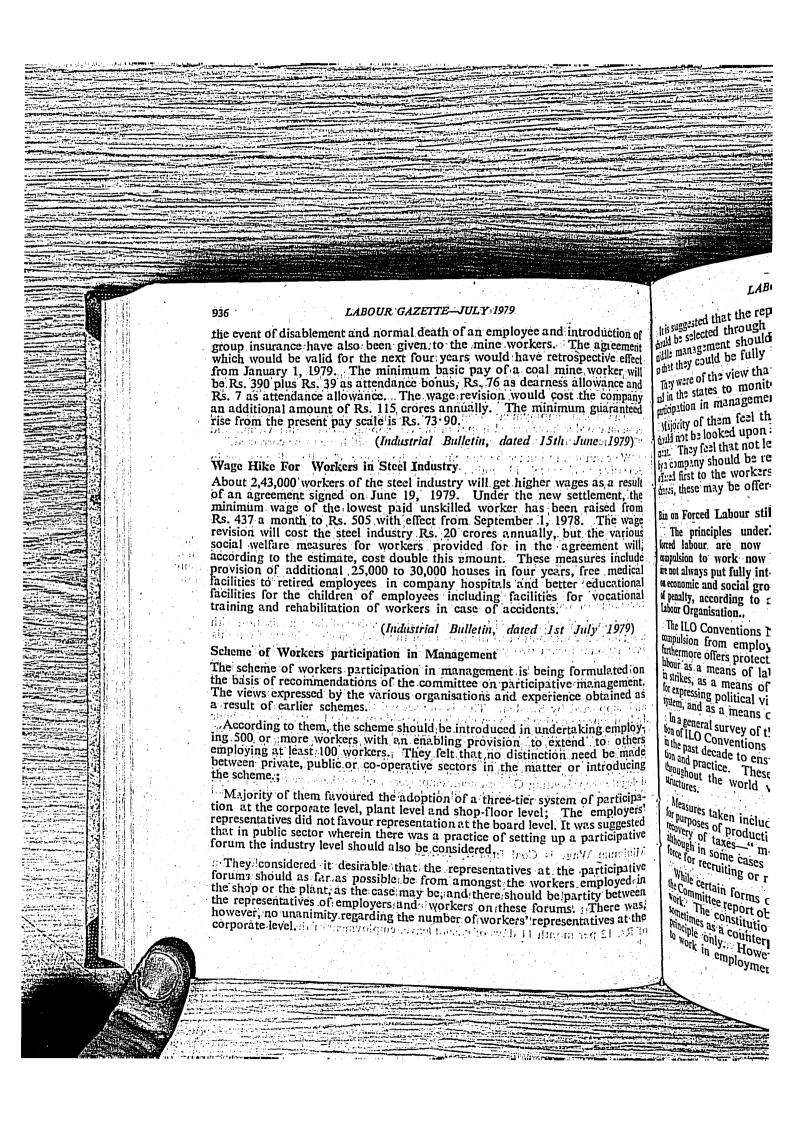
The "Labour Gazette" is a journal for the use of all interested in obtaining prompt and accurate information on matters specially affecting labour.


accurate agormation on matters specially affecting tabour.		
VOL LVIII] JULY 1979		No. 11
CONTENTS		:
		PAGE
THE MONTH IN BRIEF—		933
CURRENT NOTES—		934
India Presides ILC after 38 years—Varma asks ILO to focus attention Generating Employment	on	934
Minimum Wages in Coal Industry revised		935
Wage hike for workers in Steel Industry		936
Scheme of Workers Participation in Management		936
Ban on forced Labour still not fully observed		937
Lay-offs due to Power Curbs		938
Farm Labour Household Debt Increases	••	938
ARTICLES		
ILO Survey on Household Income and Expenditure	200	940
	•	, ,
LABOUR LEGISLATION—	070	1.5
The Sugar Undertakings (Taking over of Management) Amendment Act, 1 (Act No. 18 of 1979)	•••	942
GIST OF IMPORTANT NOTIFICATIONS UNDER LABOUR LAW. CONSUMER PRICE INDEX NUMBERS FOR WORKING CLASS MAHARASHTRA STATE—	S— IN	944
Bombay		948
Solapur	••	954
Nagpur		960
Pune		966
Jalgaon		975
Nanded	• •	984
Aurangabad	•	993
STATEMENT SHOWING THE CONSUMER PRICE INDEX NUMBERS F	OR OF	1001
	OR	
LABOUR INTELLIGENCE—	- :	
Industrial Relations in Maharashtra		1003
Industrial Disputes in Maharashtra		1005
Benefits Under the Employees' State Insurance Scheme		1007
Ra 4824—1a	- 1	







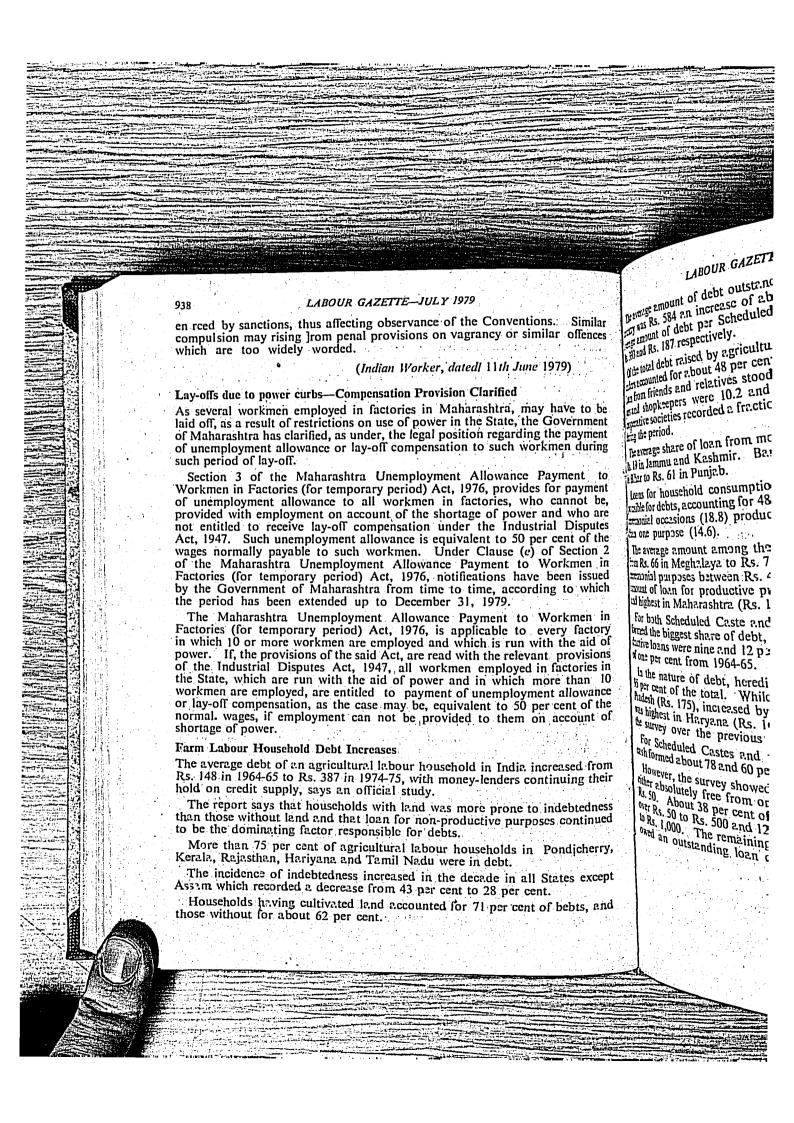


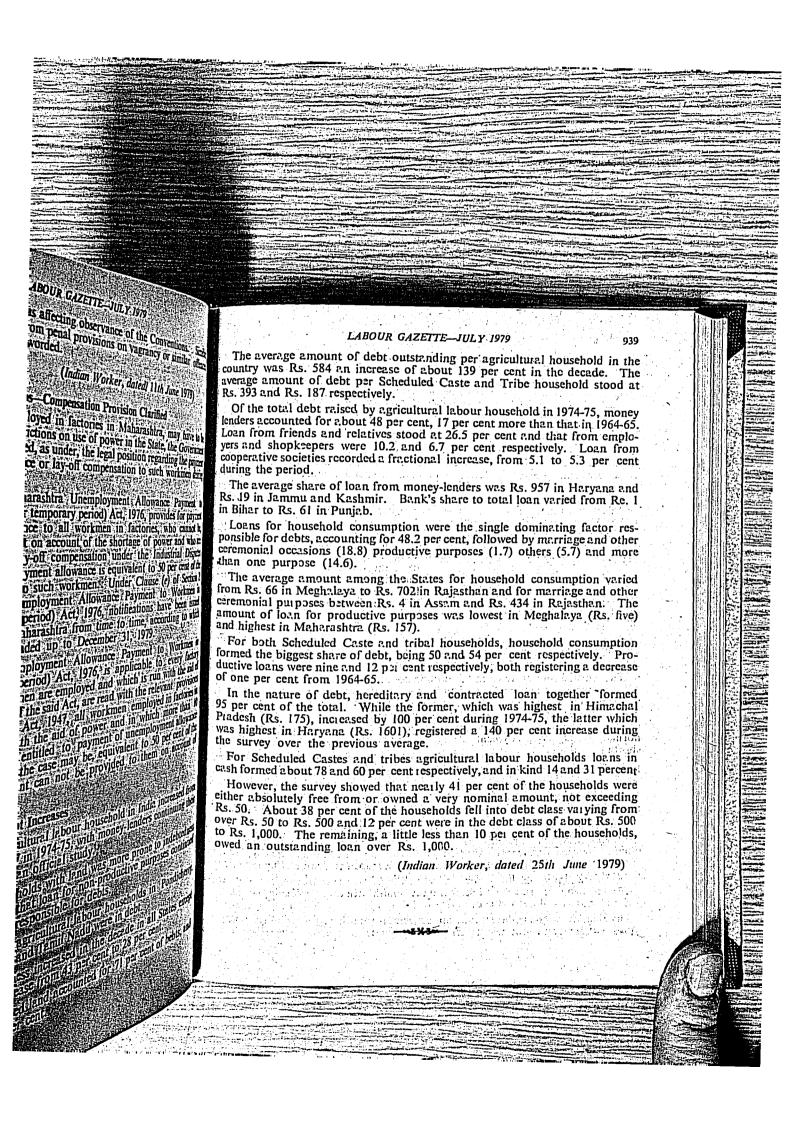


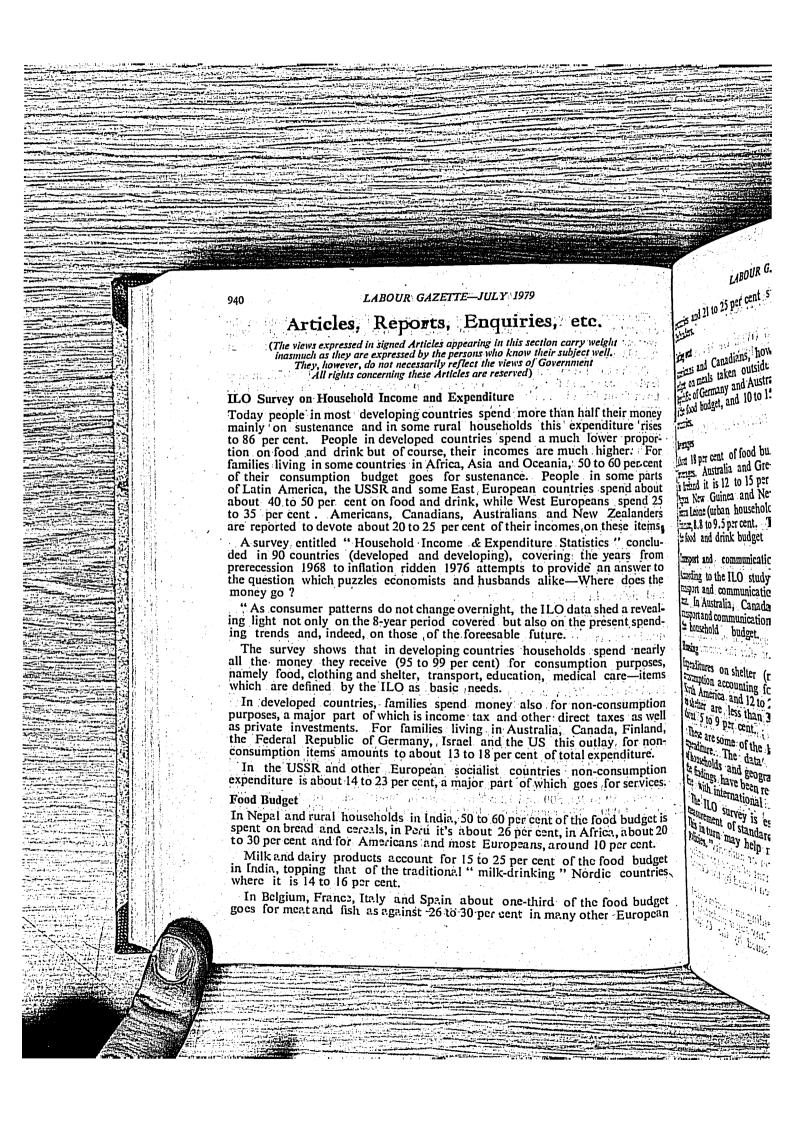
a of a three-tier system of participation I shop floor level; The employed in at the board level it was suggested. Tractice of setting up a participative 15idered in 1700 PER Maintailite representatives at the participality amongstithe Workers employed in a mongstithe workers entire heaven workers imployed the parties of the property of the parties of the numere; snould be partly believed the land the said be kers on these forms and the said be strong to the said be said to the said to t TOMESTIME CONTROL OF THE PROPERTY OF THE PROPE

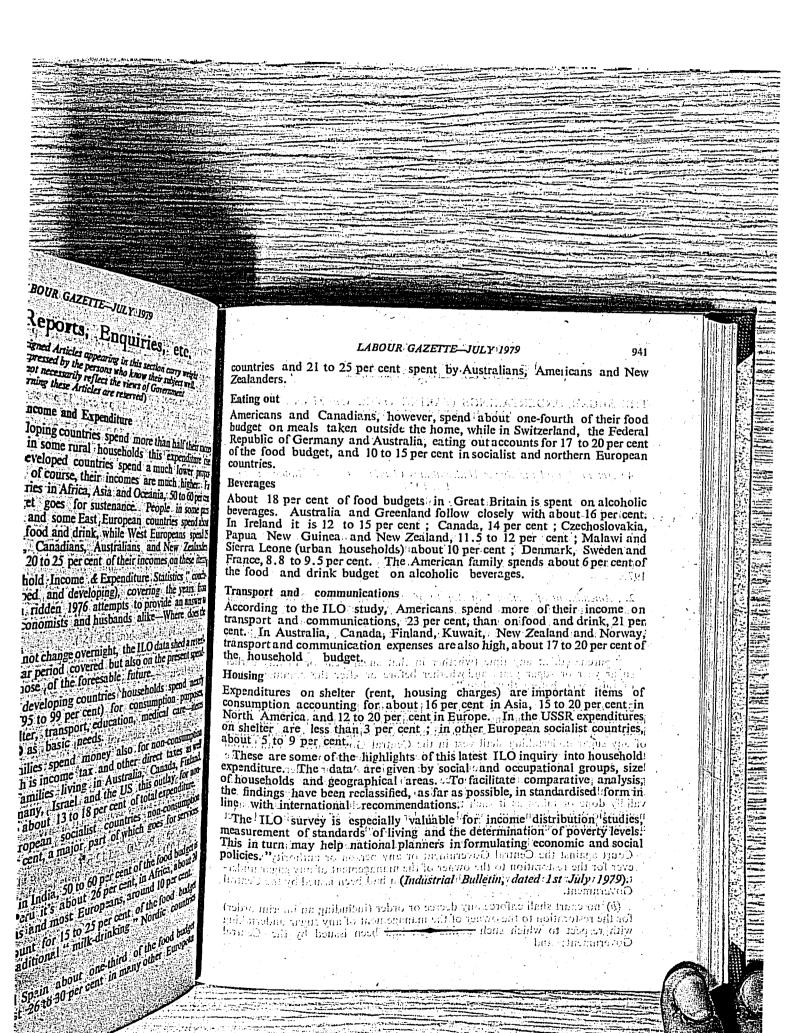
Measures taken include the repeal of laws authorising imposition of labour for purposes of production or service such as public works, cultivation and the recovery of taxes—" more or less archaic," forms of compulsory labour—although in some cases unlawful practices such as debt bondage or the use of force for recruiting or retaining workers remain difficult to eradicate.

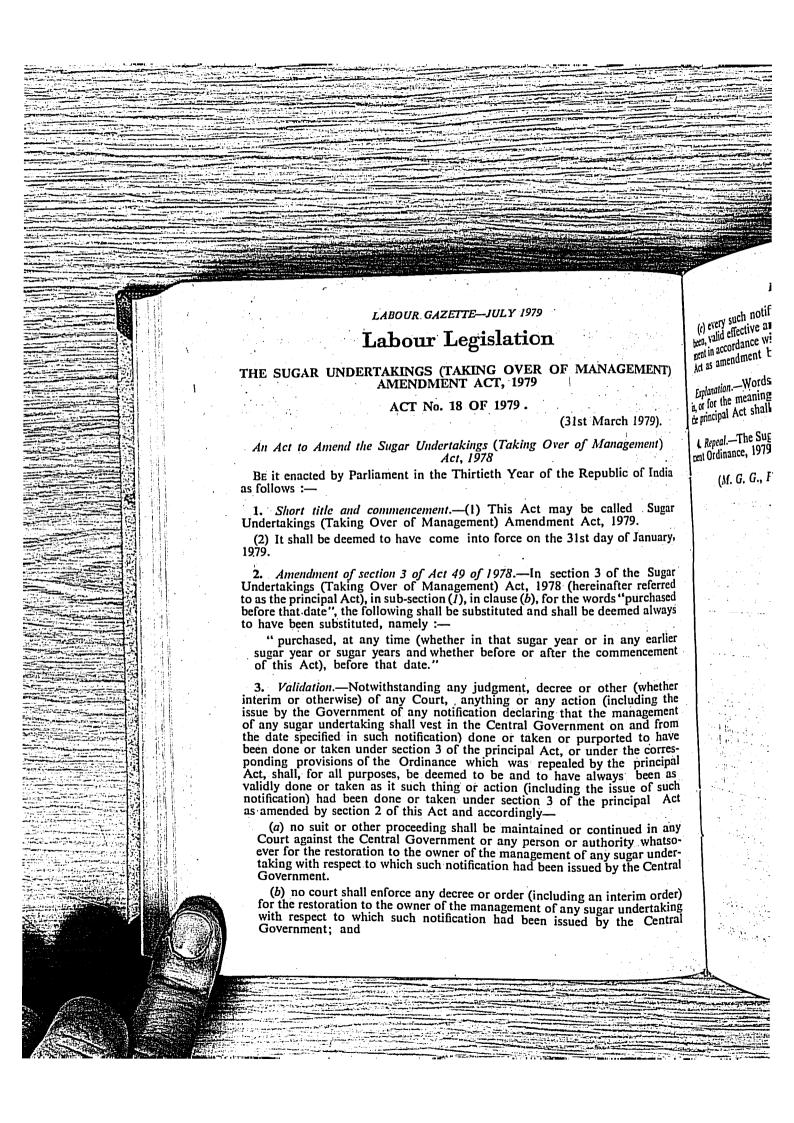
While certain forms of compulsion to work are now generally disapproved. the Committee report observes that new legal provisions may lead to compulsory The constitution of a number of countries regard work as a duty. sometimes as a counterpart of a right to work. Often this amounts to a moral principle only. However, in some countries there is a general obligation to work in employment approved by the authorities, and this obligation is

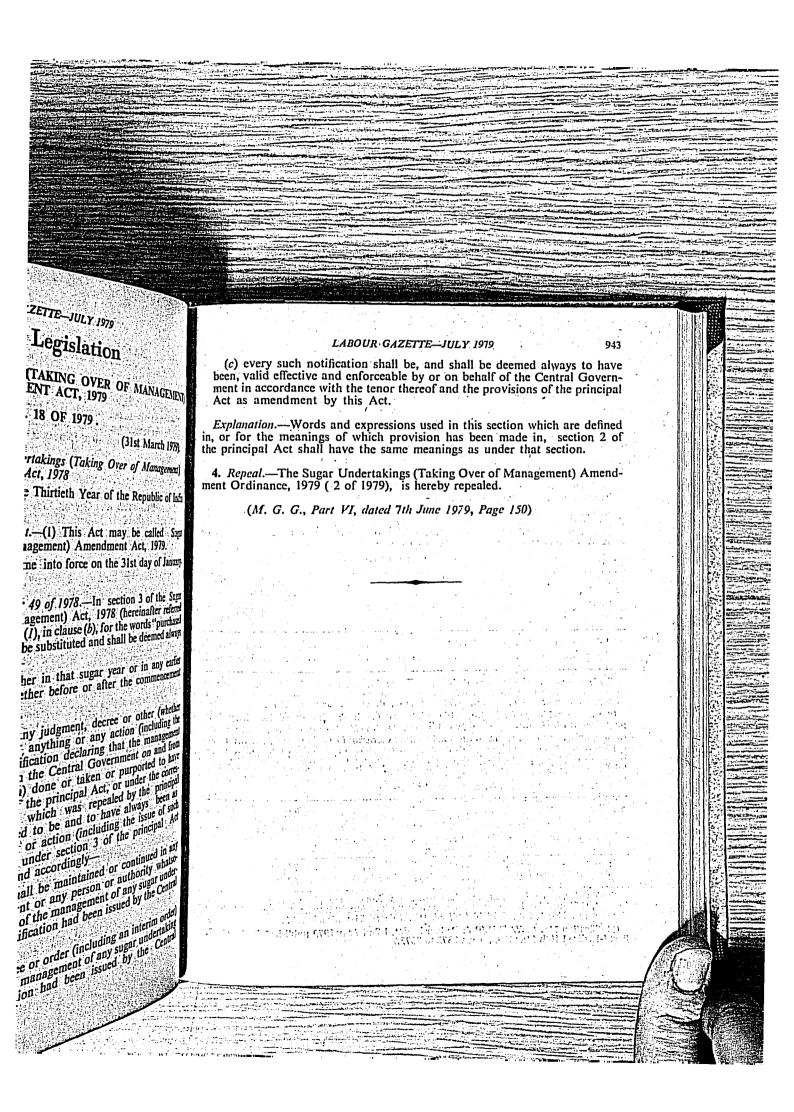


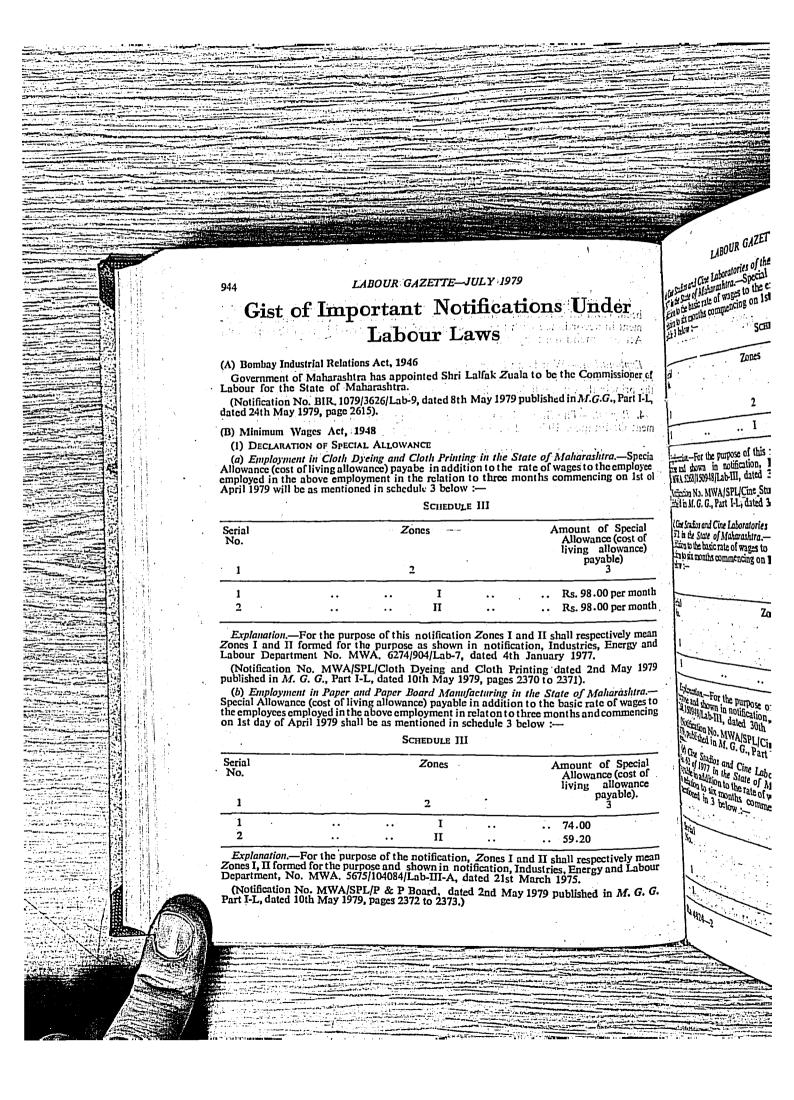


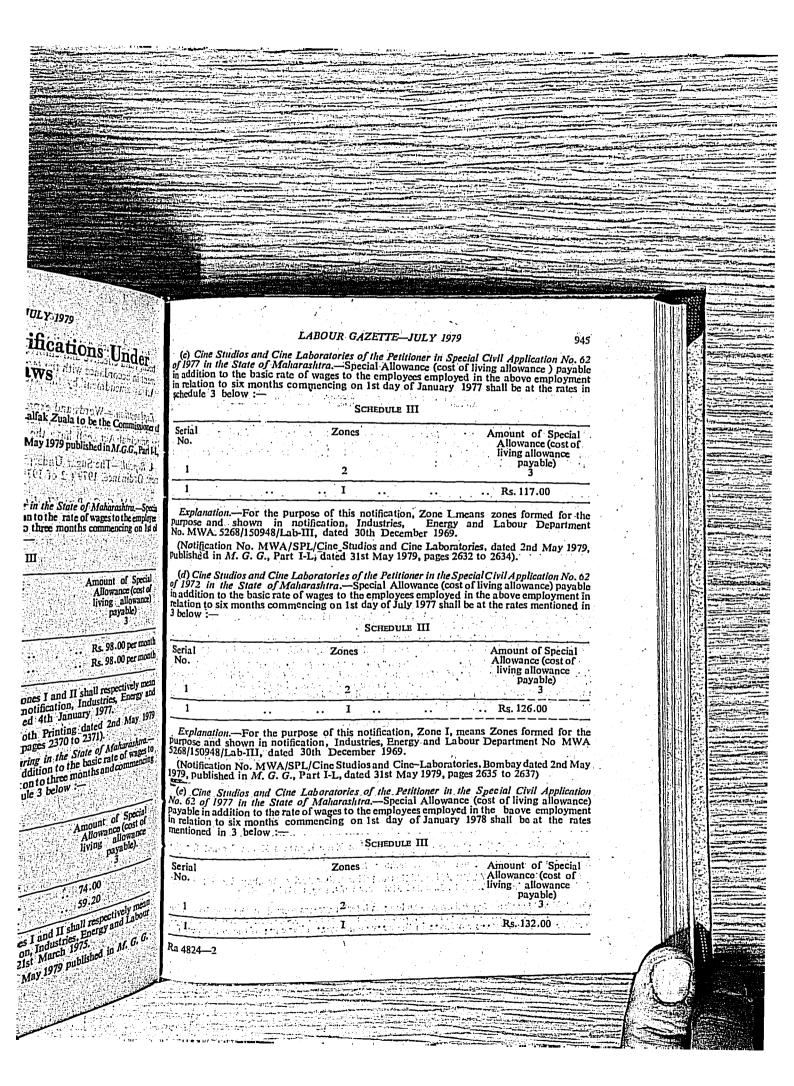


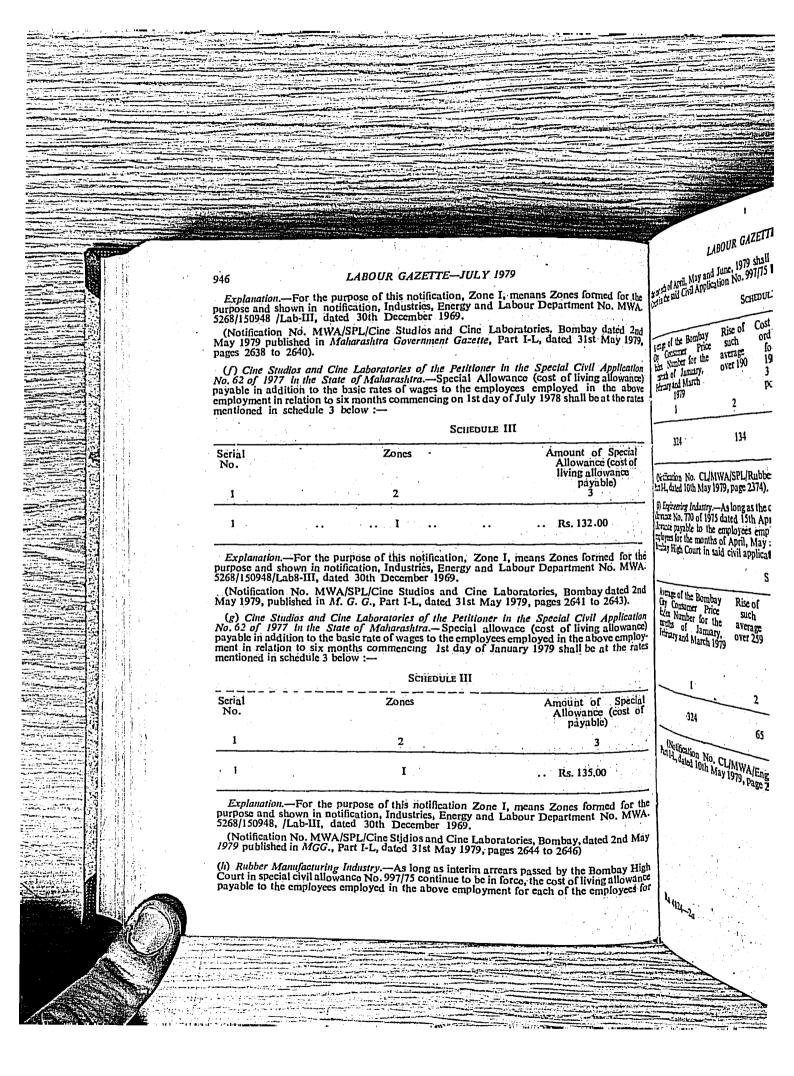


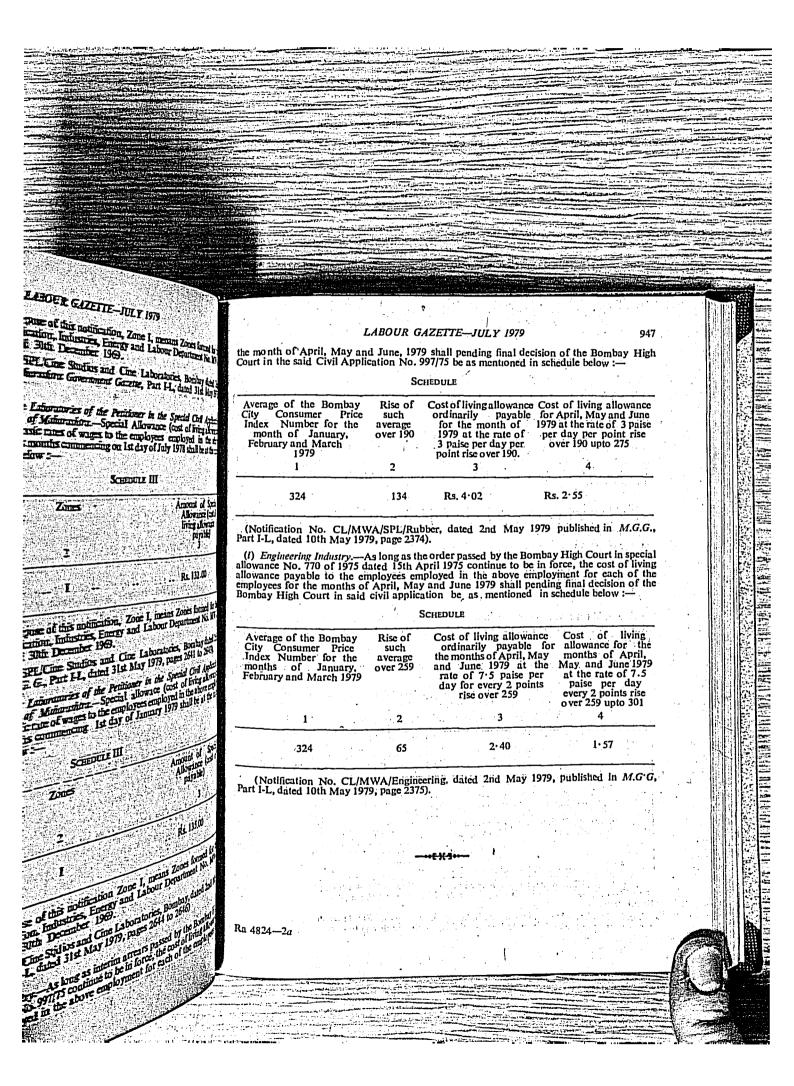


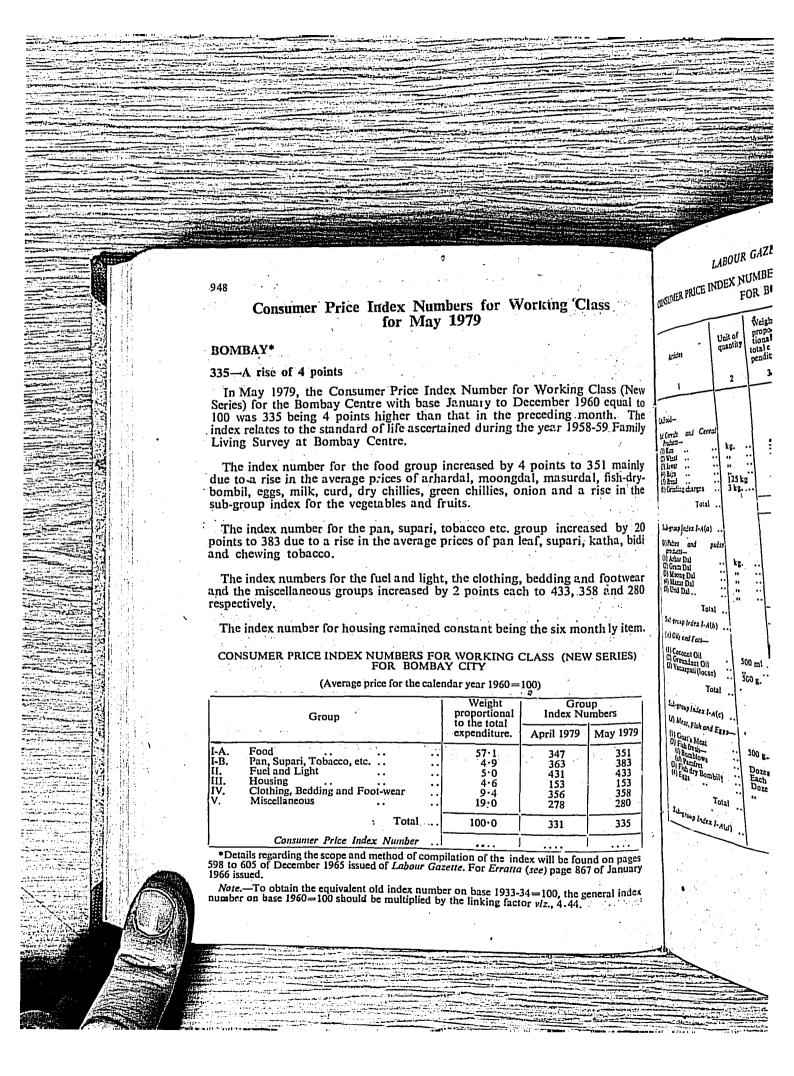












up increased by 4 points to 351 mainly erhardal, moongdal, masurdal, fish-drygreen chillies, onion and a rise in the 1 fruits.

i, tobacco etc. group increased by 20 ge prices of pan leaf, supari, katha, bid

tht, the clothing, bedding and footwer by 2 points each to 433, 358 and 280.

d constant being the six monthly item.

OR WORKING CLASS (NEW SERIES) IAY CITY

1960=100)

Group Index Numbers				
April 1979	May 1979			
347	351 383			
431	433 153			
356	358 280			
	335			
331				
	April 1979  347 363 431 153			

vilation of the index will be found on pages sette. For Erratta (see) page 867 of January

er on base 1933-34 = 100, the general indet the linking factor viz., 4, 44.

### LABOUR GAZETTE-JULY 1979

CONSUMER PRICE INDEX NUMBERS FOR WORKING CLASS (NEW SERIES) FOR BOMBAY CENTRE

Articles	Unit of	Weight propor- tionalto	Pr	ice per unit quantity	1o	Index n	umber
1	2	total ex- penditure	Year ended December 1960 4	April 1979 5	May 1979	April 1979	May 1979 8
I.A.Food—			Rs. P.	Rs. P.	Rs. P.		,
(a) Cereals and Cereal Products— (1) Rico (2) Wheat (3) Jowar (4) Bajra (5) Bread (6) Grinding charges	kg 125 kg 3 kg	59·23 25·05 9·42 3·22 0·92 2·16	0·70 0·41 0·53 0·55 0·12 0·09	1.77 1.45 1.57 1.53 0.37 0.42	1.77 1.45 1.58 1.54 0.38 0.42	253 354 296 278 308 467	253 354 298 280 317 467
Sub-group Index I-A(a) (b) Puises and puise						288	288
products— (1) Arbar Dal (2) Gram Dal (3) Moong Dal (4) Masur Dal (5) Urid Dal	kg	63·78 12·99 12·21 .7·87 3·15	0·78 0·60 0·90 0·78 0·88	4·69 3·00 5·32 3·53 4·92	4·72 2·98 5·41 3·58 4·97	601 500 591 453 559	605 497 604 459 565
Total		100-00					
Sub-group Index I-A(b)					i	574	578
(c) Olls and Fats-	{ .		1				
(1) Cocogut Oil (2) Groundnut Oil (3) Vanaspati (loose)	500 mt . 500 g.	9·55 71·05 19·40	1·36 1·00 1·75	6·69 3·63 6·03	6·64 3·63 6·04	492 363 345	488 363 345
Total		100.00					
Sub-group Index I-A(e)						372	372
(d) Meat, Fish and Egys-							
(1) Goat's Ment	500 g.	52 - 54	1.48	7.09	7.03	479	475
(2) Fish fresh— (1) Bumblows (11) Pamfres (3) Fish dry Bombil† (4) Eggs	Each Dozen	38·41 3·97 5·08	0·44 1·23 0·25 1·93	} N.A. 1.24 4.93	N.A. 1·26 5·33	496 215	504 276
Total	" "	100.00				4	
Sub-group Index I-A(d)						475	477

950

### LABOUR GAZETTE-JULY 1979

## CONSUMER PRICE INDEX NUMBER FOR WORKING CLASS (NEW SERIES) FOR BOMBAY CENTRE—contd.

Articles    Quantity   Discriment   1   2   2   2   1979		Unit of	Weight	Pri	ce per unit o	ır	Index n	umber
e) Milk and Milk Produce—  (I) Milk— (I) Pare (II) Alarey (II) Sit		quantity	tional to total ex- penditure.	December 1960	1979	1979	1979	May 1979
(1) Milk— (1) Pure (1) Pure (1) Pure (1) Pure (1) Pure (1) Pure (1) Pare (2) Card (3) Ghee  Total  Total  Total  100.00    11.82		-	\				7	. 8
(f) Aarey (1) Grand (2) Curd (3) Gheo (1) Kg. (1) 11 1-03 (2-17) (3-17) (3-18)	e) Milk and Milk Pr duce—	0-		Rs. P.	Rs. P.	Rs. P.		
Sub-group Index I-A(e)   Sub-group Index I-A(e)	(II) Agrey (2) Curd (3) Ghee	kg.	1:31 11:82	1.03	3.11	3.82	368	371
(1) Salt kg. 5.40 0.13 0.53 0.52 408 400 (2) Turmeric 500 g. 5.40 0.72 5.08 4.92 706 683 (3) Chillies (tgreen) 6.83 0.41 1.36 1.46 332 335 (6) Garlic 19.42 0.15 0.44 0.45 293 300 (7) Coconut Each 12.95 0.33 1.57 1.56 476 473 (3) Chillies (Spreen) 19.42 0.15 0.44 0.45 293 300 (7) Coconut Each 12.95 0.33 1.57 1.56 476 473 (3) Chief Spites (8) Pepper 500 g. 16.91 3.69 12.27 1.56 476 473 (3) Zeera 100 g. 16.91 3.69 12.27 (3) Zeera 100 g. 16.91 3.69 12.27 (3) Zeera 100 g. 1.80 9.85 9.71 2.05 392 395 (3) Zeera 100 g 1.80 9.85 9.71 2.05 392 395 (3) Zeera 100 g 1.80 9.85 9.71 2.05 392 395 (4) Cauliflower 1.28 9.91 0.31 2.04 392 395 (3) Caudiflower 1.28 9.91 0.26 9.99 9.71 2.05 392 395 (3) Caudiflower 1.28 9.91 0.36 9.85 9.71 2.05 392 395 (3) Caudiflower 1.80 9.85 9.71 2.05 392 395 (3) Caudiflower 1.80 9.14 0.26 9.29 9.71 3.20 392 395 (3) Caudiflower 1.80 9.14 0.26 9.29 9.71 392 395 (3) Caudiflower 1.80 9.14 0.26 9.29 9.71 392 395 (3) Caudiflower 1.80 9.14 0.26 9.29 9.71 392 395 (3) Caudiflower 1.80 9.14 0.26 9.29 9.71 392 395 (3) Caudiflower 1.80 9.14 0.26 9.29 9.71 392 395 (3) Caudiflower 1.80 9.14 0.26 9.29 9.71 392 395 (3) Caudiflower 1.80 9.14 0.26 9.29 9.71 392 395 (3) Caudifflower 1.80 9.14 0.26 9.29 9.71 392 395 (3) Caudifflower 1.80 9.14 0.26 9.29 9.71 392 395 (3) Caudifflower 1.80 9.14 0.26 9.29 9.71 392 395 395 395 395 395 395 395 395 395 395	I GIZI	``	100.00				279	280
(1) Salt kg. 5.40 0.13 0.53 0.52 408 400 (2) Turmeric 500 g. 5.40 0.72 5.08 4.92 706 683 (4) Chillies (green) 28.42 1.35 4.14 4.24 307 314 (5) Onion 6.83 0.41 1.36 1.46 332 356 (6) Garlic 19.42 0.15 0.44 0.45 293 300 (7) Coconut Each 12.95 0.60 2.17 2.17 3.62 362 (300 g.) (300 g.) 12.95 0.33 1.57 1.56 4.76 4.73 (300 g.) (300 g.) 16.91 3.69 12.27 (300 g.) 1.50 2.043 2.043 2.043 2.05 (300 g.) 16.91 3.69 12.27 (300 g.) 1.50 2.043 2.043 2.05 3.00 (300 g.) 1.50 2.043 2.043 2.05 3.00 3.00 3.00 3.00 3.00 3.00 3.00 3	Sub-group Index I-A(e)-	,		,	i			
(2) Turmeric	(f) Condiments as	14						
Color	(2) Turmeric (3) Chillies (dry) (4) Chillies (green) (5) Onion (6) Garlie	500 g.	5·40 28·42 6·83 19·42 4·67	0·72 1·35 0·41 0·15 0·60	5.08 4.14 1.36 0.44 2.17	4.92 4.24 1.46 0.45 2.17	706 307 332 293 362	683 314 356 300 362
Sub-group Index I-A (J)	(8) Pepper (9) Zeera (10) Lavang	g 005	_:::	1.80	12.27	12:26		
(1) Potatocs	TOIRI	'	100.00		1		392	395
(1) Potatoes 1/2 kg. 19·74 0·25 0·61 244 (2) Muli Judi 1·95 0·06 0·29 48 (3) Brinjals 1/2 kg. 9·14 0·26 0·89 34 (5) Cabbage " · · · · · · 0·35 NA. 46 (6) Bhendi " 6·74 0·26 1·28 29 (7) Tomatoes ripe " 4·82 0·42 1·28 29 (8) Tomatoes raw " 10·83 0·38 1·20 29 (9) Cacumber " 0·65 0·25 0·72 30 (9) Cacumber " 0·65 0·20 0·96 31 (11) Karela 1 0·20 0·96 31 (12) Ralak Judi 1·30 0·42 1·33 31 (13) Afethi 1·30 0·42 1·33 31 (14) Tondali 1/2 kg. 3·04 0·06 0·29 48 (15) Alu leaves Judi 4·77 0·06 0·29 49 (16) Banana Doz 14·10 0·48 0·24 40 (17) Orange 1 0·22 1·34 48 (18) Lemon Doz 14·10 0·48 0·24 40 (18) Lemon Doz 14·10 0·48 0·218 48 (19) Mango Ratnagiri Dozen 5·21 3·46 1·85 (19) Mango Amba 1 0·00 1·82 (19) 48  Index Number for Sub-Group 1-A(g).	Sub-group Index I-A (1)-	1 .	ł					
(2) Muli   Judi   1974   0.25   0.661   244   (3) Brinjals   Judi   1.95   0.066   0.299   48   (4) Cauliflower*   1/2 kg   9.14   0.26   0.89   34   (5) Cabbage   6.74   0.25   N.A.   (4) Cauliflower*   6.74   0.26   1.28   49   (7) Tomatoes ripe   8.   4.82   0.42   1.25   29   (8) Tomatoes ripe   8.   0.83   0.38   1.20   30   (9) Cacumber   0.65   0.20   0.72   (10) Pumpkin red   0.65   0.20   0.96   33   (12) Karela   1.69   0.42   1.33   (12) Karela   1.69   0.42   1.33   31   (12) Karela   1.30   0.06   0.29   48   (14) Tondali   1.70   0.06   0.29   48   (14) Tondali   1.72 kg   8.19   0.26   0.34   56   (15) Alu leaves   Judi   4.77   0.06   0.24   4.00   (16) Banana   Doz   14.10   0.48   2.18   45   (17) Ozange   1.95   0.48   4.11   85   (19) Mango Ralnagiri   0.02   1.95   0.48   4.11   85   (20) Mango Amba   0.000   0.38   0.000   3.8   (10) Mango Amba   0.000	z) Vegetables and Fruits-	.	,	1	1			١.
	(2) Muli (3) Brinjals (4) Cauliflower* (5) Cabbage (6) Bhendi (7) Tomatoes ripe (8) Tomatoes raw (9) Cacumber (10) Pumpkin red (11) Karela (12) Palak (13) Methi (14) Tondali (15) Ale leaves (16) Banana (17) Orange (18) Lemon (19) Mango Ratnagiri (20) Mango Amba	Judi 1/2 kg	1.95 9.14 4.82 10.83 0.65 2.41 1.69 1.30 3.04 8.19 4.77 14.10 3.47 1.95 5.21	0.06 0.26 0.25 0.26 0.42 0.28 0.20 0.20 0.42 0.06 0.06 0.26 0.48 2.10		0.29 0.89 0.84. 1.25 1.20 0.726. 0.62 1.33 0.24 1.33 0.24 2.18 8.00 4.15 19.45		483 342 492 298 302 331 310 317 483 567 408 409 454 381 856
	Group J-A(g).	-		_ }	}		342	379

• Since noQuotations of the items Cauliflower has been reported by any of the Price Collectors during the month under review, its weights viz 4.34 have been imputed proportionately to use of the other vegetables is the proportional proportional proportional proportional proportional proportional proportional proportions of the other vegetables is the Weight imputed to fish dry bombil.

LABC

Unit of quantity

CONSUMER PRICE INDEX

2 (i) Other Food-500 g.
50 g.
Plate C
piece
Kg.
Cup
Bottle
340 m (1) Sugar (Crystal) . . . (1) Tea Leaf (3) Snacks (Bhajiya) . . . (4) Snacks (Jalebi) (5) Tea Readymade (6) Cold Drink

Sub-group Index 1-A(h) M, Food Group-

Total

Articles

(c) Cereals and cereals Products.
(d) Pulses and Products.
(d) Oils and Fats
(d) Meat, Fish and Eggs
(d) Milk and Milk Products.
(f) Condiments and Spices.
(d) Veptiables and Fruits
(d) Other Food

lates Number for Food Group LA

Total

IR Pan, Supari, Tobacco, Han Dupum,
str.
(1) Pan (leaf)
(2) Pan (finished)
(3) Separi
(4) Katha
(5) Startite
(6) Cigarette
(7) Chewing Tobacco

Total Sub-Group I-B-Index

II. Fuel and Lighting-

(I) Firewood
(I) Karosene Oil
(I) Electricity charges
(I) Charcoal
(I) Malch box Total

Fuel and Light Group-II

TTE\_JULY 1979

OR WORKING CLASS (NEW SERIES)

	quantity	of ,	Index man		
er ended cember 1960 4	April 1979	May 1979	April 1979	May 1979	
₹4. P.	- <del></del>	6	1170		
	Rs. P.	Rs. p.	180	113	
			经有关		
1.15		30 Er			
1.15	3·72 2·19	3·74 2·19	268	29	
1·57 7·50	5.77° 26.07	3.82 26.07	368	n!	
ં ૼ૾ૺ	20 07	20 0/	348	<b>H</b>	
			279	230	
- 3 - 3 - 3					
	0.53	0.52	408	100	
0.13	5.08	4.92	706 307	61 11	
1·35 0·41	4.14	1:46 0:45	307 332 293	15	
0.15	1·36 0·44	2.17	362	100	
0.60	2.17	2·17 1·56	476	417	
				.51	
3.69	12.27]	12·26 9·71 2·05	513	511	
1·80 0·31	12·27 9.85 2·04	2.05		191	
0.31			392		
		44.0			
	2.74				
				711	
		0.61		###	
0.25	••••	0.29		iji	
0.06		N.A.		25	
0.35	•	1.28		303	
		1:20}		931 318	
0.38		n-96		S 31]	
0.42 0.38 0.25 0.20 0.20		0.62		48) 56]	
0:20		0.29		100	
וישטיח		0.33 0.29 0.34 1.06		1	
0.26	-::	2.18			
A-(1)2		3.11		139	
0.48 2.10 0.48		19:45			
7.48 3.46		777			
1.82			312	11	
2016/01/20	0.3556 Pol	3.5 S. 1.2 S. 1.5 S.	344		

LABOUR GAZETTE-JULY 1979

951

## CONSUMER PRICE INDEX NUMBER FOR WORKING CLASS (NEW SERIES) FOR BOMBAY CENTRE—contd.

			- DOME	CENTR	COMIL	• • •	· · · · · · · · · · · · · · · · · · ·	
	Articles	Unit of quantity	Weight propor- tional to	Price pe	r unit of qui	intity	Index nu	mber
	Ainais	quantity	total ex-	Year ended Dec. 1960	April 1979	May 1979	April 1979	May 1979
ĺ	1	2 .	3	4	. 5	6	7	8
	(h) Other Food-			Rs. P.	Rs. P.	Rs. P.		
	(1) Sugar (Crystal) (2) Tea Leaf (3) Snacks (Bhajiya)	500 g	29·57 12·52 15·01	0·60 0·39 0·11	1·34 1·08 0·49	1·34 1·09 0·50	223 277 445	223 279 455
	(4) Snacks (Jalebi) (5) Tea Readymade (6) Cold Drink	pieces. Kg. Cup Bottle of 340 ml.	7·11 34·55 1·24	1.90 0.07 0.12	8·73 0·26 1·24	8·71 0·26 1·25	459 371 1,033	458 371 1,042
١	Total		100.00					- 1
Ì	Sub-group Index 1-A(h)		·	-	:		341	343
I	I-A, Food Group—							
1	(a) Cereals and cereals Products.	. ••••	35-29		••••		288	288
	(b) Pulses and Products. (c) Oils and Fats (d) Meat, Fish and Eggs (e) Milk and Milk Pro-	••••	4·79 5·78 10·62 9·53	••••	••••	••••	574 372 475 279	578 372 477 280
l	ducts. (f) Condiments and	••••	6.76		••••	••••	392	395
Ì	Spices. (g) Vegetables and Fruits (h) Other Food	••••	8·24 18·99		••••	• • • • • • • • • • • • • • • • • • • •	342 341	379 343
١	Total		100.00					
١				1			347	351
İ	Index Number for Food Group I-A							i –
١	I-B. Pan, Supari, Tobacco,							
	etc. (1) Pan (leaf) (2) Pan (finished) (3) Supari (4) Katha (5) Bidi (6) Cigarette (7) Chewing Tobacco	100 leaves Each 500 g. Kaita of 25 Pkt. of 10 Kg.	18.55 9.89 19.44 3.53 28.80 6.54 13.25	0·52 0·04 3·42 4·76 0·16 0·14 4·16	2·10 0·21 7·65 37·08 0·54 0·90 8·15	2.62 0.21 7.74 37.50 0.55 0.50 7.89	404 525 224 779 338 643 196	504 525 226 788 344 643 190
l	Total		100.00				1 . 4	
	Sub-Group I-B-Index						363	383
	II. Fuel and Lighting-	2.1					212	
	(1) Firewood (2) Kerosene Oil (3) Electricity charges (4) Charcoal (5) Match box	40 kg. Litre Unit 40 kg. Each (50 sticks).	11·51 42·64 9·81 28·30 7·74	3·39 0·28 0·22 7·36 0·05	17·39 1·29 0·34 33·71 0·20	17·71 1·29 0·34 33·83 0·20	513 461 155 458 400	522 461 155 460 400
	Total		100-00				431	433
١	Fuel and Light Group-II		1 • .			1 2	431	733

orted by any of the Price Collectors during the orted by any of the Price of the other when a proportionalely to use of wallable during the proportional and tondall available during red, karela and tondall available.

LABOUR GAZETTE—JULY 1979

CONSUMER PRICE INDEX NUMBER FOR WORKING CLASS (NEW SERIES; FOR BOMBAY CENTRE—contd.

952

	Unit of	Weight propor-	Price pe	r unit of qu	ntity	Index N	umber
Articles	quantity	tional to total ex- penditure	Year ended December 1960	April 1979	May 1979	April 1979	May 1979
1.	2	3	4	5	6	7 .	. 8
III. Housing—			Rs. P.	Rs. P.	Rs. P.	j -	
(1) Residential House		100 - 00	1			153	153
Total		100.00	]				
Group III. Index					٠.	. 153	153
IV. Clothing, Bedding and Footwear:—			! !				
(1) Dhoti Bleached (2) Dhoti Unbleached (3) Saree Ichalkaranji (4) Saree Malegaon	Pair Bach	10·72 28·14	9·97 8·89 11·74 10·72	41·78 } 32·52 } 31·66 }	42·28 } 32·70 } 31·81 }	419 286	424 288
(5) Shirting Shorrock (6) Shirting Mafatlal (7) Long Cloth (8) Trouser Cloth	Metre	24·87 5·95 2·76	1.68 1.65 1.60 1.80	6·23 6·03 6·74	6·23 } 6·02 } 6·74 6·67	370 421 372	368 421 371
(9) Mulmul (10) Markin (1 ) Bush Shirt (12) Full Pant (13) Vest (14) Shoes Gents	Each Pair	8·54 3·94 3·77 2·18 3·10	2·23 1·09 4·20 5·45 1·18 16·75	8.98 5.4 14.95 19.65 4.79 58.15	9·37 5·33 15·16 19·75 4·82 58·75	442 356 361 406 347	455 361 362 408 351
(15) Chappal Ladies	" "	100.00	6.57	19.62	20.48	299	312
Index Number for Group IV		100.00	j		: 1,	356	358
V. Miscellaneous—	-		1				
(a) Medical Care-							•
(1) Doctor's Fee (2) Medicine (3) E. S. I. Premium	Per Visit 4 Doses	19·78 32·46 47·76	2·58 0·76 0·69	5·04 1·70 0·70	5·04 1·70 0·70	195 224 101	195 224 101
Total		100.00					
Sub-group Index-V (a)	. [			:	•	160	160
(b) Education Recreation and amusement—							•
(1) School Fee (2) School Book (3) Stationery—	Per Student Each	22·5·} 7·64	6·75 2·47	8.00 2.50	8·00 2·50	119 101	119 101
(I) Exercise Book (II) Pencil	::	4 · 73	0·12 0·12	0.2[}	0·2 <sub>1</sub> }	221	221
(4) Newspaper (5) Cinema	Per Copy	7·64 57·45	0·07 6·48	0.35	0.35	500 398	500 398
Total		100.00		1-91	1.91	370	,,,,
Sub Grown Index V			1			47	
Sub-Group Index V(b)	•			. •	ľ	312	3/2

LABC ONSUMER PRICE INDEX FOI

	Unit of quantity
Article	
	2
n Treupon and Com-	
(i) Railway fare for	l Passens
(I) Bos fare	Per Ad Per Ca
(3) Postage	1.0,00
Total	.\
	<b>}</b> .
Sidegroup Index V(c) .	1
U) Personal Care an	al
Effect—	1
(I) Hair Oil	Bottle
(I) Barber Charges	(114 Per h
(I) Barber Charges (I), Toilet Soap (I) Tooth Powder	·· Care
(4) footh Powder .	·   Small
(5) Blade (6) Umbrella	··· Pkt. 6
Total	
Sideroup Index V(d)	
(r) Others-	
	į.
(l) Durrie (l) Trank	·· Eacl
1 M Utensils co	
(4) Backet (Brass)	500
(3) Laundry charge (6) Washing Soap (7) Talloring cha of Shirt. (8) Talloring	Eac Per
(1) Tailoring Soap	·· Bar
(a) Shirt	rges End
(8) Tailoring cha	rges
	1
Total	}
Sab group V(e)	- 1
V Ac.	.
Mittellaneous Gre	
(a) Medical Care	
(b) Education, R.	
tion and Amuse	Then.
Land Horn and	Court

ZEITE-JÜLY 1979 FOR WORKING CLASS (NEW SERIES LABOUR GAZETTE—JULY 1979 953 CONSUMER PRICE INDEX NUMBER FOR WORKING CLASS (NEW SERIES) FOR BOMBAY CENTRE—contd. Price per unit of quantity Inter Name ear ended April 1979 Weicht Price per unit of quantity Index Number December 1960 May 1979 Unit of propor-tional to April 1977 Article lin in quantity total ex-penditure Year ended April 1979 May 1979 April 1979 May 1979 1960 5 1 ٠ 6 3. 5 7 8 Rs. P. Re. P. Rt. P. Rs. P. Rs. P. Rs. P. (c) Transport and Communications— 153 (1) Railway fare for 80 Km. (2) Bus fare (3) Postage Per Passenger Per Adult Per Card 51 - 13 1.61 3.45 3.45 214 214 38·60 10·27 0·40 0·15 133 19 Total 100.00 243 243 9·97 8·89 11·74 41.78 42-28 419 a Sub-group Index V(c) 32·70 31·11 6·23 12·52 31·66 6·23 (d) Personal Care 10.72 1.68 1.65 1.60 1.80 2.23 71 Effect— (1) Hair Oil Bottle (114 ml.), Per head Cake Small Bottle No. 3. Pkt. of 5 Each 5.72 5.76 421 424 II II 26.92 1:36 (2) Barber Charges (3) Toilet Soap (4) Tooth Powder 2·90 1·34 1·16 309 305 232 309 305 234 44·23 14·91 7·21 0.94 0.44 0.50 2·90 1·34 1·17 Bot-田田姓氏在西田 8.98 42 15 16 46 17 29 5·.4 14·95 19·65 4·79 58·15 1-09 4-20 5-45 0·52 20·87 193 376 (5) Blade (6) Umbrella 193 376 0·27 5·55 4·82 58·75 20·48 Total 100.00 335. 336 Sub-group Index V(d) -11 156 (e) Others-18·27 22·80 19·25 11·95 0·49 3·97 5·12 (1) Durrie
(2) Trunk
(3) Utensils (Brass)
(4) Bucket
(5) Laundry charges
(6) Washing Soap
(7) Tailoring charges
of Shirt.
(8) Tailoring charges 371 392 678 404 327 310 379 411 692 412 333 310 2.66 2.66 7.99 2.16 25.29 35.28 23.96 18.67 23.91 19.65 12.20 0.50 3.97 5.19 4·93 5·82 2·84 2·96 0·15 1·28 1·19 Each 500 g Each Per Piece 195 224 101 Bar Each 398 402 5.04 1.70 0.70 of Shirt.
(8) Tailoring charges
of Blouse. 3.25 3.27 2.58 0.76 0.69 ر 89∙0. .. 13 100.00 160 370 375 Sub-group V(e) V Miscellaneous Group (a) Medical Care
(b) Education, Recreation and Amusement.
(c) Transport and Communication.
(d) Personal Care and Effect.
(e) Others 160 312 160 312 28·27 11·94 :: 101 243 243 14.81 .... ٠. 336 8.00 2.50 335 18.89 .. .... 211 375 370 26.09 •• 100 198 100.00

280

278

Miscellaneous Index V.

Group

LABOUR GAZETTE—JULY 1979

954

#### \*SOLAPUR

#### 349-A rise of 2 points

In May 1979, the Consumer Price Index Number for Working Class (New Series) for the Solapur Centre with base January to December 1960 equal to 100 was 349 being 2 points higher than that in the preceeding month. The index relates to the standard of life ascertained during the year 1958-59 Family Living Survey at Solapur city.

The index number for the food group increased by 2 points to 361 due to a rise in the average prices of arhardal, masurdal, groundnut oil, vanaspati, beef dry chillies and tamarind and rise in the Sub-Group index of vegetable and Fruits.

The index number for the pan, supari, to bacco etc. group increased by 2 points to 350 due to a rise in the average prices of pan leaf, supari and katha.

The index number for the fuel and light group increased by 13 points to 424 due to a rise in the average price of firewood only.

The index numbers for the clothing, bedding and footwear, the miscellaneous groups and the housing remained steady at 392, 278 and 200 respectively.

### CONSUMER PRICE INDEX NUMBERS (NEW SERIES) FOR WORKING CLASS FOR SOLAPUR CITY

#### (Average prices for the calendar year 1960=100)

Groups		Weight proportional	Group Inde	Group Index Numbers		
Groups		to the total expenditure	April 1979	May 1979		
IA. Food IB. Pan, Supari, Tobacco, etc. II. Fuel and Light III. Housing IV. Clothing, Bedding and Footwear V. Miscellaneous	  	63·0 3·4 7·1 5·2 9·0 12·3	359 348 411 200 392 278	361 350 424 200 392 278		
Consumer Price In	idex Number		347	349		

\*Details regarding the scope and method of compilation of the index may be seen on pages 607 to 612 of December 1965 issue of Labour Gazette. For Errata see page 897 of January 1966 issue.

Note.—For arriving at the equivalent of the old index number 1927-28-100, the new Index should be nultiplied by the linking factor of 3.82.

LABOUF
ONSUMER PRICE INDEX N
FOR S

1
Unit of
Articles Quantity
2
1
A. Food— ) Cereals and Products— (i) Rice (ii) Wheat
Cerrale and Products
ii Wheat ii Jowar ii Jowar (i) Grinding Charges 3 kg.
-
Total
Sub-group Index I-A(a)
(b) Pulses and Products—
(I) Arbar dal kg. (I) Gram dal kg.
(3) Masur dal
Total
Sub-group Index 1-A(b)
The roup index i-A(b)
(d Oils and Fats—
(i) Groundnut oil kg. (i) Vanaspati (loose) 500
300
Total
Sub-group Index I-A(c)
(1) Meat, Fish and Eggs— (1) Gost meat (2) Beef (3) Fish (fresh) Rahu (4) Fish (dry) Zinga
(2) Beef kg
(1) Fish (dry) Zinga
Total
Sub-group Index I-A(d)
(0.10
Wilk Pro-
(2) Ghee
Total
Sub-group Index I-A(e)
1.4(e)

IZETTE-JULY 1979

LABOUR GAZETTE-JULY 1979

# CONSUMER PRICE INDEX NUMBER (NEW SERIES) FOR WORKING CLASS FOR SOLAPUR CENTRE—contd.

ndex Number for Working Clas (Na	Articles	 Unit of	Weight propor-	Price per unit of quantity			
pase January to December 1960 equib han that in the preceeding month. The certained during the year 1958-59 First	1	Quantity 2	tional to total expen- diture.	Basic Price	April 1979 5	May 1979 6	
up increased by 2 points to 361 due to masurdal, groundnut oil, vanaspati, is the Sub-Group index of vegetable as	I-A. Food— (a) Cerrals and Products— (1) Rice (2) Wheat (3) Jowar (4) Grinding Charges  Total	kg 3 kg	26·98 13·53 56·97 2·52	Rs. P. 0.55 0.41 0.46 0.05	1.71 1.53 1.24 0.30	Re. P. 1 - 70 1 - 53 1 - 22 0 - 30	
i, tobacco etc. group increased by 200m ces of pan leaf, supari and kalba,	Sub-group Index I-A(a)  (b) Pulses and Products— (1) Athar dal	kg.	76-17	0.75	4-52	4.58	
ight group increased by 13 point to 44 rewood only:	(2) Gram dal (3) Masur dal Total	,	18·22 5·61	0.56 0.73	2.99 3.03	2.93 3.11	
bedding and footwear, the miscellaneous ly at 392, 278 and 200 respectively.	Sub-group Index 1-A(b)					<u> </u>	

Sub-group Index I-A(e) ..

(NEW SERIES) FOR WORKING CLASS

=alendar year 1960=100)

33/1/20	10.75	Group	0000
<b>正规的</b>	Weight proportional to the total	Amil 1979	
	to the expenditure	159	361 350
	63·0 3·4	348 411 200	100 100 100
	7·1 5·2 9·0	392 278	
	100.0		0
		317	المسترا
		pages 601 M	(1)

1.	2	J J	4	5	6	7	8
I-A. Food—			Rs. P.	Ra, P.	Rs. P.		
(a) Cereals and Products— (1) Rice	kg	26.98	0.55	1.71	   1-70	311	309
(2) Wheat (3) Jowar (4) Grinding Charges	1	13·53 56·97 2·52	0·41 0·46 0·05	1:53	1.53	373 270	373 265
(4) Grinding Charges	3 kg	2.32	0.03	0.30	0.30	600	600
Total		100.00					
Sub-group Index I-A(a)			] !			303	300
(b) Pulses and Products— (1) Athar dal (2) Gram dal	kg.	76-17	0.75	4-52	4.58	603	611
(2) Gram dal (3) Masur dal		18·22 5·61	0·56 0·73	3.03 3.03	2·93 3·11	534 422	523 426
Total		100.00		<b>,</b>	} ·		
		100 00		·		 	
Sub-group Index 1-A(b)					Į	580	584
(c) Oils and Fats-					ĺ		
(1) Groundnut oil (2) Vanaspati (loose)	kg 500 g	98·91 1·09	1·94 1·86	7·80 6·18	8·05 6·26	402 332	415 337
Total		100.00					· (
Sub-group Index I-A(c)			[	<b>-</b>		401	414
	1.		{	· .			
(d) Meut, Fish and Eggs— (1) Goat meat (2) Beef	kg.	72.32	2.45	12.00	12·00 5·90	490	490
(3) Fish (fresh) Robin		23·69 1·50	0·66 1·46	5 · 65 8 · 0u	7.62	856 548	894 522
(4) Fish (dry) Zinga		2.49	2-14	6.81	6.75	318	315
Total .		100.00	<b>\</b>	-			
Sub-group Index I-A(d)		÷				573	582
			<b>`</b>				
(e) Milk and Milk Pro	. 13		{				
(1) Milk (2) Ghee		89·79 10·21	0·67 6·19	3·00 23·50	3.00 23.50	448 380	148 390
•		100.00	1		100		}
Total .	1	100.00	}		}	<u> </u>	
			Last to the same		1 1		

LABOUR GAZETTE-JULY 1979

### CONSUMER PRICE INDEX NUMBER (NEW SERIES) FOR WORKING CLASS FOR SOLAPUR CENTRE—contd.

956

		Weight propor-	Price p	er unit of qu	antity	Inde	x Number
Articles	Unit of quantity	tional to total expen- diture	Basic Price	April 1979	May 1979	April 1979	May 1979
1	2	3	4	5	6	7	8
(f) Condiments and spices	.]		Rs. P.	Rs. P.	Rs. P.		
(1) C-1	1	4.71	0.09	0.40	0.40	444	<b> </b>
100	1	3.40	1.11	9.38	9.02	845	444
(3) Chillies (green)	1	4.98	0.23	0.75	0.64	326	813 278
(I) Chillie (dea)		59.43	0.65	2.36	2.54	363	391
(5) Tamarind .	1	7.59	1.20	3.45	3.60	258	300
(6) Onions	]	10.73	0.23	0:64	0.60	278	261
(7) Garlie	1 200	7.85	0.24	1.07	1.05	446	438
(8) Coconut	Each	1.31	0.27	1.22	1.19	452	441
Total .		100.00					
	•						
Sub-group Index I-A (f)	!					374	386
(g) Vegetable and fruits- Products:—		·					
Polatoes Brinjals Tomato Tomato Dodka Ambadi Banana Mango	200 gm. Dozen	13·04 16·09 14·35 11·74 27·39 11·74 5·65	0-46 0-11 0-25 0-13 0-09 0-51 1-00	:: :: :: ::	1·14 0·28 0·34 0·48 0·12 1·74 4·94		248 255 136 369 133 341 494
Total .	.	100.00				•	
Index Number for sub	_						241
group I-A (g). (h) Other food—						239	
(1) Super (Course)			Í				51. V
(2) Gur	kg.	47.53	1-16	. 2•56	2-58	221	222
(3) Tea (leaf)	1 "	7-97	0.64	1.40	1.43	219	223
(4) Tea (readymade)	Pkt. of 50 g.	21.56	0.39	0.80	0.90	231	231
(5) Snack saltish (Bhajia	Cup	20.74	0.07	0.40	0.40	571	571
(6) Snack sweet (Jalebi)		1.10	1.60	8.50	8-50	531	531
(valebi)	. "	1-10	2-17	5.94	6.00	274	276
Total .	·{ .	00.001	1				
Sub-group Index I-A (h)						299	301

CONSUMER PRICE I

Articles

IL Food-

(a) Cereals and Products,
(b) Pulses and Products,
(c) Ohis and Fats
(d) Mis and Fats
(f) Meat, Fish and Eggs
(f) Milk and products
(f) Condiments
(g) Dices,
(g) Vegetables
(g) Vegetables
(h) Other Food

Total Group Index I-A

I-B. Pan, Sapari, Toba-

(1) Pan (leaf)
(2) Pan finished
(3) Supari
(4) Katha
(5) Bidi
(6) Cigurette
(7) Chrwing tobacco

Group Index I-B

il, Fuel and Light—

(I) Firewood (2) Coal (3) Dung cake (4) Match Box

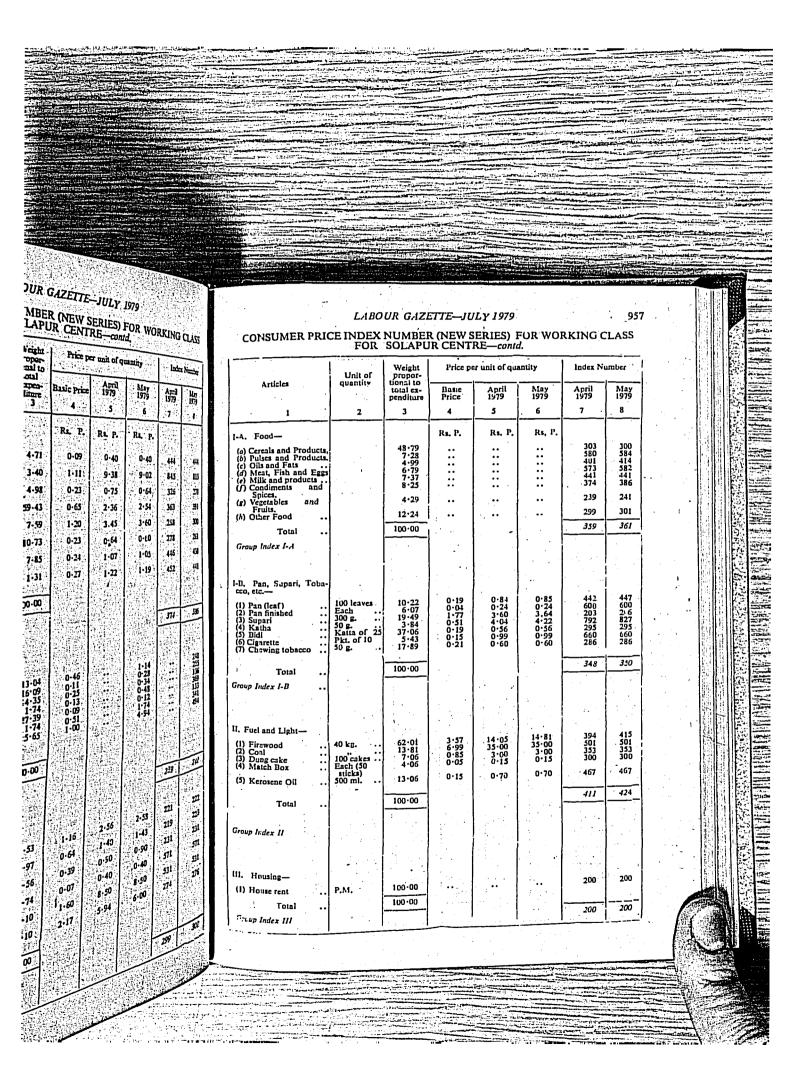
(2) Ketosene Oil

Group Index II

III. Housing—

(I) House rent

 $\tau_{\text{otal}}$ Cup Index III



958

#### LABOUR GAZETTE-JULY 1979

### CONSUMER PRICE INDEX NUMBER (NEW SERIES) FOR WORKING CLASS FOR SOLAPUR CENTRE—contd.

	<del></del>	<del></del>	<u></u>	<del></del>	<del></del>		
Articles	Unity of	Weight proportr	Price p	er unit of qua	intity .	Index N	umber .
Attacks	quantity	total ex-	Basic Price	April 1979	May 1979	April 1979	May 1979
1	2	3	•	5	6	7	8
IV. Clothing, Bedding a	nd		Rs. P	Rs. P.	Rs. P.		
Dhou— (i) Laxmi Mills	Pair				!		{ 
(ii) Vishnu Mills	1	8.53	10-69	38.53	38.53	378	378
Sarce	Each		10.05	41·49 J	41·49 J 38·25	381	381
Shirt			3.41	9.86	10.03	289	294
Long cloth	M.	7.48	1.39	6.87	6.87	494	494
Shirting— . (/) Ahmedabad Mills		25.70	1.61	5.507	5.467	1,77	] "
(li) Century Mills			1-49	5.66	5.79	361	364
Markin		17-41	1-28	5.95	5.95	465	465
Trousers cloth		2.57	1.47	6.40	6-40	435	435
Chappal (lady's)	Pair	4.67	6-40	17.55	15-70	274	245
Shoes (Gent's)		0.93	15.98	57.55	59.95	360	375
Total	••	100.00				•	
Group Index IV	••				ſ	. 392	392
V. Miscellancous-	1	}					
(a) Medical Care—	}	}					-
(1) Doctor's fee	Per Visit.	29-23	4-33	5.67	5.67	131	131
(2) Medicine	Phial of 3	70.77	0.71	1.25	1.25	176	176
Total	doses,	100.00		ľ			
		100.00					
Sub-group Index V(a)	_ }			j			163
		}				163	
(b) Education, Recreate	laa				• • •	Janes I	
(1) School fee	Per student	33-15	6•00	7.00	7.00	117.	117
(2) School Book	Encb	22.65	2.50	2.50	2.50	100	100
(3) Stationery— (i) Exercise book			}			, ,	
(i) Exercise book (ii) Pencil	:: ::	5·53 	0·12 0·12	0.28	0.28 0.28}	233	233
(4) Cinema	Per Adult	38 · 67	0-31	1.12	1.12	361	361
Total	•-	100.00		j	· · · · ·		1
Sub-group Index V(b)	••		1	l	}	214	214

*LABO* CONSUMER PRICE INDEX

Unit of Arucles ż (c) Transport
Communication—
(l) Railway fare
Solapur to Pune).
(l) Hus fare (from Per Pas ger. Per A Total . Sub-group Index V(c) (d) Personnal care Effects—. (1) Hair Oil Bolt 250 Per (2) Barber charges (3) Toilet Soap (4) Ornaments (glass) Total Sub-group Index V(d) (i) Others— (i) Utensils (Copper) (2) Laundry Charges .. Per (3) Washing Soap .. Bar (4) Tailoring Charges (1) Shirt . En ('f) Blouse (5) Durvio Total Sub-group Index V(e) V. Miscellaneous Group-(a) Medical care
(b) Education, Recreation and Amusement.
(c) Transport and ComBullication.
(d) Personal care and
(e) Others Total ..

Toup Index V

Sub-group Index V(e)

V. Miscellaneous Group

(a) Medical care
(b) Education, Recreation and Amusement.
(c) Transport and Communication.
(d) Personal care and Effects.
(e) Others

Group Index V

..

..

and

Total .

12.49

21.02

24.71

100.00

..

10 111

2

7.00

2.50

J.28 0.28

1.12

7.00

2.50

2.50

100

233

392

163 214

193

385

392

278

392

163 214 193

385

392

278

LABOUR GAZETTE—JULY 1979

960

#### **NAGPUR\***

### 333-A rise of 1 point

In May 1979, the Consumer Price Index Number for Working Class (New Series) for the Nagpur Centre with base January to December 1960 equal to 100 was 333 being 1 point higher than that in the preceding month. The index relates to the standard of life ascertained during the year 1958-59 Family Living Survey at Nagpur City.

The index number for the food group decreased by 4 points to 355 due to a fall in the average prices of wheat, groundnut oil, linseed oil, turmeric, o nions, garlic, ginger and zeera.

The index number for the pan supari tobacco etc. group increased by 20 points to 329 due to a rise in the average prices of pan leaf, supari, katha, bidi, cigarettes and chewing tobacco.

The index number for the fuel and light group increased by 17 points to 366 due to a rise in the average prices of firewood, coke and coal.

The index number for the clothing bedding and footwear group increased by 7 points to 409 due to a rise in the average prices of saree, trouser cloth, markin, bed sheet, shoes, chappal and sandle.

The index number for the miscellaneous group and housing remained steady at 248 and 187.

### CONSUMER PRICE INDEX NUMBER (NEW SERIES) FOR WORKING CLASS FOR NAGPUR CITY

(Average prices for the calendar year 1960=100).

Groups	Weights proportional to total expenditure	Group Ind	ex Numbers
		April 1979	May 1979
I-A. Food I-B. Pan, Supari, Tobacco, etc	57·2 3·8 5·7 6·6 10·9 15·8	359 309 349 187 402 248	355 329 366 187 409 248
Total	100.0		
	4		14 14 July 1
Consumer Price Index Number		332	333


<sup>\*</sup>Details regarding the scope and method of compilation of the index may be seen on pages 771 to 779 c January 1966 issue of Labour Gazette.

LABO

CONSUMER PRICE INDEX

١		
	Articles	Unit of Quantity
_		
ľ	A. Food— (a) Cereals and Cereal Products— (ii) Rice (iii) Rice (iii) Wheat (O.S.) (ii) Jovat (O.S.) (ii) Jovat Total  Sub-group I-A(a) Index. (b) Prizer and Pull	) kg. 3'kg.
	Products— (i) Arhardal (i) Gramdal (i) Moongdal	kg.
	Total	•• 🥖
	Sub-group I-A(b) Index	· 1 .
	(c) Oils and fats-	1
	(l) Gingelli Oil (l) Groundnut Oil (l) Vanaspati (loose) (l) Linseed Oil	kg. 500 g. kg.
l	Total	••
	Sub-group I-A (c) Inde. (d) Meat, Fish and E	z (
l	(i) Goat-meat (i) Fish (fresh)—	kg.
	(i) Rahu (ii) Mangur (ii) Mangur	dozen
ļ	Total	
	Sub-group I-A (d) Ind	
	(1) Milk	Milk
	Total	kg.
	Sub-group Ind	"

Note.—For arriving at the equivalent of the old Index Number (1939-109) he new index- with a small be multiplied by the linking factor viz. 5-22.



ndex Number for Working Class (No. see January to December 1960 equils in that in the preceding month. The ertained during the year 1958-59 Family

decreased by 4 points to 355 due to ndnut oil, linseed oil, turmeric, o north

ri tobacco etc. group increased by a age prices of pan leaf, supari, tath

light group increased by 17 points of firewood, coke and coal.

Edding and footwear group increased average prices of saree, trouser doll. I sandle.

is group and housing remained steady

R (NEW SERIES) FOR WORKING JPUR CITY

lendar year 1960=100)

1996	Group Ind	ex Numbers
s proportional ul expendiure	April 1979	. MAY 1979
	359 309	155 329 366 187
57.2 3.8 5.7 6.6	349 187 402 248	409 248
10·9 15·8		
JO·0		, it
	be seen on pages	711 13 173 I
the index mai	. be 97	

LABOUR GAZETTE—JULY 1979

961

CONSUMER PRICE INDEX NUMBER (NEW SERIES) FOR WORKING CLASS FOR NAGPUR CENTRE—contd.

·					<u> </u>		
Articles	Unit of Quantity	Weight propor- tional to	Price p	er unit of qu	santity	Index 1	lumber
7,100	Quality	total expenditure	Basic Price	April 1979	May 1979	April 1979	May 1979
1	2	3.	. 4	5	6	7	8
I-A. Food—	:		Rs. P.	Rs. P.	Rs. P.		
(a) Cereals and Cereal Products— (i) Rice	kg " 3'kg	53·60 35·69 8·72 1·99	0·64 0·41 0·41 0·08	1 · 82 1 · 58 1 · 20 0 · 29	1 • 82 1 • 48 1 • 21 0 • 28	284 385 293 362	284 361 295 350
Total		100.00			1		-
Sub-group I-A(a) Index						323	314
(b) Pulses and Pulse Products—							:
(1) Arhardal (2) Gramdal (3) Moongdal	kg	68 • 17 28 • 12 3 • 71	0.71 0.52 0.55	4·32 2·73 4·38	4·41 2·61 4·55	608 525 796	621 502 827
Total	-	100-00			o i		
Sub-group I-A(b) Index	· .					592	595
(c) Oils and fats-						-	
(1) Gingelli Oil (2) Groundnut Oil (3) Vanaspati (loose) (4) Linseed Oil	kg. 500 g. kg.	4·84 7·91 9·67 77·58	2·75 1·92 1·79 1·54	8·19 8·35 5·44 6·53	8·21 8·33 5·50 6·51	298 435 304 424	299 434 307 423
Total		100.00		1		~ .	
Sub-group I-A (c) Index				<u>_</u>		407	405
(d) Meat, Fish and Eggs							
(1) Gont-ment (2) Fish (fresh)—	kg.	90-16	2:68	12.00	12.00	448	448
(i) Rahu (ii) Mangur (3) Eggs	dozen	5·32 4·52	3·22 3·23 2·06	10·12 12·12 4·80	10·12 12·12 4·80	345 233 -	345 233
Total		100.00			3		
Sub-group I-A (d) Index					12.00	433	433
(e) Milk an Milk Products—							
(1) Milk (2) Curd (3) Ghee	L kg.	71·96 3·57 24·47	0·80 2·14 8·85	2·29 5·00 26·33	2·29 5·00 26·33	286 234 298	286 234 298
Total		100.00		• • • • • • • • • • • • • • • • • • • •			
Sub-group Index I-A (e)	10		···la,			, 287	.287

Ra 4824-3

LABOUR GAZETTE-JULY 1979

962

CONSUMER PRICE INDEX NUMBER (NEW SERIES) FOR WORKING CLASS FOR NAGPUR CENTRE—contd.

	<del>,</del>	<del></del>		<del></del>	<del></del>		
Articles	Unit of guantity	Weight propor-	Price p	er unit of qu	antity	Index N	пшрет
ert (freeze	quantity	tional to total ex- penditure	Basic Price	April 1979	May 1979	April 1979	May 1979
<u>'</u> <u>t</u> .	2	3	4	5	6	7	8
O Goodinanta and Salara			Rs. P.	Rs. P.	Rs. P.		
(f) Condiments and Spices— (1) Salt (2) Turmeric (3) Chillies (dry) (4) Onion	Kg		0·13 1·63 2·88 0·27	0·41 12·19 8·00 0·92	0·42 11·78 8·22 0·82	315 748 278 341	323 723 285 304
(5) Garlic	,,	6·53 2·33	1·06 1·16 2·96 3·49	5·42 4·03 17·62 20·25	5.00 4.58 17.59 18.72	511 347 595 580	472 395 594 536
Total		100.00				i .	
Sub-group I-A(f)Index				,	1	374	365
(g) Vegetables and fruits— Potatoes	Кд	44-61	0.39				
Brinjals Tomato Gourds Gawarpholi Tondli		26.66 12.82 2.05 2.05 5.13	0·41 0·45 0·29 0·32 0·44		0.78 1.49 1.52 0.62 1.37	••	200 363 338 214 428 255
Caulisay Ambersag Mango	] ; ; ; ; ; ; ; ; ; ; ; ; ; ; ; ; ; ; ;	5·13 0·52 1·03 3·46	0.38 0.30 3.80		0.80 1.00 0.88 N.A.	••	258 263 293
Total	}	100.00					100
Index Number Sub-group				.		262	273
(h) Other Food— (1) Sugar (2) Gur (3) Tos (leaf) (4) Bhaji (5) Jalebi (6) Tes (ready made)	kg. Pkt. of 50g. kg.	44.71 2.40 13.26 8.46 1.97 29.20	1·22 0·72 0·19 2·14 1·61 0·06	2·74 1·82 0·50 8·00 7·88 0·40	2·75 2·04 0·50 8·00 7·88 0·40	225 253 263 374 489 667	225 283 263 374 489 667
Total		100.00		ì		377	378
Sub-group I-A(h) Index I-A Food— (a) Cereals and Cerea		49.53					
(b) Pulses and Pulse		8.83	••	••	}	323	314
(c) Oils and Fats	} ·	6.05	••	••	]	. 592	595
(d) Meat, Fish and Egg (e) Milk and Mill Products.		5·00 7·51	::	::	. ::	407 433 287	406 433 287
Spices. (2) Vegetables and Fruits		6.95		• •		374	1365
(h) Other Food		6·67 9·46	::	:: }	::	262 377	273 378
Total		100.00		1	{	5	
I-A Food Group Index .	ľ			· }	. }	359	355
261	<del></del>			3	l l	الردد	

 Since this item was not available in any of the selected markets at Nagpur during the month of May 1979, its weight viz. 3:46 has totally been imputed to all the items of vegstable and fruits sub group.

LABOUR GA.

ONSUMER PRICE INDEX NUM
FOR NAC

I Init of quantity

I ha separi. To
I has separi. To
I have a separate and the separate

Il Grap Leier ...

I find and Light—

Of Fre wood ...

Of Lorsen Oil ...

Of Lorsen Oil ...

Of Color ...

Of Lorsen Oil ...

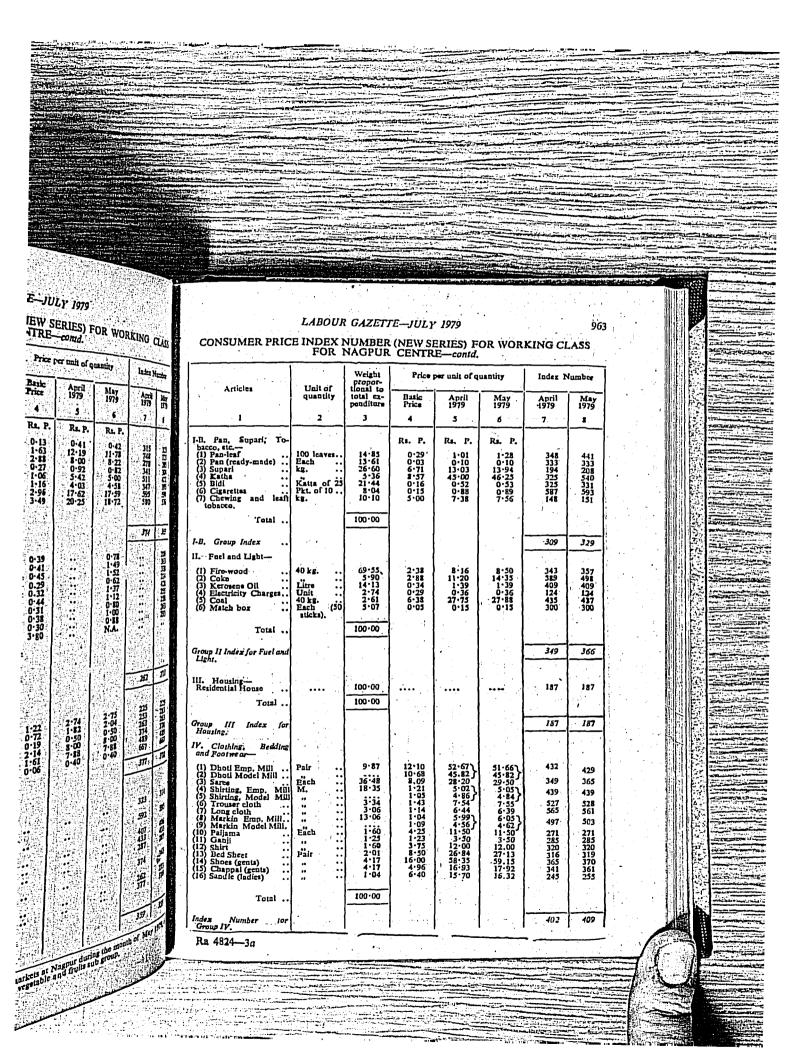
Of the color 
Total ...

E Brainilaideal House ... Total ... fan III ladez for

77. Clother. Bedding and Footners. Bedding Of David Emp. Mill Of State Model Mills (6) Riving. F.

Total

RA 4824



964

# CONSUMER PRICE INDEX NUMBER (NEW SERIES) FOR WORKING CLASS FOR NAGPUR CENTRE—contd.

		Weight	Price p	er unit of qu	antity	Index N	umber
Atticles	Unit of quantity	propor- tional to total ex-	Basic	April 1979	May 1979	April 1979	May 1979
		penditure	Price	1979	6	7	19/9
1		3					
			Rs. P.	Rs. P.	Rs. P.		
4. Miscellaneous-							
(a) Medical care—	· '						
(1) Doctor's ice	Per visit	22.98	- 3 - 00	5.00	5.00	167	167
(2) Medicine	Phial of 3 doses.	45+06	0.75	1.00	1.00	133	133
(3) E. S. I. Premium	••••	31-96	0.69	0.70	0.70	101	101
Total	· ·	100.00					
							·
Sub-group V(a) Index		, ,	,			131	131
Can group . (a)				'.			<del></del>
(b) Personal care and effects—		;	•				
(1) Hair oil	Bottle of	24.01	1-37	5-11	5-11	373	373
(2) Barber charges	114 ml. Per Adult	38•30	0.50	1 • 50	1-50	300	300
(3) Toilet soap	Per Cake	15-80	0.46	1.40	1-38	304	300
(4) Tooth powder	Bottle	2.74	0•87 ·	2.65	2.50	305	287
(Medium size). (5) Ornaments (glass)	Doses	4-25	0.75	2-50	2.50	333	333
(6) Watch	Each	12-16	65-00	115•36	115-36	177	177
(7) Face powder (Small).	Tin	2•74	1.00	4•90	5•53	490	553
Total		100.00	* * * *				
		<u> </u>		:		3.	
Sub-group V(b) Index			*		I	310	311
	,	5 (		÷.			
(e) Education, Recreation and Amusements—							
(1) School fee	Per student	23 - 53	5.50	7.00	7.00	127	127
(2) School Book	Each	17-65	2.00	2.50	2.50	127	125
(3) Toy		1.02	0.24	0.95	0.95	396	396
(4) Stationery (Ex-	Mech. (40	1.79	0.12	0.21	0.521	175	175
book). (5) Cinema	pages). Per Adult	56-01	0.42	1.27	1.27	302	302
					• • •	302	
Total		100.00					
				٠,			
Sub-group V(c) Index					* .	229	229

CONSUMER PE

Articles

() Transport and (I) Railway fare of 1

(I) Bus fare (I) Post card

(4) Rickshaw chars

Sub-group V (d) In

(e) Others-

(i) Cot

(1) Trunk/Box

(1) Earthenware (1) Utensil Alumi

(5) Utensil Brass

(f) Laundry chart

(7) Washing Soap

(I) Tailoring Charges

Sub-group V(e) Ir Miccellaneous-

(a) Medical care

(b) Personal ca effects. (c) Education, tion and amus

(d) Transport as manication.

Price per unit of quantity

April 1979

5

Rs. p.

5.00

1.00

0.70

1.50

1.40

2.65

2.50

115.36

4.90

7.00

2.50

0.95

0.21

1.27

May 1979

Rr. P

5.00

1.00

0.70

1.50

2.50

2.50

115-36

5.53

7.00

2.50

0.95

0.21

1.27

April 1979

167 12

133 Ш

101 'n

Д 131

177 373 13 300

ш

ij 333

177 177

IJ 490

6311 310

127

125

396

175

302

20

301

Basic Price

Re P

3.00

0.75

0.69

0.50

0.87

0.75

55.00

1.00

-50

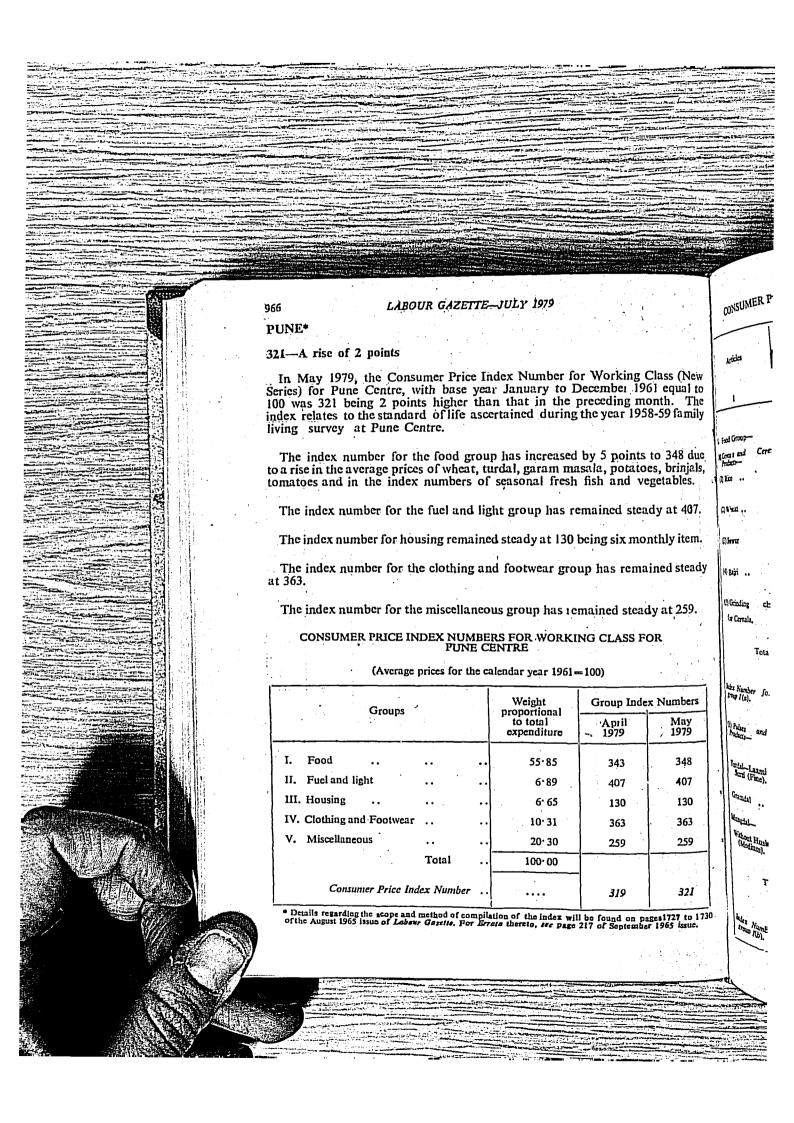
:00

12

# CONSUMER PRICE INDEX NUMBER (NEW SERIES) FOR WORKING CLASS FOR NAGPUR CENTRE—contd.

	Unit of	Weight pro-	Price p	er unit of qu	uan!ity	Index Nu	ımber
Articles	quantity	portional to total expenditure	Basic price	April 1979	May 1979	April 1979	May 1979
1	2	3	4	5	6	7	8
(d) Transport and Com- munication—			Rs. P.	Rs. P.	Rs. P.		
(1) Railway fare of 80km.	Per Pas-	45-49	1.61	3-45.	3-45	214	214
(2) Bus fare	senger. Per Adult	29-19	Q-15	0.30	0.30	200	200
(3) Post card	Each	- 3-86	0.02	0-15	0.15	300	· 300
(4) Rickshaw charges	Per Adult	21-46	0-37	1.00	1•00	270	270
Total	· ().	100 00					
Sub-group V(d) Index	e, e i tali				<u>.</u>	225	225
(e) Others—	E	3.94	5+50	20+00	20-00	364	364
(1) Cot	Each	2.05	5.01	27-12	28.27	541	564
(2) Trunk/Box	**	2.05	0.30	2.72	3.00	907	1000
(3) Earthenware		4.79	8-50	30.00	30.00	353	353
(4) Utensil Aluminium	Kg.	11.42	7•71	34.00	34.67	441	450
(5) Utensil Brass	,,	9-59	0.12	0.32	0.32	267	267
(6) Laundry charges	Per piece	33.11	1-30	4-27	4.11	328	316
(7) Washing Soap (8) Tailoring (Shirt	Each	31.05	0.88	4.00 )	4•00]	•••	294
Charges Blouse	••	••••	0-75	2.50	2-50	394	294
Total	<b>-</b>	100.00					
Sub-group V(e) Index						375	374
Miscellaneous—		•					4. 1
(a) Medical care	1 10	28.00	••	: ••	••	131	131
(b) Personal care and		18•30		••	1.5	310	311
effects. (e) Education, Recreation and amusements.		19•55	••	•	••	229	229
(d) Transport and Com-		12-25	••		••	225	225
munication. (e) Others		21•90	••	••	••	375	374
Total	* # * .	100.00				tare .	
==							
Miscellaneous Group	= 0.00 mm			1.45 - 1.		248	248

Ra 4824-4a



IR GAZETTE-JULY 1970

LABOUR GAZETTE—JULY 1979
CONSUMER PRICE INDEX NUMBERS FOR WORKING CLASS FOR PUNE CENTRE—contd.

mer Price Index Number for Working Clause ith base year January to Decembe, 1961 ept 5 higher than that in the preceding month it of life ascertained during the year 1953-9612 stre.

e food group has increased by 5 points to We of wheat, turdal, garam massla, pointees, his numbers of seasonal fresh fish and vegula

fuel and light group has remained steady at

ing remained steady at 130 being six months

clothing and footwear group has remained at

miscellaneous group has remained steedy म नि

EX NUMBERS FOR WORKING CLASS FOR PUNE CENTRE

ices for the calendar year 1961=100)

	11 - 100 - 11 - 12	Group Inc.	
	Weight proportional to total expenditure	April 1979	1 SE
	55·85 6·89	343. 407	4
	6·65	130 363 259	<b>18</b>
	20:30		لو
al	or the index will be a page 71.	319 found on pur e found on pur e of Septe shall	1
umber	of the indepers 21		

	P	UNE CE	NTRE—c	ontd.			
Articles	Unit of	Weight propor-	Price p	er unit of q	uantity	Index N	umber
Aruca		tional to total expen- diture	Basic price	April 1979	May 1979	April 1979	May 1979
<u> </u>	2	revised.	4	5	6	7	8
			Rs. P.	Ra. P.	Rs. P.		
I. Food Group— (a) Cerea's and Cereal					.:	,	•
Products— (1) Rice	kg.	13.81	0.76	1.84	1.82	242	219
(2) Wheat		11.28	0,53	1.65	1.70	311	321
(3) Jowar		8.39	0.45	1.50	1.50	333	333
(4) Bajri	•	3.08	0,51	, 1.40	1.40	275	275
(5) Grinding charges	4 kgs	1,42	0.14	0,60	0.60	429	429
Total		37.98					
ndex Number for Sub- group 1(a),						292	291
b) Pulses and Pulse Products—							
Turdal—Laxmi Chhap or Surti (Fine).	kg.	3,80	0.80	4.89	4.97	611	621
Gramdal		1.81	0.60	2.99	2.97	498	495
Mungdal—			0.02	5.35	5.37	652	655
Without Husk (Medium).	."	0.68	0.82	3.33	3.3,	1	,
Total		6,29					
ndex Number for Sub- Aroup (lb).						583	589

# CONSUMER PRICE INDEX NUMBERS FOR WORKING CLASS FOR PUNE CENTRE—contd.

			_						
A	rticles	Unit of Quantity		Weight propor- tional	Price pe	unit of qu	antity	Index No	imper
		-	1	to total expendi- ture	Basic Price	April 1979	May 1979	April 1979	May 1979
	1	2		3	.4	5	6	. 7	8
(2) (2)					Rs. P.	Rs.P.	Rs.P.	,	
(c) Olls an Groundn Karadai Vanaspat (Loose	ut oil oil i (Dalda)	ikg.		*1.94 3.94 1.22	2.32 1.20 1.66	8·48 4.23 5·26	8.35 4.18 5·28	266 352 317	360 348 318
	Total			7.10					
Index nun group I (c	iter for Sub- ).			·				350	346
(d) Mutton	-		1	•			,		
(I) Goat N	fent	iks.		3.68	1.51	6-50 ]	6·50 )		1
(II) Sheep				}	1.52	6.50	6.50	429	429
Fish (Dry)- (f) Bombil (ii) Bombil (iii) Zinga	(Big) (Small)			1.01	2.60 2.46 2.57	12·00 11·00 8·00	12·00 ) 10·50   8·00		
Fresh Fish- Varieties t the m	selected in a onth of Apri				- 1	}	a·co		
(I) But (II) Kh: (III) An	ter fish iwala				1.79 1.92 1.05	10·50 8·00 6·33	}	466	482
Varieties a	elected in the May 1979— ly wamb		1						
(II) Shii (III) An (IV) Her	nli	,		0.57	1.77 1.33 1.06 0.17	0.40	8.00 9.00 6.00 0.40	235	235
:	Total	·	-	5.26	. •				
Index Nur group I (d	nber for Sub-		-					415	418
Products-	and Milk			1					
i Mük. b	uffalo Amul (tinned)	200 ml. kg.	::	10.66 0.93	0.15 7.88	0.58 28.17	0.58 28.17	387 357	387 357
	Total		-	11.59			,		
Index Nur	iber for Sub-		1						
group I	(c).		1	1	1			384	384

The weight of karadai oil is imputed to groundnut oil.

LAE
CONSUMER PRICE II

CONSUMERT	
Articles	Unit of
1	2
[] Cordiments and Spleet— Sple	
Index Number for Sub- group I (f).	
(i) Gawai (ii) Dodki (iii) Tohdii  Varieties selected May 1979— (i) Cabbage (ii) Cali flower (iii) Gawar  Total  Index Number for Stroup I(E) (ii) Fruits and Froticts— Big Size  Total	Kg.
Ra 4824	Sub-

	PUNE CI	NTRE.	JULY 19 FOR WOI	KING C	72 ES			UR GAZI	EITE—JU	LY 1979		
Puntity	Front ture	Price	April	ALT 1979	E	CONSUMER	Unit of	Weight propor-	NTRE—c	OR WORK ontd. er unit of qu		ASS FO
2	3		3	1979	15 E		Quantity .	tional to total expen- diture	Basic price	April 1979	May 1979	April 1979
	·1.947#	Rs.P.	R.P.	ReP.		(f) Condiments and	2	3	Rs. P.	5 Rs. P.	Rs. P.	7
	1.22 m	2,32 1,20 1,66	8-43 4-23 5-26		MER	Spices— Salt, White (Medium) Chillis (Dry), Gawarar (Medium) Turmerie, Sangli and Akhi (Medium).	250 g	0.16 2.04 0.15	0·11 0·47 0·33	0.40 2.00 2.50	0.40 2.00 2.50	364 426 758
	7.10				10 1	No. I. Mixed Spices— Garam Massala	Kg	0.24 3.27	1·08 0·84	9.05 4.29	9.05 4.42	838 511
					10 1 1 1 1 1 1 1 1 1 1 1 1 1 1 1 1 1 1	Total  Index Number for Sub- group I(f).		5.86				497
	3.68	1.21	6·50]	6·50)	0	(g) Vegetables and Vegetable Products— Potatoes— (f) Big size	i kg	1.87	0.29	0.502	0.53	
	1.01	2.60 2.46 2.57	12-00 11:00 8:00	8.00 10.20 13.00)		(II) Small Size Onions— (I) Big size	Kg.	0.92	0·23 0·31	0·50 0·40 0·80	0·58 } 0·50 }	173 258
						(ii) Small Size  Brinjals—Big Size  Tomatoes Medium Rec No. 2.  Other Vegetables	"	0.56 0.77	0·24 0·49 0·79	1·42 1·80	1·88 2·32	290 228
		1.79 1.92 1.05	10·50 8·00 6·31	8888	<b>1</b>	Varieties selected for April 1979— (I) Gawar (I) Dodki (III) Tohdli	Kg.	4.42	0.74 0.45 0.50	2·50 2·00 2·27	••••	412
	::: :::51	1.77 1.33 1.06 0.17	0.40	6.00 0.40	18 8	Varieties selected for May 1979— (f) Cabbago (ii) Cali flower (iii) Gawar  Total	Kg	8,54	0.44 0.41 0.53	••••	2·00 2·00 2·12	••••
	5.26				1 m	Index Number for Sub- group I (g)-,  (h) Fruits and Fruit		0,04				319
	6	0.15 7.88	0.58 28.11	0.59		Banana— Big Size	Doz	1,23	0·49 0·39	1·25 1·00	1·25 1·00	256
<b>建</b> 产機	10.65				A P	Total  Index Number for Sub- group I(h).		-1.23				256

### DR

	F	UNE CE	MIKE—C	onta.			•
Articles	Unit of Quantity	Weight propor- tional to	Price p	er unit of qu	antity	Index I	Vumber
•		total expen- diture	Basic price	April 1979	May 1979	April 1979	May 1979
1	2	3	4	5	6	.7 .	В
(j) Condiments and			Ra. P.	Rs. P.	Ra. P.		
Spices— Salt, White (Medium) Chillis (Dry), Gawaran (Medium.) Turnerie Sangli and	Kg 250 g	0.16 2.04	0·11 0·47	0.40 2.00	0.40 2.00	364 426	364 426
Turmeric, Sangli and Akhi (Medium).		0.15	0.33	2.50	2,50	758	758
Tamarind-Old Chinch No. I. Mixed Spices—	Ка	0.24	1.08	9.05	9.05	838	•838
Garam Masala	50 g.	3.27	0.84	4.29	4,42	511	526
Total		5.86	}				
Index Number for Sub- group I (f).						497	505
(g) Vegetables and Vege- table Products—			•.	•	••		
Pointoes— (i) Big size	1 kg	1.87	0.29	0-507	0∙58 ๅ	173	209
(II) Small Size		••••	0.23	0.40	0∙50∫	1/3	209
Onions— (I) Big size (II) Small Size	Kg.	0.92	0·31 0·24	0.80	0.82	258	265
Brinjals—Big Size Tomatoes Medium Red No. 2. Other Vegetables	# ··	0.56 0.77	0·49 0·79	1·42 1·80	1·88 2·32	290 228	384 294
Varieties selected for April 1979—						•	
(I) Gawar (II) Dodki (III) Tohdli	Kg.		0.74 0.45 0.50	2·50 2·00 2·27	••••	412	••••
Varieties selected for May 1979—		1 .					٠.,
(I) Cabbage (II) Cali flower (III) Gawar	Kg		0.44 0.41 0.53		2.00 2.00 2.12	••••	447
Total		8.54					
Index Number for Sub-		,				319	357
group I(g).,  (h) Fruits and Fruit  Products—							
Black-	Doz	1,23	0.49	1.25 ]	1.25]		
Small Size		••••	0.39	1.00	1.00	256	256
Total		-1.23	1			,	
Index Number 6:		:	]			256	256
Index Number for Sub- group I (h).		1000			•		

## CONSUMER PRICE INDEX NUMBERS FOR WORKING CLASS FOR PUNE CENTRE—contd.

		Weight propor-	Price p	er unit of qu	antity	Index N	lumber
Articles	Unit of quantity	tional to total ex- penditure to Revised	Basic price	April 1979	May 1979	April 1979	May 1979
·	2 -	wight 3	4	5	6	7	8
(i) Sugar, Honey and Related Products—			Rs. P.	Rs. P.	Rs. P.		
Sugar	Кg	6-29	1.18	2.48	2.50	210	212
Guṛ		1.20	0-58	1-99	1.98	343	341
Total		7.49			•.		
Index Number Sub-						231	233
group I (l). (J) Beverages—						1.5	
Ten lenf— Brooke Bond (Medium). Lipton (Medium)	Package of 50 gs.	3-43	0·38 0·39	1-15	1.15	299	299
Hot drinks— Prepared Tea	Cup of 31	5.23	0.06	0•20	0.20	333	333
Total		8.66					
Index Number Sub-						320	320
group 1 (j).  I. Food Sub-groups—				1			
(a) Cereals and Cereal		37.98				292	294
products. (b) Pulses and pulse	••••	6-29	•		••••	583	589
products. (c) Oils and Fats	••••	7.10	••••			350	346
(d) Mutton, Fish and	••••	5.26		••••		415	418
(e) Milk and Milk Products.	••••	11-59	••••			384	384
(f) Condiments and spices.	••••	5.86	••••			497	505
(g) Vegetables and Vegetable Pro-	••••	8+54	••••	••••	••••	319	357
ducts. (h) Fruits and Fruits	••••	1.23				256	256
products. (I) Sugar, Honey and Related Products.	••••	7-49				231	233
(1) Beverages	••••	8 • 66	••••	••••		320	320
Total		100-00		Ì		4 6	
Index Number Group 1						343	348

CONSUMER PRI

Articles

IL Feel and Light—
(I) Firewood and chips
(Raywal/medium).
(I) Kerosene, Chavi
Brand.
(I) Electricity charges

(4) Charcoal— (1) Big size

(II) Patti or Raywal .

(i) Match box (Tecka) of 50 sticks).

Total ..

Index Number Group II ...

III. Homing— (2) Rent for selected tenements.

Total .

lidex Number Group III .

ly. Clothing and Foo

(a) Clothing—

(1) Dhoti

(2) Sares

(1) Cloth for trous

(4) Long cloth

(5) Coloured poplic

Total

Index Number Sub-gr

(b) Footwear— (1) Shoes— (l) Bata Co.

(i) Flex Co. (c) Chappals— (f) Bata Co.

(1) Flex Co.

Index Number Sub-

TITE\_JULY 1979

MBERS FOR WORKING CLASS FOR ENTRE—contd.

Price	व्य क्यां व व			tilor Rogi
Basic			bee	Name of
Price	April 1979	May 1979	A#1 1979	King the second
41	5	6	,	
Rs. P.	Rs. P.	Rs. P		
1.18	2.48	2.50	210	ш
0.58	1.99	1.91		N
			13.44	5 (1) (1) (1)
			§ 211	25
0.38	1-157	1.15	299	#
0-39	1-15	1.13		IJ
0.06	0.20	0.20	313	1
		的 过程		
	扫到		330	23
			992 	祖
			513 750	i H
11.1				배
			354	슗
			- 451 - 310	ħ
			256	15
			1121	111
			320	
	2 1		ىار	10

### LABOUR GAZETTE—JULY 1979

CONSUMER PRICE INDEX NUMBERS FOR WORKING CLASS FOR PUNB CENTRE—contd.

971

· <u> </u>		MP CEM	TCE—con	Ia.			
		Weight	Price p	er unit of qu	antity	Index N	umber
Articles	Unit of quantity	propor- tional to total ex- penditure	Basic Price	April 1979	May 1979	April 1979	May 1979
1	2	- 3	4	5	6	7	8
• • • • • •			Rs. P.	Rs. P.	Rs. P		· · · · · ·
II. Fuel and Light— (1) Firewood and chips	37 kgs	30-63	3.08	14.€0	14.80	481	481
(Raywal/medium). (2) Kerosene, Chavi		24.03	1-54	6•60	6.60	429	429
Brand. (3) Electricity charges	Per unit	6.45	0.19	0.38	0.38	200	200
(4) Charcoal— (I) Big size	37 kgs	35+36	7.47	29.327	29.427		
	-		5.63	19.24	19-19	367	367
(II) Patti or Raywal (5) Match box (Tecka	Box	3.53	0.05	0.20	0.20	400	400
of 50 sticks).	Box		5.5			. ;	
Total		100.00					-
Index Number Group 11						- ,407	407
		•					
III. Housing—  (2) Rent for selected tenements.	Per month	100.00	••••	••••	••••	130	130
Total		100.00					
Index Number Group III						130	130
IV. Clothing and Foot-		÷					
(a) Clothing—							
(1) Dhoti	Per sq.	3 · 57	1 • 28	4-64	4.64	. 362	362
(2) Saree	metre.	29.86	1 • 28	4-34	4.34	339	339
(3) Cloth for trousers		5.25	2.62	9.58	9.58	366	366
(4) Long cloth		11-76	1.64	7.28	7.28	444	444
(5) Coloured poplin		40.44	2 • 25	8.38	8.38	372	372
Total		90-88					
Index Number Sub-group						370	370
(IV)(a).							
(b) Footwear— (1) Shoes—			\		60.363		
(f) Bata Co	Per Pair	4-27	17-14	58·35 \ 49·95	58·35 49·95	300	300
(II) Flex Co. (2) Chappals—			19.30	18-657	18.657		
(f) Bata Co	<b></b>	4 · 85	6·18 8·40	23.95	23.95	293	293
(11) Flex Co	•••	9.12	8-40				
Tota	* * * * * * * * * * * * * * * * * * * *	9.12	1	1:	'		
Index Number Sub-group	,				1	296	296
IV(b).	1		1	1 .	1 ' .	1 .	

CONSUMER PRICE I	NDEX NUMBERS FOR		LASS FOR
/ .	PUNE CENTRE—contr	d,	

		Weight propor-	Price p	er unit of q	uantity	Index N	umber
Articles	Unit of quantity	tional to total ex- penditure	Basic -Price	April 1979	May 1979	April 1979	May 1979
. 1	2	, 3	4	5	6	7	8
			Rs. P.	Rs. P.	Ra, P.		
IV. Clothing and Foot- wear-contd.		· ·					}
(1) Clothing		90.88				370	370
(2) Foot wear		9-12	••••		••••	296	296
Total		100.00			1, 1		
Index Number Group IV						363	363
V. Miscellaneous—							
(a) Pan Supari— (1) Pan-lesi— (D. Gawran Kachhi	Bundle of 100 leaves	1.08	0.22	1.50			455
(1) Gawran Kachhi (2) Pan Finished— (1) Poona Masala	Each vida	1.03	0·33 0·04	1·50 0·20	1.50	455	500
(3) Supari— (I) Manglori	50 gs.	1.57	0-04	0.75	0·20 0·75	500 167	167
	30 gs.		0-45	. 0-75	0.75	10/	10,
Total		4.47					
Index Number Sub-group V (a).					* . ***	372	372
(b) Tobacco and Tobacco							
(1) Bidies— (1) Charbhai	Bundle of	- 2-56	0.15	0.507	0.507	• •	
(U) Pawar	25 bidies.		0-15	0.50	0.50	333	333
(2) Cigarettes— (1) Charminar	Pkt. of 10	1.94	0-15	1.00	1.007		
(II) Pila Hathi	Cigarettes	••	0.20	1.00	1.00	583	583
(3) Chewing Tobacco— (1) Akoli Jarda No. 1 (11) Akoli Jarda No. 2	50g.	1.92			- 1		
(II) Akoli Jarda No. 2 (III) Satara Jarda	»	::	0·37 0·28 0·31	0.60 0.50 0.60	0.60 0.50 0.60	178	178
[Total		6.42	,			: .	10 m 1 m 1 m 1 m 1 m 1 m 1 m 1 m 1 m 1 m
Index Number Sub-group V(b).						362	362
				ĺ			استنت
(c) House-hold Utilities Utensils Brass- (1) Lota	kg.	4.76	7.44		1		
. "			7-14	35.00	35.00	490	490
Total		4.76		1			\ \
Index Number Sub-group V (c).		}				490	190
				i	1	7,0	

CONSUMI

Articles

(d) Washing Soap—
(l) Laundry char:
(Ordinary, Wash
and Ironing).
(2) Washing Soap
Chhap.

Total

Index Number Sub-V(d). (r) Medical Care— (l) Patent Medici (f) Glycodine Vasaka (ll) Anacin

(2) Mixture, Mixture. To

ledex Number Suf V(e). (f) Personal Car (l) Hair oil Tal (2) Barber char (a) Haircut (c) Shaye (l) Toilet Soap-(a) Lifebuoy

(4) Lux . (4) Tooth Powe (a) Bytco(Fa (b) Bytco(Sm (f) Blades— (a) Bharat

(b) 6' Morn

bidez Number VO.

ig) Education
Ing.—
(I) School Fe
VIII.—
(2) School Be
VIII—
(I) Kumar
(II) Ankag
(III) Apati
(3) News pa
(1) Sakal I

(II) Marat

Index Numbe

(O.C.P.) M

Price per unit of quantity

Baric | April | May Artilly

Price | 1979 | 1997 | Artilly

Rs. P.

1.50

0.20

0.75

0.50

0.50

1.00

1.00

35.00

0.33

0.04

0.45

0.15

0.15

Ra. P.

\_\_\_

Ami

370 296

363

455

500

167

1.50

0.20

0.75

0.50

0.50

1.00

1.00

35.00

. 583

362

490

### LABOUR GAZETTE-JULY 1979

## CONSUMER PRICE INDEX NUMBERS FOR WORKING CLASS FOR PUNE CENTRE—contd.

	Articles	Unit of	Weight propor-	Price	per unit of q	uantity	Index Nu	mber
	Afticies	quantity	tional to total expendi-	Basic Price	April 1979	May 1979	April 1979	May 1979
	. 1	2 .	ture 3	4	5	6	7	8
				Ra. P.	Rs. P.	Rs. P.	<del></del> -	
1	(d) Il'ashing Soop— (i) Laundry charges (Ordinary, Washing	Per Piece	4 • 23	0.13	0.40	- 0•40	308	308
ļ	(2) Washing Soap BB Chhap.	Per Cake	7.37	0.40	1 • 20	1 • 20	300	300
į	Total		11.60	,				
	Index Number Sub-Group						303	303
ļ	V(d). (e) Medical Care—		.		ĺ			-
	(1) Patent Medicino— (1) Glycodine Terf Vasaka	Bottle of 70	17-37	1.89	4.05 )	4٠05 ر		
1	Vasaka (II) Anacin	ml. 2 Tablets		0.12	0.15	0.15	170	170
1	(2) Mixture. Daily	Det and	1.35	0.57	1.00	1.00	175	175
ł	Mixture. Total	,	18.72		1			*
ı		•			. [			التحا
ł	Index Number Sub-group Y(e).				:		170	170
İ	(f) Personal Care— (1) Hair oil Tata Co. etc. (2) Barber charges—	Small Bottle	3 • 37	1.34	4•60	4•60	343	343
	(a) Haircut with shave	Per Adult	6.52	0·75 0·65	2·00 ] 1·50 }	2.00	249	249
1	(c) Shave	3. se 11	: ••	0.20	0.30	0.30		
1	(3) Toilet Sonp— (a) Lifebuoy	Cake	2 • 29	0.49	1.37	. 1∙37 \	291	291
١	(b) Lux	**	•	0.49	1.48∫	1.48∫		
ļ	(4) Tooth Powder— (a) Bytco(Family size)	Bottle	1.98	1.87	5∙25 ე	5∙25 ]	276	276
l	(b) Bytco(Small size)		,	0.46	1 ⋅ 25 ∫	1 25 ∫	2,0	
١	(5) Blades— (a) Bharat	Packet of 10	0.04	0.43	ון 1000	1∙00 ๅ	233	233
1	(b) 6' Morning	2 Packets of	••	. 0•60	1.40	1.40∫	233	233
l		5 each						
ĺ	Total		14.20				282	282
I	Index Number Sub-group							202
İ	(g) Education and Read-	Per Student	10 10 10	7- 7-			•••	
1	(1) School Fees for Std.	Per month	8.86	4.85	5.20	5 • 50	113	113
1	(2) School Books—Std. VIII—							
1	(I) Kumar bharati	Per Copy	2.55	2·42 1·75	2:50 }	2.50	194	194
١	(II) Ankaganit (III) Apali Prithwi			i · 88	2.80]	2.80 ]		11.7
ļ	(3) News papers— (1) Sakal Daily		2.50	0.07	0.30 }	0.30 }	429	429
1	(II) Maratha Daily	,,		0.07	0.30	0.30		
١	Total	:	13.91					
							185	185
	Index Number Sub-group V(g).	.[			· 1			
1	The state of the s	1 1 / 1						

(G.C.P.) MO-A Ra 4824-7 (727-3-80)

# CONSUMER PRICE INDEX NUMBERS FOR WORKING CLASS FOR PUNE CENTRE—contd.

Articles	Unit of	propor-	,				l			
Alliano	quantity	total Ex- penditure	Basic Price	April 1979	May 1979	April 1979	- May 1979			
1	2	3	4	5	6	7	8			
			Rs. P.	Rs. P.	Rs. P.					
(h) Resteation and Amusement-										
Cineria—										
Lowest Class	Per Adult	6.74	0.52	1 - 52	1 52	292	292			
Total		6.74					]			
Index Number Sub-group V (h).			£			292	292			
(1) Transport and Com- munication—		•								
(1) Railway— (1) Railway Fare for 50 k.m.	Per passen-	6•46	0.98	2.25	2-25	230	230			
(2) Bus Fare-	801						Ì.,			
(i) P.M.T. Busfare for 3;22 km. (ii) S. T. Fare 48 k.m.		11-43	0.10	0-25 ე	ر 0۰25	222	222			
		••	1.50	2.90 ∫	2.90	222	111			
(3) Postage— (1) Single Card	Per card	1.29	0.05	0-15	0-15 ۲	•				
(li) M. O. Charges	for Ra. 25		0.45	1.00}	1.00}	261	261			
Total	1. 1	19.18								
Index Number Sub-group						• • • •				
V. Miscellaneous—		•				227	227			
(a) Pan, Supari		4-47		: [			372			
(b) Tobacco and Tobacco		6.42		• " ]	••	372	362			
products: (c) Household Utilities		4.76		[	••	362	490			
(d) Washing Soap	••••	11.60		•	. ••	490	303			
(e) Medical Care		18.72		•• {	••	303	170			
(f) Personal Care		14-20		•••	••	170	282			
(g) Education and Read-		13.91	••		••	282				
ing. (h) Recreation and		6.74	••	••	••.	185	185			
Amusement. (i) Transport and Com- munication.		19-18		••	••	292 <sup>1</sup> 227	292 227			
Total	1	100.00		. **	••	241	\			
Indea Number C										
Index Number Group V	٠ ]					259	255			

JALGAON\*

137—A rise of 3 points In May 1979, the Consur Series) for Jalgaon Centre 100 was 337 being 3 point index-relates to the stanc family living Survey at 2

The index number for due to a rise in the average milk, ghee, turmeric, dry

The index number for the index number for he item.

The index number for 14 points to 340 due to a r red poplin.

The index number for to 277 due to a rise in the charges and blade.

#### CONSUMER PRICE

(Average p:

Groups

I. Food

II. Fuel and Light

III. Housing

IV. Clothing and Footwe

V. Miscellaneous

Consumer Price Is

<sup>\*</sup>Details regarding the sc pages 758 to 760 of the Jar Note. To obtain the equindex number of viz. 5.29.

# ZEITE-JULY 1979 ABERS FOR WORKING CLASS FOR

Price per unit of quantity Index Numbe Basic April 1979 5 6 Rs. P. 1.52 1.57 292 292 201 23 230 2.25 2.25 0.98 0.25 0.25 222 0.10 2.90 2.90 1.50 0.15 261 0-15 0.05 1.00 1.00 377 362 362 190 490 j¢. 303 170 170 213 282 Įβ 185 292

221

### JALGAON\*

337-A rise of 3 points

In May 1979, the Consumer Price Index Number for Working Class (New Series) for Jalgaon Centre with base year January to December 1961 equal to 100 was 337 being 3 points higher than that in the preceding month. The index relates to the standard of life ascertained during the year 1958-59 to family living Survey at Jalgaon Centre.

The index number for the food group has increased by 2 points to 361 due to a rise in the average prices of turdal, moongdal, groundnut oil, mutton, milk, ghee, turmeric, dry chillies, garlic, brinjals, banana and gur.

The index number for the fuel and light group has remained steady at 420. The index number for housing has remained steady at 158 being six monthly

The index number for the clothing and Footwear group has increased by 14 points to 340 due to a rise in the prices of dhoti, saree, long cloth and coloured poplin..

The index number for the miscellaneous group has increased by 6 points to 277 due to a rise in the average prices of pan-leaf, supari, utensils, barner charges and blade,

### CONSUMER PRICE INDEX NUMBERS FOR WORKING CLASS FOR JALGAON CENTRE

(Average price for the calendar year 1961=100)

		-		Weight	Group Inde	x Numbers
	Groups			proportional to total expenditure.	April 1979	May 1979
I. Food	••	••		60· 79	359	371'
II. Fuel and Li	ght			7 · 20	420	420
III. Housing		••		6·11	158	158
IV. Clothing an	d Footwer	r	]	10-29	326	340
V. Miscellaneou	us	••		15.61	271	277
		, To	otal	100-00		gaine e gal Maria e a
Consum	er Price Ind	iex Num	ber		334	337

\*Details regarding the scope and method of compilation of the index will be found on pages 758 to 760 of the January 1966 issue of Labour Gazette.

Note.—To obtain the equivalent old index number on base August 1939=100, the new index number on base 1961=100 should be multiplied by the linking factor viz. 5.29.

### LABOUR GAZETTE-JULY 1979

# CONSUMER PRICE INDEX NUMBERS FOR WORKING CLASS FOR JALGAON CENTRE—contd.

		Weight propor-	Price p	er unit of qu	untity	Index N	umber
Articles	Unit of quantity	tional to total ex- penditure	Basic Price	April 1979	May 1979	April 1979	May 1979
1	. 2	<b>3</b>	4	5	6	7	8
			Rs. P.	Rs. P.	Rs. P.		
1. Food Group—							
(a) Cereals and Cereal Products— (1) Rico	Kg.,	6.72	0.63	1.88	1.89	298	300
(2) Wheat	,	10.89	0.46	1.49	1.47	324	320
(3) Jowar		21-16	0.35	1.20	1.20	343	343
(4) Grinding charges— For cereals	7 kgs	1-94	0-12	0+35	0.35	292	292
Total		40.71					
10121	. [	40.71		. 1			
Index Number for sub- group I(a).				. ]	· .	328	327
		,					
(b) Pulses and Pulse Pro- ducts—				-			
(1) Turdal—			i		1	- }	
(/) Jaina	Kg.	3.79	0.73	4.767	4.79	652	656
(ii) Gawran (Bharwa)			0.66	}	}}		
(2) Gramdal	·	2.13	0.58	2.80	2.61	483	450
(3) Moongdal— (1) With husk	Kg.	1 • 35	0.70	4.601	4.601		
(11) Without husk			0.83	4.95	4.99	627	629
(4) Uriddal— (1) With busk	Kg.	0.86	0.65	4.087	4.02)	1	
(II) Without husk		1	0.83	4.50	4.02	585	580
			0.33	4.307	4.20		1 1
Total	ļ	8.13	. ]	· ]	. [		
Index Number for sub-	. }		}	- 1	-	596	590
group I (b).	ł		}				
(c) Oils and Fats-	•				1	`	
(1) Groundnut oil	Kg.	7.21	2.28	8·00	8.05	351	353
(2) Vanaspati Dalda (loose).	1 kg	1.16	1.99	5.42	5.40	272	271
Total		8.37					
	ŀ			- 1		<u></u> }	
Index Number for sub-	. 1					_	
	1		1		.,,	. 340	342

LAE CONSUMER PRICI

Articles .		U Qu
	— -	
(f) Motion— (f) Motion— (f) Goat meat	ınd	i ki
(f) Fish (dry)— (f) Bombil big (ii) Zinga	::	kg.
(3) Fish fresh-	٠,	
Valeiles telected April 1979— (f) Rahu (lf) Balm (lf) Sandkhol	∫or   ∫or	kg.
Varieties selected May 1979— (i) Rahu	, or	1
(f) Rahu	••	·-
(ii) Balm		٠.
(III) Sandkhol		١
Tota	1	l ~
١٠ ١٠	٠	ł
Mex Number for roup I (d).	Sub-	
(e) Milk and Products—and	MIIK	
(I) Mik (Buffalo)		1
(I) Ghee	•	
	•	.   2
Total		1
l .	•	1
troup I (e).	Sub	.]
VI Condt.		1
(I) Sale	an	d)
v) White		
(i) Black (i) Turmeric— (i) Sansii	•	•
	. •	•
(f) Sangli (whole (f) Sangli (whole (f) Sangli (whole (f) Aloda (f) Corriander (f) Miked spices—(f) Garam	) .	[
(f) Corriander		
TO LEG ADIO		•
(n) Table). N	lasa	la
(f) Jean (Minole). N	<b>C</b> T	
1000		
Tour	1	••
lades Nr.	•	••
Ra-4824	. 25	b-
4824-4	-	-
The second		

74 C1>~	<b>国际设置程度</b>	<b>生物。</b>	
-aceTIF			12 4 16
30.	-JULV W		
A GAZETTE X NUMBER GAON CENT		/9	
LAND COLK	FOD		
-411 11	- " VK 1VA		
	טזי בי פט	KKD.	

ESPORT OF THE PROPERTY OF THE	Book		ajt Of d	matity	.   1	
	Price		pril 979 5	May 1979	_	File R
	Rt. F	. R				
	Times (		. P.	Re. 1		
13						
6-72	0-83					
10-19	16.5.1.2		·m ]	1.10	:	91 )
	- 0-46		.0	1-47	1	24 13
11-15	0-32	1	20	1.20	3	O X
1-94	0-12	i.	35	0.15	25	
图形			~ i			2 20
9-71						
476				3.11	32	1 171
		175).			34	-
	5 (F. 1921) 14 (F. 1921)					
		4.71	n   6	4.79]	633	Œ
79	0-73		}	}	••••	
7. Bus 1	0-66	2-20	1	2-61	413	LS
<b>3</b>	8-33	7.90	]			
	-70	4-60		-60]	621	<b>B</b>
		4-95	м .	<b>.99</b> )		
	-13	A 43	1 1000	02)	515	500
	- <b>5</b>	1-03	1 1 1 1 1	50	. 313	
100	ឆ	4.50				
	·					
				-	595	. 550
4						
					351	353
		-00	. 8-0	5-	272	III
2.2		8	5.46			
<ul> <li>A 10 - 10 - 10 - 10 - 10 - 10 - 10 - 10</li></ul>	4 15 5	44	£ 4.5		5.7	
1.99		371			製造し	100
1-55						

CONSUMER PRICE INDEX NUMBERS FOR WORKING CLASS FOR JALGAON CENTRE—contd.

'Articles	Unit of	Weight prepor- tional to		er unit of qu	antity -	Index N	umber
Articis	Quantity	total expenditure	Basic .	April 1979	May 1979	April 1979	May 1979
1;	2 :	: 3 .	4	5	- 6	7	8
(d) Mutton, Fish a.	nd		Rs. P.	Rs. P.	Rs. P.		
(I) Mutton— (I) Goat meat	1 kg.	4.38	1-45	5-50	5.88	379	406
(2) Fish (dry)— (1) Bombil big (11) Zinga	kg.	0.91	2·72 2·70	12.00	12·00 12·00		
(3) Fish fresh—				(	. : .		:
Varieties relected f April 1979— (i) Rahu (ii) Balm	or kg.	••	1.90 1.61	7·00 6·00			
(III) Sandkhol	:: : :	:	1.52	6.00	:: }	404	353
May 1979-	7F		2.14		7.00		
(II) Balm			• 1-88		6.00	•	390
(III) Sandkhol			2.57	•	6.00	le u	
Total	•	5-29	:				
Index Number for Sugroup I (d).	b-				,,	384	396
(e) Milk and Mi Products— (l) Milk (Buffalo)	1 17400	8-42	0.77	2.65	2.78	344	351
(T) (C)	i kg.		3.71	13.00	13.50	350	364
Total		9.73					
			1 1.			345	361
Index Number for Su group I (e).	<b>!</b>			• •			<del></del>
(f) Condiments as Spices—	d				!	.A.	
(i) Salt— (i) White	kg.	0.29	0-13	0.40}	0.40}	312	308
(ll) Black (2) Turmeric—		0.30	0·12 0·34	0·38 j	0·37 J	662	718
(i) Sangli (whole) (3) Chillies (dry)—	250 g.	4.56	1.65	9.76	10.00	692 242	606 242
(4) Corriander (5) Mixed spices—	250 g	1.86	0·31 4·95	0·75 13·61	0·75 13·61	275	275
(whole).	1	1.80	1.79		••		
(ii) Lahoti powder (6) Jeera	250 g.	0.37	0.68	4.41	4.41	. 649	649
Total	''	7.62					
ndez Number for Su		1.			-	498	509

Ra-4824-4

#### LABOUR GAZETTE—JULY 1979

### CONSUMER PRICE INDEX NUMBERS FOR WORKING CLASS FOR JALGAON CENTRE—contd.

Articles	Unit of	Weight proportional to	Price p	er unit of qui	antity	Index 1	lumber.
Aincie ,	Quantity	total ex- penditure	Basic Price	Aptil 1979	Муу 1979	April 1979	May 1979
. 1	2 .	. 3	4	5	6	7	8
-			Rs. P.	Rs. P.	Rs. P.		
(g) Vegetable and Vege- table Products—	:					·	
(I) Potators— (I) Big	ikg	1-15	0.28	0-507	0•48ገ		
(II) Small	,,		0.24	0.41	0-41	175	171
(2) Onlons— (1) Red	kg.	0.86	0.27	0.567	0-50 ገ		
(II) White			0.27	0.71	0.60	235	204
(3) Garlic (4) Other Vegetables	250g	0+54	0.20	1.00	1 • 22	500	525
Varieties selected for April 1979-	, · • • •			}			1
(f) Brinjal (f) Cabbago	250g	2.92	0.05	0·22 0.32 0·39	0:23 0:24 0:30	347	294
(III) Ladies finger	•	••••	0.29	0.39	0.30	]	27
Varieties selected for March 1979— (I) Brinjal (II) Pumpkins			0.06				
(II) Pumpkins (III) Gawar Sheng			0.09 0·13		. • •		
Total		5-47				}	
Indon Number Co. Cat					1.50		
Index Number for Sub- groups.			1			308	277
(h) Fruits and Fruit pro-			_		1 1.4.		ent i
(1) Banana— (1) Big	Dozen	1.61	0•29	1.027	1.007	77	
(II) Small			0.23	0.82	1.00	354	407
Total	·	1.61					
Index Number for Sub-					. *		
group I(h).						354	407
(f) Sugar, Honey and				٠,		6 01	
related products— (1) Sugar	kg	5.60	1 • 23	2-60	2.60	211	211
(2) Gur— (1) Kopargaon 1st Quality.	,,	1.63	0.57	1.70	1.76	298	309
					- 1,5	۵.	
Total		7.23					1 1
Index Number or Sub-				. [		10. T	
group I(I).		]	j			231	233

LABC
CONSUMER PRICE

Unit quan Articles (f) Eerrages—
(i) Tes icsi—
(f) Brook Bond lablo
brand.
(f) Lipton lablo Laojee
(f) Hot drink—
prepared tea Pkt. a .. Cup of Total . lidez Number of Sut I. Food—
(a) Cereals and Cereal Products. (b) Pulses and Products. (c) Oils and Fats (d) Mutton, Fish and Eggs. (e) Milk and Milk Products.

O Condiments (f) Condiments and Spices, Spi . Total . der Number for all Food Group. IL Fuel and Light— (I) Fuewood and chips— (1) Khair (II) Dhawda (U) Adjat or Mixed (I) Keroseno— (I) Chakkar Brand (3) Electricity charges (4) Match Box— Hone head brand Total ladex Number for Group II Ra-4824-4a

0.30 0.34 0.31

0.05 0.07 0.29

0.06

0.29

1 02

0.82

1.00

2-92

5.47

1-61

1.61

1.0

14 317

979

<u> </u>	JAL		LIVING-	-coma.	·		
A STATE OF AMERICAN	Unit of	Weight propor- tional to	Price p	er unit of qu	antity	Index N	umber
Articles	quantity	total ex-	Basic Price	April 1979	May 1979	April 1979	May 1979
1	2	3	4	5	6	7	8,
(f) Beyranes—		:	Rs. P.	Rs. P.	Rs. P.		
(f) Bevrages— (i) Tea leaf— (l) Brook Bond lable brand.	Pkt. of 50 g.	2.11	0.40	0.87	0.87	243	243
(ii) Lipton lable Laojee		••	0.41	1.10]	1-10)		
(2) Hot drink— Prepared tea	Cup of 3 1/2 Dozz.	3.73	0.12	0.40	0.40	333	333
Total		5.84				•	•
Index Number of Subgroup I(j).			۹ .			301	301
I. Food— (a) Cereals and Cereal Products.	••••	40.71	••	••	••	328	327
(b) Pulses and Pulse Products.	••••	8-13	••.	••	••	596	590
(c) Olls and Fats	••••	8•37	••	••	••	340	342
(d) Mutton, Fish and		5-29	••	••	•• 1	384	396
Eggs. (e) Milk and Milk Pro-		9.73	••	••	••	345	361
() Condiments and		7.62			••	498	509
Spices. (2) Vegetables and Vego-		5.47	••		••	308	277
table Products. (h) Fruits and Fruit Pro-	l l	1.61	••	••	••	354	407
ducte		7.23	•	••	••	231	233
(f) Sugar, Honey and related Products. (f) Beverages	i	5.84			••	301	301
O > Descrages	'''				2.5		
Total		100.00					
ndex Number for all Food				. :		359	361
II. Fuel and Links			-		•		1 1
(1) Firewood and chips-					,	nie a	r • 1
(1) Khair	37 kgs	78-50	3.39		13.88	476	476
(II) Dhawda		••	3.15	13 88 }	- 11	470	""
(III) Adjat or Mixed		••	2.71	13 88	13.88		
(2) Kerosene— (1) Chakkar Brand	Per Litro	11.40	0.45	1+32	1.34	293'	293
(3) Flanciston	Per unit	6.28	0.50	0.31	0.31	62	62
(4) Match Box— Horse head brand	Box of 50	3.82	0.06	0.13	0.13	217	217
	sticks.						
Total		100.00		11	.		
			Ì			1 1 2 2 2 2	
Index Number for Group II					1.	420	420
			<u>-</u>				

Ra-4824-4a

# CONSUMER PRICE INDEX NUMBERS FOR WORKING CLASS FOR JALGAON CENTRE—contd.

980

		Weight propor-	Price po	er unit of qu	antity	Index Nu	mt er
Articles	Unit of Quantity 2	tional to total ex- penditure 3	Dasic price 4	Apri 1 1979 5	May 1979 6	April 1979 7	May 1979 8
III. Housing—			Rs. P.	Rs. P.	Rs. P.		
(1) Rent— (1) Rent for selected tenements.	р.т	100.00				158	158
Total	-	100.00				11.	
Index Number for Group III	·					158	158
IV. Clothing and Foot-							
(a) Clothing— (1) Dhoti (2) Saree (3) Cloth for trouser (4) Long cloth (5) Coloured poplin	per sq. met.	17·82 27·15 0·51 32·06	1·23 1·24 2·15 1·61	4·28 3·14 7·70 6·31	4·37 3·24 7·50 6.62	348 253 358 392 320	355 261 349 411 355
Total	•	91.90	2.13	6-82	7-57	320	332
Index Number for sub-	-						
group IV (a) (b) Footwear—		,		•		331	347
(1) Shops— (1) Bata Co (11) Carona Co	per pair	3.53	17·20 18·78	57·55 44·80	57·55 44·80	287	287
(2) Chappals— (i) Bata Co	 	4•57	6-25	15.70	15.70	251	251
Total	•	8.10					
Index Number for Sub- group IV (b).						267	267
IV. Clothing and Foot- wear— (1) Clothing		01.00					
(2) Foot wear		91·90 8·10		::	::	331 267	347 267
Total		100.00	]				
Index Number for Group						326	340
V. Miscellaneous— (a) Pan Supari— (1) Panicai—							
(f) Akda pan (2) Pan finished—	Bundle of 100 leaves	2.01	0.55	0.97	1.00	196	182
With Masala (3) Supari (Manglori) (4) Katha—	Vida 250 g.	5·39 2·81	0·04 2·08	0·15 3·09	0·15 3·41	375 149	375 164
(I) Kanpur	150 g	0.85	0.73	3∙50 ე	3∙50 ე	479	479
(#) Belgaum	n ,.	11:06	0.36	اد	}		
Index Number for Sub-					• •	44	
group V(a).		1	i	1	Ì	289	294

LAi CONSUMER PRI

Articles (b) Tobacco and Tobacco Products— (l) Bidies— (l) Camel brand ... (ii) Shiledar (2) Jarda— (1) Gangaram Brand P. (ii) Chandrakant brand Total .. Index Number for sub-group V(b). (e) Household utilities-(i) Utensils— (f) Lota (Pune) (11) Lota (Nashik) .

Index Number for Subd) Washing Soap-

Total .

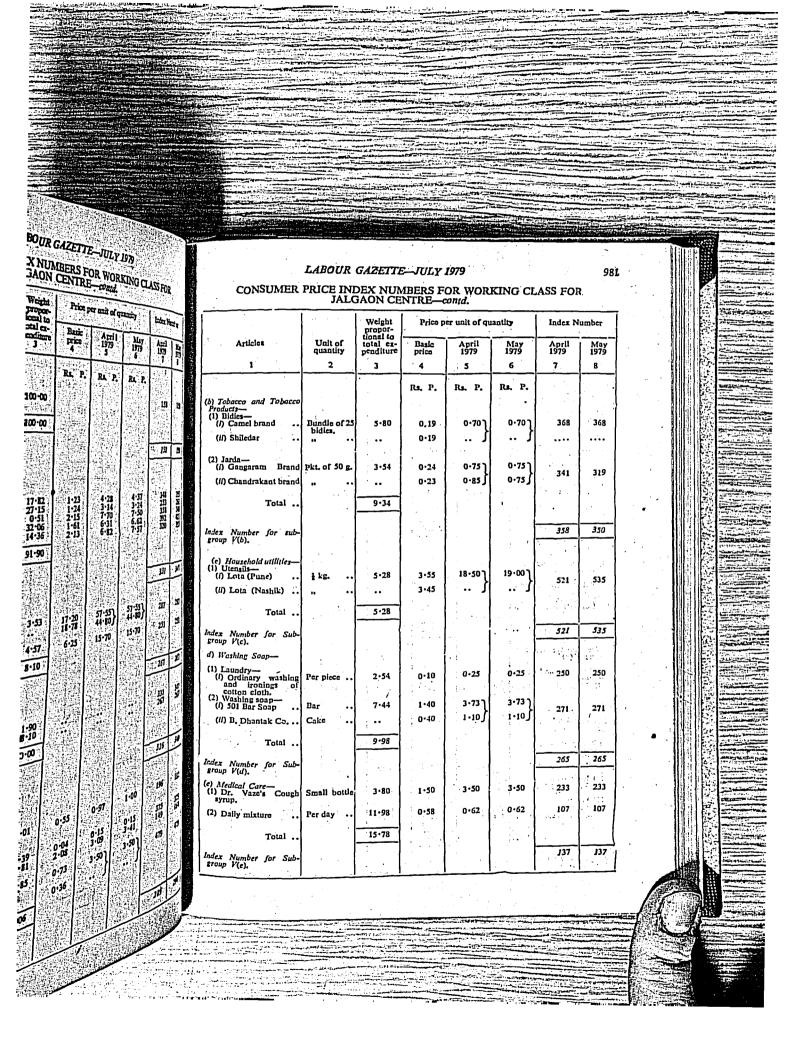
(I) Laundry—
(I) Ordinary washing and ironings of cotton cloth.
(2) Washing soap—
(I) 501 Bar Soap (II) B. Dhantak Co...

Total .

 $\frac{lr_{dex}}{sroup} \frac{Number}{V(d)}$  for Sub-(e) Medical Care— (l) Dr. Vaze's Coug

(2) Daily mixture

Total lndex Number for SL



### LABOUR GAZETTE—JULY 1979

# CONSUMER PRICE INDEX NUMBERS FOR WORKING CLASS FOR JALGAON CENTRE—contd.

Articles	Unit of	Weight Propor-	Price p	per unit of q	pantity	Index N	ишрет
Articles	Quantity	tional to total ex- penditure	Basic price	April 1979	May 1979	April 1979	May 1979
1	2	3	4	5	, 6	7	8
(f) Personal care—		-	Rs. P.	Rs. P.	Rs. P.		
(1) Hair oil— Tata Co	Small bottle,	4•89	1•32	5-50	5 <b>-</b> 50	417	417
(2) Barber charges— (1) Hair cut with shave	Adult	7.32	0+50	1.507	2.00 ₪		
(II) Hair cut	,,	••	0-40	1.25	1.50	271	342
(III) Shave		••	0.20	0.40	0.50		
(3) Toilet Soap— (1) Life Buoy	Cake)	3.02	0.48	1.357	1.35 7	•	} }
(II) Hamam cake		••	0.49	1-45	1.45	289	289
(4) Blades— (1) Bharat Blade	Pkt. of 10	0.11	0-44	۱	7		
(II) Six Morning	blades. 2 Pkts, of 5 blades each	••	0-57	1-10	1-20	193	211
Total		15.34	1				
Index Number for Sub-			.'				
(g) Education and Read-						320	354
ing— (1) Books—			[				
Bal Bharati Chauthe Pustak. (2) School fees—	Copy	5•42	0.75	2.00	2.00	267	267
For VIII Sid.	Per student per month	3:46	3.00	6.00	6.00	120	120
Total		8.88					
Index Number for Sub-							
(h) Recreation and Amuse-						210	210
ment— (1) Cinema (Lowest class)	Adult	5.60	j	-			,
Total	Adult	6.69	0.32	1.05	1.05	328	328
,		- 69.69		I			
Index Number for Sub- group V (h)				j		328	328
(i) Transport and Com- munication. (i) Raij—							
Railway fare 50 km.	Per Passen- ger.	12•48	0.98	2.25	2•25	230	230
S.T. Bus 32 km. (Full ticket) (3) Postago	"	4•09	1.00	2•15	2.15	215	215
(I) Single card (II) M. O. charges	Per card for Rs. 30	1.08	0.05 0.45	0·15 1·00}	0·157 1·00}	261	261
Total		17•65	- 10	1,00,1	7.00	•	
Index Number for Sub- group V (f)					.	228	228

LAB
CONSUMER PRICE

Sub-Group	Qu
1	
V. Miscellaneous-	
(a) Pan-Supari	
(b) Tobacco and Tobacco Products	<b>'</b>
(c) Household Utilities	İ
(d) Washing Soap .	$\cdot$
(e) Medical Care .	-
() Personal Care	1
(g) Educaion and Reading.	اء
(A) Recreation an	ıd
(1) Transport and Communications.	-
Total	
Index Number for Gro	п

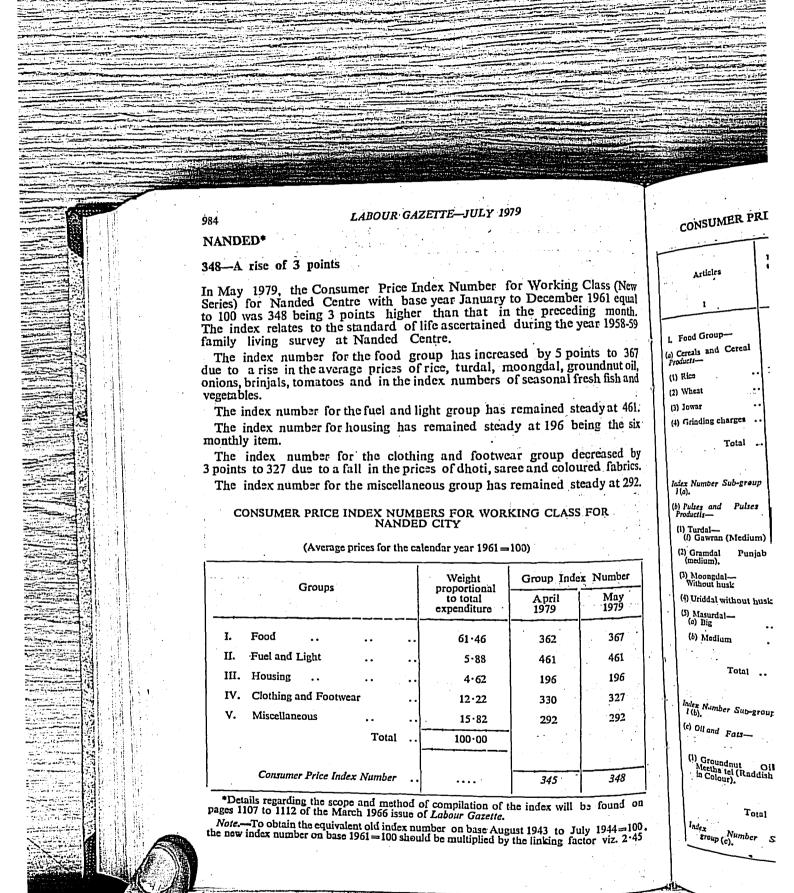
				Tates in	na i		10.00	4112
			. Commen	25/43/45	- - 72.5	13.0	32.3 32.3	
1		ich tag T	in laste in	1	\$1		χiα	
	i di i	300	warm.	erio estar. Lateratura	marin.	3430 3430	grand (s	· .
201	201			Parent of				
	ZEITE.	III v 10	FUGE	W.E	3			1
XXII	Morna				26	H		
DN C	ENTRE	OR WO	ikna -		di l	ij.	•	
739	MBERS I ENTRE	contd.		LASS FOI				
Weight	S. W				3. j.			
Proportional to	With 1	De mis of	dampti.	blat		X.4.X		
郑 다.	Banc	April		57.		S. F.		1
and the same	Price	1979	May 1379	雷	E	í.	٠.	
	144	3	15.4					
374	Ri. P.	Rs. P.	1 9. 9	1	Ш	H		
434	130	1.0	R. P.			4.4		7
4.10	1.33	5.50	5.50	417	6	1000		١.
	提款	343	33			3.54		
7.32	0.50	1.50	2.00		3.	H		
	0.40	1.25	1.50	m	x	Ţ.		
	具與語	0.40	0.90	\$" 725"H				
	0.20	432.4		靐		100	,	
3.02	0.41	1.37	1.35	710	2			·
	0.49	7.47	1.8)					
0.11	₹0.44		29:01	193	Ħ		: .	'
	0.57	1.10	(1.20)	10				
¥.25	15.32		3			9		
15.34	15.2				الــا			-
13.55			李慧	:: 320	13			'
到影	是这是					1		
	NEW T	制能			2			
198			2.00	201	-			
5-42	0.75	2.00		120	IJ	3		
		6-00	6.00				•	1
3:46	ğ.00 .		25		- 1			
10.27					المسا	ź.	. !	'-
1.81		為到			n		. :	
				انتسسا				
19	類語				12	N. 7 Eb.		
語類		NEW!	1.65	ដ			٠.	
		1.01		<b>F</b>		100		
6-69	0.32	建建	變到	امرز	1	ř		
	11.	$I_{ij}$			1	3		
6.69	部制		编制		ď.,	į.		;
			34	. 00	18	N. S. S. S. S.		
	<b>接到</b>	1515		100	g			
		19.25		- 315	4	100	٠.	
	F. C. S. W	<b>科科</b>	1 <sup>1</sup>	215	10	â		
	0.98	2.15	1.00	<b>361</b> ·		đ L		•
	1.00	100	0:15}	瑶针		ŝ		
1.0		0.15}						
	0.05			البز	13)			
.00	0.4		理化	111		1		
08			马少	/.				
		器儿						
					"		,	
- 4 25 et   4 16 W	27.27.27.2	And the state of t	· · · · · · · · · · · · · · · · · · ·	DEV. TO		••		

# CONSUMER PRICE INDEX NUMBERS FOR WORKING CLASS FOR JALGAON CENTRE—concld.

983

Sub-Group	Unit of Quantity	Weight propor- tional to	Price p	r unit of qu	antity	Index N	ámbér
1		total ex- penditura	Basic price	Dec. 1978	Jan. 1979	April 1979	May. 1979
	2	3	4	. : <b>5</b> i	6	7	. 8
V. Miscellaneous—			Rs. P.	Rs. P.	Rs. P.		1.41 1.41
(a) Pan-Supari	••••	11.06	••••	••••	*1 * <b>,</b>	289	294
(b) Tobaccoland Tobacco Products		9•34	••••	••••	••••	358	350
(c) Household Utilities	••••	5 · 28		••••		521	53 <b>5</b>
(d) Washing Soap	••••	9.98	••••		••••	265	265
(e) Medical Care	••••	15.78		••••	••••	137	- 137
(/) Personal Care	••••	15.34				320	354
(g) Education and Read-	••••	8.88	••••	••••	••••	210	210
(h) Recreation and Amusement.	••••	6 - 69	••••	••••	••••	328	328
(1) Transport and Com- munications.	<del></del> .	17-65	••••	••••	••••	228	228
Total		100.00	·.· :			1.1	
						}	!
Index Number for Group					, · · ·	271	277

<del>---E}[3+--</del>



E-JULY 1979

LABOUR GAZETTE—JULY 1979

CONSUMER PRICE INDEX NUMBERS FOR WORKING CLASS FOR NANDED CENTRE—contd.

985

Number for Working Class (Nor ar January to December 1961 equil an that in the preceding most secretained during the year 1933.)

has increased by 5 points to 30 turdal, moongdal, groundant of numbers of seasonal fresh fisher

group has remained steady at 40.

Lined steady at 196 being the in

nd footwear group decreased by Edhoti, saree and coloured fabria group has remained steady at 20.

FOR WORKING CLASS FOR

year 1961-100)

Group Index Number May 1979 eight nortional total nditure 362 461 51 • 46 461 196 5.88 196 321 4.62 330 193 2.22 292 5.82 J.00 348 azelle. 1943 to july 1944-103. 1943 to july viz 345 1952 August 1943 to factor viz 345 1952 August the linking factor viz 345 1954 to linking factor viz 345 1954 to linking factor viz 345 1954 to linking factor viz 345

Weight propor-tional to total ex-penditure Index Number Unit of Quantity Articles April 1979 Basic price May 1979 3 7 6 8 Rs. P. Rs. P. Rs. P. L Food Group (a) Cereals and Cereal
Products— (I) Rice 13.02 0.64 273 Kg. 1.75 1.80 281 (2) Wheat 0.42 1.62 1.62 386 386 6.81 (3) Jowar 30-64 0.34 1-14 1.15 335 338 (4) Grinding charges .. 0.13 308 308 2.82 0.40 0:40 53 • 29 325 329 Index Number Sub-group I (a). (b) Pulses and Productis— (I) Turdal— (I) Gawran (Medium) Kg. 3 - 89 0.64 4.20 4+30 656 672 (2) Gramdal (medium). 2.85 509 500 1.84 0.57 2.90 (3) Moongdal— Without husk 758 833 5.50 5.00 1 - 55 0.66 (4) Uriddal without husk 558 558 0.77 4.30 4.30 0.54 (5) Masurdal— (a) Big 0.61 3.20 525 525 0.82 (b) Medium 0.61 Total ... 8.64 624 643 Index Number Sub-group I (b). (c) Oll and Fats-2.22 369 (!) Groundnut Oil Meetha tel (Raddish in Colour). 8.20 363 8.05 4.84 4.84 Total ex Number group (c). 363 369

#### LABOUR GAZETTE-JULY 1979

# CONSUMER PRICE INDEX NUMBERS FOR WORKING CLASS FOR NANDED CENTRE—conid.

Articles	Unit of quantity	Weight propor- tional to	Price s	per unit of qu	antity	Index Nu	mber
	deaner	total ex- penditure	Basic price	April 1979	May 1979	April 1979	May 1979
1	2	, 3	4	5	6 .	7	8
(d) Mutton, Fish and Eggs— (1) Mutton—			Rs. P.	Rg. P.	Rs. P.	-	
(1) Goat Meat	1 Kg	5-62	1.08	6.007	6.00 ]		[
(ii) Beef	Кg∙	••••	0.96	3.00}	3.00	434	434
(2) Fish (dry)— (1) Bombil (11) Zingn	Kg	0-61	2·46 2·02	9.00	9:00		٠.
(3) Fish (fresh)— Varieties available in April 1979— (f) Rahu (f) Katema Varieties available in May 1979—	Kg	••••	1·33 1·27	6·00 7·00		441	540
(I) Rahu	ке	. ••••	0.92		6.00		
(II) Katema		••••	0.94		7.00		
Total		6.23					, .
Index Number Sub-group						435	444
(e) Milk and Milk Pro-	ì						
ducts— (1) Milk (Bullalo) (2) Ghee (Bullalo)	200 ml.	4·54 0·29	0·13 3·01	0·40 · 12·50	0·40 12·50	- 308 415	308 415
Toini		4.83					4.
			,				
Index Number Sub- group-I(e).				. [	·	314	314
(f) Condiments and Spices—		,				11	
(1) Salt white	Kg	0-28	0.12	0.35	0.35	292	292
(2) Turmeric Khandaki	50 gms	0-24	0.06	0.50	0.50	833	833
(3) Chillies (dry)— (0 Garwarani (fine)	Kg.	4.22	1.30				
(II) Garwarani (med.)			1.18	7·00}	7.00	523	527
(4) Tamarind, Kadiwali	200 gmi.	0.77	0.25	0.80	6∙00 ∫ 0∙80	320	320
(5) Mixed spices, Boj-	50 gms	1.61	0.20	0.80	· · ·	320 400	400
Total		7.12		0.00	0.80	400	
				• •		-	
Index Number Sub-				l l	ŀ		475

CONSUMER PRIC

	00-	,		
	Articles			Į gr
_			- -	
(2)	Vegetable and	d Ves	-	
(1	(i) Big size			i
C	(II) Small size 2) Onions— (I) Red ••			K
	(li) White			•
	3) Brinjals (Ka	n)		25
(	4) Tomatoes— (f) Red			2
	(II) Green (5) Garlic Gawa	••han	••	5
l C	Other vegetables- Varieties availal	— ble in il 197	the 9.	2
	(ii) Bhendi Varietles availa month of Ma (i) Gawar Ph		the	l
{		áll	••	3
	(II) Karela	Total	٠.	
	,			
1	Inaex Numl Broup I (g).	er	Sub	-
	Products— (1) Banana—	1 1	Fruit.	2
	(i) Banana— (i) Big size (ii) Medium (iii) Small	ı	:	
1		Tot	al ,	$\cdot$
	Index Numbe group I (h).	r	Sul	ا-د
	(1) Sugar, H Related produ (1) Sugar— (1) D-grade	oney Cts—	ar	ıd
	(2) Giv		••	••
	(I) Gawran	i ist q 2nd	uali:	ly i•-
		To		•••
	Group I (1).	nber	S	uŁ
			_	

7LY 1979 NR WORKING CLASS FOR LABOUR GAZETTE-JULY 1979 987 CONSUMER PRICE INDEX NUMBERS FOR WORKING CLASS FOR NANDED CENTRE—contd. bes must of descript lades North Price per unit of quantity Index Number April 1979 Weight May 1979 Unit of quantity Arri evel Articles propor-tional to total expenditure No. Basic Price April 1979 May 1979 April 1979 May 1979 5 7 3 R. P. Ri, p. (g) Vegetable table Products and Vege R. P. Ra. P. R. P. 6-00 (1) Potatoes-(1) Big size 6.00, 0.69 0.30 0.50 434 0.527 G 3.00 167 3.00 160 (II) Small size (2) Onlons— (I) Red ... 0.26 0.40 0.42 9.00 8.00 9.00° 0-97 0+31 0.587 Kg. 0.657 206 208 (II) White 0-31 0.70 0.64 (3) Brinjals (Kali) 250 gms. 0.50 0-11 0.12 0.16 109 145 6-00 7-00 (4) Tomatoes— (/) Red .. 250 gms. 41 0.39 0.21 0.38 0.42 194 223 (II) Green 0.27 0.32 0.13 (5) Garlic Gawathan
Other vegetables—
Varieties available in the
month of April 1979.
(1) Gawar phali 50 gmi. 0.54 0.05 0.18 0.18 360 360 7.00 250 gms. 1 - 20 0-13 0.35 235 .... (II) Bhendi Varieties available in the month of May 1979. (I) Gawar Phali 0.16 0.32 0.30 250 gms. 0.12 435 250 (II) Karela 0.18 4.29 Total .. 308 115 0.40 214 226 Inaex Number group I (g). 0.40 12.50 (h) Fruit and Products— (l) Banana— (l) Big size (li) Medium (lli) Small 0·35 0·29 0·22 1·49 1·20 1·00 0.87 311 Per Dozen 431 431 0.87 Total . Index Number group I (h). 431 431 6.35 333 0.35 (f) Sugar, Honey Related products— (l) Sugar— (l) D-grade 0.50 ana 0.50 2.62 2.60 223 222 513 3.57 1.17 7.00 (2) Gur-(1) Gawran Ist quality 6.00 0.10 0.35 ) 0.357 120 0.70 200 gms. 6.00 325 325 0.50 100 0.10 0.30 0.30 (ii) Gawran 2nd quality 0.80 0.80 4.27 Total .. 0.80 239 240 Index Number Group I (I). Sub

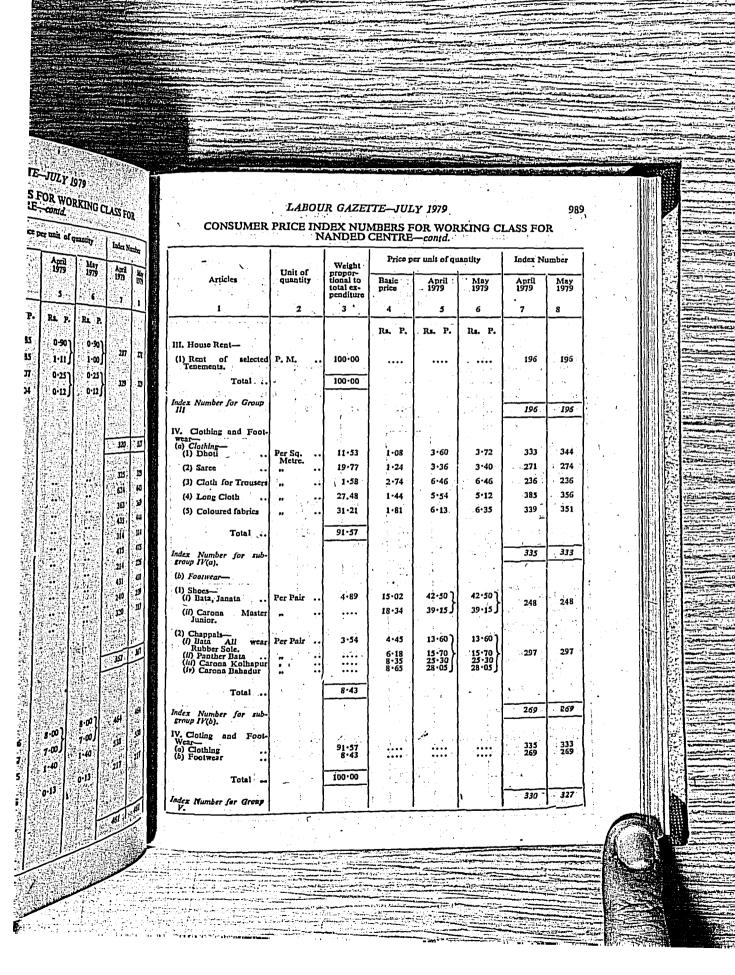
### LABOUR GAZETTE—JULY 1979

# CONSUMER PRICE INDEX NUMBERS FOR WORKING CLASS FOR NANDED CENTRE—contd.

		Weight	Price p	er unit of qu	antity	Index No	mber
Articles	Unit of quantity	propor- tional to total expenditure	Basic price	April 1979	May 1979	April 1979	May 1979
1	2	3 :	4	5	6	7	8
(f) Aererages— (l) Tea leaf—			Rs. P.	Rs. P.	Rs. P.		
(i) Brooks Bond	Packet of	1.13	0.35	0٠90 ح	0.90	287	271
(ii) Lipton (2) Hot drink—	**		0.35	1-11∫	1.00		
(I) Chalu Chaha	Per Cup	4.49	0.07	0.25	0.25	329	329
(II) Canteen tea			0.04	0.12	ر 0٠12		
Total		5.62				1	
	,		•	1	:		
Index Number Sub- group I(f).					* .	320	317
I. Food Group— (a) Cereals and Cereal Products.		53-29	••		••	325	329
(b) Pulses and Pulse Products		8-64	••			624	643
(c) Oils and Fats		4.84	••	[	••	363	369
(d) Mutton, Fish and Eggs.		6-23		{	••	435	444
(e) Milk and Milk		4.83	!		••	314	314
() Condiments and Spices.		7-12		· )	••	475	475
table Products.		4-29		}	••	214	226
(h) Fruits and Fruit Products.		0.87		]	••	431	. 431
(i) Sugar, Honey and Releated Products.	.;	4.27	••		••	240	239
(ii) Beverages		5.62			••	320	317
Total		100.00		•	٠		
Index Number for food Group I		]	. ]	·		362	367
}		]	· ]				
IL Fuel and Light-		}			. )		
(1) Firewood and Chips (1) Dhawda (old)	20 kgs.	80.76	1.66	9.00		,	
(II) Gaheri		80.76	1.57	8.00	8.00	464	464
(2) Kerosene— (1) Rock oil white in colour.	Per litre	13 - 99	0.26	7·00 J	7·00 J	538	538
(3) Match Box— (1) Wimeo, Horse Brand,	Per Box (50 sticks).	5-25	: 0.06	0.13	0.13	217	217
Total		100.00		•	•		
Index Number for Group 11			1		. }	461	461

LABC CONSUMER PRICE 1

COMP	
Articles	Unit quant
1	
II. House Rent— (() Rent of selected Tenements.  Total	P. M.
m Callin and Frank	
N. Cothing and Foot- Filt (1) Clothing (1) Chord (2) Stree (3) Cloth for Trousers (4) Long Cloth (5) Coloured fabrics  Total  List Number for sub- prop IV(a). (5) Footwear (6) Bats, Janata (6) Carona Master (7) Carona Master (8) Carona Master	Per S Met "
(2) Chappals— (3) Rata All wear (4) Rober Sole (5) Parther Bean (42) Carona Kolhappu (5) Carona Hahadur	
Total  kits Number for sub trop IV(b).  N. Coling and Foot war. (a) Cothing (b) Footwar  Total	
bates Mumber for Group	•



990

# CONSUMER PRICE INDEX NUMBERS FOR WORKING CLASS FOR NANDED CENTRE—contd.

		Weight	Price p	er unit of qu	antity	. Index Nu	mber
Articles	Unit of quantity	propor- tional to total expenditure	Basic price	April 1979	May 1979	April 1979	May 1979
1	2	3	. 4	5	. 6	7	8
V. Miscellaneous— (a) Pan supari—			Rs. P.	Rs. P.	Rs. P.		
(1) Pan leaf— (1) Local (medium) (11) Local (inferior)	Bundle of 25 leaves	2.83	0·07 0·04	0.25	0.25	429	429
(2) Pan finished without	er Vida	6.61	0.04	0.15	0.15	375	375
masala. (3) Supari Manglori	50 gms	. 4.22	0.41	0-75	0.79	183	193
Total	30 gms	13.66		0,3			
Index Number for Sub		, ,				327	330
(b) Tobacco and Tobacco			ŀ				11
Products— (1) Bidi Kalilakali	Bundle of 25 Bidies.	9.00	0.13	0.45	0.45	346	346
(2) Cigarettes— (1) Golkonda	Packet of	6-34	0.10	0.65)	0.65]		
	10 Cign- rettes.		1	· · · · · · · · · · · · · · · · · · ·	, <u>,                                  </u>	671	671
. (II) Charminar			0.13	0.90	0.90		
(3) Jarda Lal Dadhi Brand.	Packet of	1-63	0.14	0.30	0.30	214	214
Total	25 gms.	16.97			. ,		
					•	٠	
Index Number for Sub- group V(b).						455	455
(c) Household Utilities-				1	. [		
(1) Utensils Brass— Lota, Pune	кв	1•90	7-80	35-00	35.00	449	449
(2) Utensils Aluminium Baghuna without	100 gms.	0-69	0.90	2.80	2.80	311	311
p.					'		
. Total		2.59				1 1 1	
Index Number for Sub- group V (c).		-		1		412	412
(d) Washing soap-			·		. [		
(1) Laundry ordinary washing and ironing.	Per shirt	3.74	0.12	0.25	0.25	208	208
(2) Washing soap Shama	Per cake	6.52	0.25	0.25	0.25	100	100
Total		10.26		. 5	.,	****	: · .
Index Number for Sub-				]			-
group V(d).		}	ł	1		139	139

LABOU

CONSUMER PRICE IN N

Articles	Unit of quantity
(i) Medical Care— (ii) Patent Medicino— (i) Anacin (ii) Aspro (iii) Zinda Tilasmath (2) Mixture. Doctor's daily Mixture.	1
	1
lides Number for sub group V(e). (1) Personal Care—	
(I) Hair Oil— (I) Tata Co. Coconu Oil. (I) Barber charges— (I) Hair cut with shaw (II) Hair cut (III) Shave	Adult
(3) Toilet soap— (1) Hamam	Cake
(II) 6 Morning]	l 10 blac
C Blotting]	2 pkts. blades
Total	
Index Number for su	
(s) Education and Rec	7.7.
(i) School fees for V Standard. (2) School Books (3) Marathi Vach Mala. (ii) Subodh C.	III Per st
(i) Marathi Vach	Per col
(ii) Subodh Ganit	
Total	" "
Index Number for z	ub-
Amusement_	and
Lower Class	Full t
Total	
Index Number for	sub-
	1

R GAZEITE-JULY 1979 MBERS FOR WORKING CLAST FOR CENTRE—cont. LABOUR GAZETTE—JULY 1979 991 CONSUMER PRICE INDEX NUMBERS FOR WORKING CLASS FOR NANDED CENTRE—contd. Price per unit of quantity Weight Price per unit of quantity Index Number propor-tional to total ex-penditure Basic : Articles Unit of May 1979 Ard 1577 Basic Price April 1979 May 1979 April 1979 May 1979 3 4 · 5 \$ 6 7 8 Rs. P. Rs. P. Rt. P. (e) Medical Care— (l) Patent Medicino— (l) Anacin (ii) Aspro (iii) Zinda Tilasmath Rs. P. Re. P. Rt. P. 2 Tablets 9 36 0·13 0·10 0·37 161 161 0.07 0.25 0.25 Bottle Ø 0 (2) Mixture, Doctor's daily Mixture. Per day 0.04 0.20 0.20 5.47 0.62 0.83 0.83 134 134 173 0.15 0.13 0.04 Total . 14-83 ID. đ 0.75 0.79 0.41 Index Number for sub-151 151 (f) Personal Care-13 17 (1) Hair Oil—
(1) Tata Co. Coconut Oil.
(2) Barber charges—
(1) Hair cut with shave (1) Hair cut (11) Shave 381 Small bottle 4-20 1.34 5-10 5-10 381 316 0·41 0·31 0·14 1.75 1.25 0.50 Adult 7.20 0.45 396 396 0.45 0.13 (3) Toilet soap— (1) Hamam (4) Lifebuoy (4) Blades— (1) Bharat 0.65 0.65 £1 0.10 1.93 1.50 1.50 671 Cake 0.48 297 297 0.07 0.47 1٠25 ٦ 1.25 Packet of 10 blades, 2 pkts, of blades can 0.90 0.90 266 266 214 0.13 (II) 6 Morning) 0.54 0.30 0.30 0.14 Total . 13-40 Ø : 433 376 376 Index Number for sub-group V(f). (g) Education and Read 7.00 7:00 327 327 3.30 2.14 W 0.75 2.05 2.057 35.00 216 209 7.80 1.00 1.10 0.69 2.80 2.80 6.73 Total . 0.90 257 271 Index Number for subgroup V(g). (h) Recreation Amusement— (l) Cinema— Lower Class

6.62

6.62

Full ticket.

Total .

Index Number for subgroup V(h).

0.25

0.25

0.25

0.25

0.12

0.25

100

0.30

267

267

267

267

0.80

0.80

992

# CONSUMER PRICE INDEX NUMBERS FOR WORKING CLASS FOR NANDED CENTRE—contd.

		Weight propor-	Price per	r unit of qui	intity	Index Nu	mber
Articles	Units of quantity	tional to total ex- penditure	Basic Price	April 1979	May 1979	. April 1979	May 1979
1	2	3	4. ;	5.	6	7	8
,		•	Rs. P.	Rs. P.	Rs. P.		
(I) Transport and Com- munications—			`				
(1) Rail— (1) Fare for III Class 50 km.	Per Adult	7-94	1.04	2.25	2.25	216	216
(ii) Bus—S.T.Bus fare for 20 miles.	Ticket.	3-14	1.00	2.15	2.15	215	215
(2) Postage— (1) Card	Single	0.57	0.05	0.15	0.12.5	261	261
(ii) M.O.Charges for Rs. 30	Rs. 30	••••	0.45	1.00	1.00		
(3) Rickshaw Fare for 2 miles.	One Passen- ger.	3-29	0.22	0.75	0.75	341 .	341
Total		14.94					1 .
10mi	:	14.94					
Index Number for Sub-		:.	<i>:</i> ,			245	245
V. Miscellaneous-			••••	::		-	
(a) Pansupari		13.66	••••	••••	••••	327	330
(b) Tobacco and Tobacco Products.		16.97	****	••••	••••	455	455
(e) Household Utilitles		2.59	••••	••••	****	412	412
(d) Washing soap		10.26	••••	••••	••••	139	139
(e) Medical care		14.83	••••	••••	••••	151	151
(f) Personal care		13-40	••••	••••	••••	376	376
(g) Education and Read- ing.		6.73	••••	••••	••••	267	271
(h) Recreation and Amusement.	:	6.62		••••	••••	267	267
(f) Transport and Com- munication.	:	14-94	••••	••••	••••	245	245
Total		100.00				•	
							· .
Index Number for Group V						292	292

LABOUR

AURANGABAD

153-A rise of 2 points.

In May 1979, the Consum-Aurangabad Centre, with be was 353 being 2 points I index relates to the standard pring survey at Aurangaba

The index number for the parise in the average price hand oil, dry chillies, to number of seasonal veget

The index number for the the index number for he items.

The index number for steady at 366.

The index number for 1 10280 due to a rise in the

CONSUMER PF

(Averag

Groups

Food
Fuel and Light
Housing
Clothing and Footy
Miscellaneous

Consumer Pric

Poetails regarding scope pages 1130 to 1134 of Marc Note.—To obtain the equing new index pumber of the 122.

### AURANGABAD

ZETYE JULY 1979

MBERS FOR WORKING CLASS FOR

Index Name

215

215

261 121

141

327

10

455 45

412 413

Price per unit of quanty

April 1979

5

Rs. P.

2.25

2.15

1.00

0.75

May 1979

2.25

0.15

1.00

0.75

Basic Price

RL P

1.01

1.00

0.05

0-45

0.22

353-A rise of 2 points,

In May 1979, the Consumer Price Index Number for Working Class for the Aurangabad Centre, with base year January to December 1961 equal to 100 was 353 being 2 points higher than that in the preceding month. The index relates to the standard of life ascertained during the year 1958-59 family living survey at Aurangabad Centre.

The index number for the food group has increased by 3 points to 374 due to a rise in the average prices of rice, wheat, turdal, moongdal, groundnut oil, karad oil, dry chillies, tamarind, brinjals, tomatoes, gur and in the index number of seasonal vegetables.

The index number for the fuel and light group has remained steady at 401.

The index number for housing has remained steady at 266 being six monthly items.

The index number for the clothing and footwear group has remained steady at 366.

The index number for the miscellaneous group has increased by 2 points to 280 due to a rise in the average prices of panleaf, hair oil and lifebuoy soap

## CONSUMER PRICE INDEX NUMBERS FOR WORKING CLASS FOR AURANGABAD CENTRE

(Average prices for the calendar year 1961=100)

	Weight	Group Ind	ex Number
Groups	proportional to total expenditure	April 1979	May 1979
I. Food II. Fuel and Light III. Housing IV. Clothing and Footwear V. Miscellaneous	60·72 7·50 8·87 9·29 13·62	371 401 266 366 278	374 401 266 366 280
Total:	100.00		
Consumer Price Index Number	••••	351	353

<sup>\*</sup>Details regarding scope and method of compilation of the index will be found on pages 1130 to 1134 of March 1966 issue of Labour Gazette.

Ra 4824-5

Note.—To obtain the equivalent old index number on base August 1943 to July 1944=100, the new index number on base 1961=100 should be multiplied by the linking factor viz. 2.22.

# CONSUMER PRICE INDEX NUMBERS FOR WORKING CLASS FOR AURANGABAD CENTRE—contd.

A salal-	: 77=ia =#	Weight proportio-	Price	per unit of	quantity	Index N	lumber
Articles	Unit of quantity	expenditure total nal to	Basic Price	April 1979	May 1979	April 1979	May 1979
1.	2	3.	4	5	6	7	8
I. Food Group—		•, •	Rs. P.	Rs. P.	Rs. P.		. ().
(a) Cereals and Cereal	•	·	••			er sek	
Products— (1) Rice (2) Wheat (3) Iowar (4) Grinding charges	Kg.	5·40 10·12 30·33 2·35	0·69 0·42 0·38 0·02	2.18 1.54 1.24 0.10	2:21 1:56 1:24 0:10	316 367 326 500	320 371 - 326 500
for cereals. Total		48.20				ta dia	• 61.
Mise wy vagyo e ba	di*			25.22	តែម ១ <b>៤</b>	oj. 174.	. : :
Index Number sub-group				4.		342	344
(b) Pulses and Pulse Products—	41, 50 ° 914 		parte de de		*. 116.11		11 1 11 11.1
(1) Turdal, without husk.	Kg.	3.96	0.70	4.95	4.98	707	771
(2) Gramdal, Katori (3) Moongdal, without husk.		2.05	0·60 0·71	2:78 3:01	2.75 5.28	463 706	744 744
(4) Masurdal Thick grain.		0.74	0.64	3.32	3-43	523	536
Total	el pet	7.86					÷.
Index Number sub-group						626	633
(c) Oils and Fats—	Ltr.	2:00	1.07	3.60	3.72	336	348
Whitish, (2) Karad Oli (3) Vanaspati Daida	Ks. (loose)	3·49 0·48	1:11	3.53 5.64	3·58 5·66	318 317	323 358
Total		5.97				Second Las Streets Second Sett	.1
Index Number sub-group					6-11 s	327	333
(d) Mutton Fish and						_	( J
(1) Mutton, Goat meat (2) Fish (dry)— (a) Bombil	i Kg. Kg.	1 4-70	1.26	5.75	5.75	456	456
(b) Zinga (c) Nathmi		0·24 	2·90 2·13 1·93	10·00 6·00 10·00	10·00 6·00 9·33	382	370
Totul		4.94				onen er H Hillione	
Index Number sub-group	, i				Alt per son	153	452

•	
Articles	Unit of quantity
1 -	2
(c) Mük and Milk Pro- ecti- Mäk- (Buffalo Milk)  Total  Index Number sub-group	200 ml.
(i) Condiments and Sphere— (i) Sall— White (2) Turnerie— Whole (3) Chillies (dry)— Superior quality (3) Tamarind (3) Mixed spices— Bowar (6) Ira— Think Blackish (gray)	Kg
Total .  lidex Number sub-grou (f) Vegetables and Vegetable Products— (I) Potatoes— Medium . (3) Onions— Red (3) Brinjals—	l l
Medium (4) Tomaloes— (1) Red	·- ikg.
(2) Green (5) Gautic— Medium Other Veretables— Varieties available in the month of April 1979—	50 gms.
(ii) Dilpasand Varieties available the month of Marie 1979	·· ł kg.
(f) Dilpasand (f) Pumkin	i kg.
I(2), Number seb-gre	40
Ra 4824-6	

				The supplier of the supplier o			77				- CATALIA
Y 19 WORI	79 KING CI	-ASS Fo	R	CONSUMER I	RICE DID	OUR GAZ EX NUD ALIGARA	Bers F	OR WOR	KING C	LASS FO	9 <u>9</u> DR
nit of c	inactity .	Index )	langer	Arneles	Cast of quantry	Weight propos- sional to	Price p	ट फांर भी व	antity	Index 1	Number
979 5	May 1979	April 1979	May 1875	1	2	detal ex-	Basic price 4	Aprill 1979 5	May 1979 6	April 1979 7	May 1979 8
e.P.	Rs.P.	*: <b>7</b>		(a) Mile and Stile For			Rs. P.	Rs. P.	Rr. P.		
i Islanda		34.55		Milk— (Buffalo Milk)	moet	6-63	9-16	υ· <b>.</b> ≤0	บารอ	312	312
.18 •54	2:21 1:56	316	四三四	Total		6-65					
·24 ·10	1·24 0·10	367 326 500	22	Index Number sub-group						312	312
ì				(f) Condiments and			′				
i	(111)	3 <b>7 75</b>		Spices— (1) Salt— White	KE	0-35	0-11	0.34	·· 0·31	309	282
		3/17	14	(1) Tarmerie— Whols (3) Chillies (dry)—	250 gzzs	0.31	C-34	2•26	2-14	665	629
11.2	11.0(11.8)	1965	2,5	Superior quality	ike	4·62 0·43	0-90 0-49	4·43 2·04	4·50 2·19	492 416	500 447
.95	4.98	207	111	(5) Mized spices— Bojwar (6) Jirs—	250 gms	-1-50	0-42	2.48	2.20	590	595 664
	3.31	163 706	158 144	Thick Blackish (gray)	~	0-30	0.69	4.89	4.58	709	504
-78 -01	5·23 5·43	523	536	Total	1	7-83			-	517	520
35				Index Number sub-group							
	312 312			(2) Vegetables and Veget-							·
		625	OJ	(1) Potatoes— Medium	iks	1:35	0.30	0.77	0.48	257**	160 236
				(1) Dilpial	Kg.	1.06	0·25 0·24	0·61 0·59	0.59	244 246	271
	13.72	136	如即	Medium (4) Tomajoss— (1) Red	ike.	0.48	0.28	0.66]	0٠98٦		350
·60	7.0	115	III	(2) Green			0-18	}	}	236	
53	3.66	-		(5) Clarlic— Medium	50 gms	0.68	0.06	0.15	0.20	317	333
		To the state of th		Other Vegetables— Varioties available in the		,	1	- 1			
				Month of April 1979—			0-25	0.63		•07	••••
		731	اابنها	(I) Dhend)	4 kg,	1.80	0·35 0·28	8.63	••••	197	
341			136	Varieties available in			1 1 1 1 1 1 1 1 1 1 1 1 1 1 1 1 1 1 1	- 1	: (1)		
		456	1332	the month of May 1979— (f) Dilpasand (f) Punkin	jåkg. ••∣		0·28 0·17		0.70}	•••	250
75	5.75 M1		110	(//) Puthkla	,	••••					,
888	10.00]			Total		6.01	ł				
971	9.2.			Inden Number sub-group						240	249

# CONSUMER PRICE INDEX NUMBERS FOR WORKING CLASS FOR AURANGABAD CENTRE—contd.

Articles	Unit of	Weight Propor-	Price p	er unit of qu	iantity	Index N	umber
	Quantity	tional to total expenditure	Basic Price	April 1979	May 1979	April 1979	May 1979
1	2	3 1	4	5	6	7	8
(h) Fruits and fro	dt .		Rs. P.	Rs. P.	Rs. P.		
Products— Banana— Medium	Doz	1-14	0.32	1-41	1+43	441	447
Total .	<b></b>  .	1 • 14					
ndex Number sub-gro 1 (h).	(P					441	467
l) Sugar, Honey a Related Product—	nd .						;
(1) Sugar— Medium	. Kg	3-45	1-17	2.58	2.56	- 221	219
(2) Gur— Superior		1-81	0•46	1 • 58	1.65	343	359
Total	i	5-26					
ndex Number sub-gro	1 1				. :	263	267
I(I) D. Beverages—	"	, ,					
Tea leaf— Brooke Bond	50 gms	1.86	0-41	1.06	1.02	259	249
(2) Prepared Tea— Chalu Chaha	Cup of 31	4.28	0.08	0.30	0.30	375	375
Total		6.14					. "
ndex Number sub-gro	up			:		340	337
1(1).	7						
food Group—  (a) Cereals and cere  products.	a1 · · · ·	48+20		• • • • •	••••	342	344
(b) Pulses and pul products.	se ····	7.86		••••		626	633
(-) On	•}	5-97	••••	••••	.,,,,	327	334
(d) Mutton, fish as	ıd	4-94	••••	••••	••••	453	452
(e) Milk and Mi products.	ik	6-65	· ·	••••	••••	312	312
(f) Condiments a:	ıd ····	7.83	••••	••••		517	520
(g) Vegetables as vegetable products.	ıd ····	6.01	••••	••••		240	249
(h) Fruits and free products.		1.14	••••	••••		441	447
related products.	ıd ····	5 • 26	. ****	: • • • •		263	267
(I) Beverages	•••••	6-14	****	••••		340	337
Total		100.00		•	# 12		
ndex Number-Food	1		ائمر سام ان ا				
Group I.	1					371	374

### LABOUR GAZ CONSUMER PRICE INDEX NU AURANGABA

COMPA	AUM	
Articles	Unit of Quantity	Weight propor- tional to tota expendit
. 1	2	3
I. Fuel and Light— (I) Firewood and chipa (I) Mixture	37 kgs.	81.8
(ii) Babhool	"	
(2) Kerosena Ordinary	1 Litre	12.4
(1) Match Box Wimes Horse Brand.	Box of 50 Sticks.	5.7
Total .		100·C
alex Number Group 11 .		
Il. Housing—  Rest—  House rent for selecte tenements.	d P. M	. 100-
Total .		100-
letez Number Group 111		
IV. Clothing and Foo	2-	
(1) Dhoti 8.2 milesth and 119 to 13	Per sq. metre.	6
length and 102 to 1	52 "	31
(3) Coth for trousers to 97 cms, width. (4) Long cloth 89 to cms, width (5) Coloured fabric 67 69 cms, width.	89 .,	1 2
() Colombia 89 to	97	. 3e
69 cms. width.	to	111
Fotal	.1.	
lidex Number sub-gro	200	9
Shootwear-	الإد.	1
V) Data Co	Per pair	
(ii) Flex Co.	, pair	1
Total		
lv (b), number sub-gr	2011	-
	опр	

ITE-JULY 1979

MBERS FOR WORKING CLASS FOR
CENTRE—conud.

Index Namber

April 1979

1

41

× 411. 46

259

337 153

Rs. P.

1.43

2:56

1.65

1.02

0.30

Price per unit of quantity

April 1979

Rt. P.

1.41

2:55

Basic Price

4

Rs. P.

0.32

1.17

0.41

0-08

LABOUR GAZETTE—JULY 1979

997

## CONSUMER PRICE INDEX NUMBERS FOR WORKING CLASS FOR AURANGABAD CENTRE—contd.

/ Articles	Unit of	Unit of Unit of Quantity Unit of Quantity Unit of Quantity Price per unit of quantity tional			per unit of quantity Inde		ımber
Afficies	Quantity	to total expenditure	Basic Price	April 1979	May 1979	April 1979	May 1979
. 1	2	. 3	4	5	6	7	8
			Ra, P.	Rs. P.	R1, P.		
II. Fuel and Light— (I) Firewood and chips (I) Mixture	37 kgs.	81-82	2.87	10-40 ]	10-40 }	379	379
(ii) Babhool	#		2.80	11-10∫	11-10	, ,,,	. "
(2) Kerosene Ordinary	1 Litre	12-44	0.22	1.35	1•35	614	614
(3) Match Box Wimee Horse Brand,	Box of 50 Sticks.	5 • 74	0.06	0-15	0.15	250	250
1 4 4 4 5		100.00				100	
Total		100.00			٠ ا	•	
						101	401
Index Number Group II							<del></del>
III. Housing.			,				
Rent— House rent for selected tenements.	Р. М	100 • 00		••••	••••	266	266
Total		100.00					
				1: 1			266
Index Number Group 111	i					266	200
IV CI-IV		}					
IV. Clothing and Foot- wear. (1) Dhoti 8.2 mts.	Per sq.	6.04	1 • 07	3-81	3.81	356	356
length and 119 to 121 cms. width. (2) Saree 7.3 to 8.2 mts.	metre,	31 • 57	1 • 28	3+40	3•40	206	266
Cms midels 102 to 152		2.51	2.36	8 - 57	8:57	363	363
(3) Cloth for trousers 89	•	36.63	1.64	7.02	7.02	428	428
(4) Long cloth 89 to 97  Cms. width.  (5) Coloured fabric 67 to	•	18-17	1.86	8-11	8-11	476	-136
69 cms. width.	"	10.14	. 1				
Total		94.92					
					, i	369	369
Index Number sub-group IV (a).						<del></del>	
(b) Footween		1 1					
Shoes— (1) Bata Co.	Per pair	5.08	15-08	48-957	48-95 ]	299	299
(li) Flex Co.			19 - 22	52.20	52-50		
Total	}	5.08		-			<u> </u>
Index number sub-group						299	299
IV (b).				<u> </u>	<u> </u>	<u> </u>	

		Weight propor-	Priœ pe	r unit of qu	antity	Index	Number
Articles	Unit of Quantity	tional to total expenditure	Basic - Price	April 1979	May 1979	April 1979	May 1979
1	2	3	4	5	6	7	В
			Rs. P.	Rs. P.	Rs. P.		
<ol> <li>Clothing and Foot- wear—contd.</li> </ol>				. :		4.5	
(a) Clothing (b) Footwear	<b>.</b>	94·92 5·08	••••			369 299	369 299
Total		100.00		•			
Index Number Group IV			•			366	366
V. Miscellaneous-			.**	}		l	
(a) Pan-supari— (1) Pan leaf— Madras I	Bundle of	3.84	0+50	1.28	1.40	256	298
(2) Pan Finished— With Masala	100 leaves.	2.19	0.04	0.20	0.20	500	500
(3) Supari— Manglori	50 gms.	4.36	0.41	0.84	0.20	205	198
(4) Kntha— Kanpur	•••	1.78	0.72	4.00	3.75	556	521
Total		12.17	-				
						l	
Index Number Sub-group V(a).						325	331
(b) Tobacco and Tobacco	. ,						
(1) Bidi— Totapuri (2) Jarda—	Bundle of _25 bidles.	15.38	0.15	0.45	0.45	30a	300
Hazivazir	Packet of 25 cms.	3-18	0.19	0.40	0.40	211	211
l'otal .					••	vilii vit	
1 Cita	ļ	18.56	:			.e	4 *
Index Number Sub-group	Ì	·				705	285
V(b).	•			,		285	
(c) Household Utilities— Utensils Brass—	:	ł	,				
Lota (Poona Market)	Kg.	2.55	7.18	40-00	40.00	557	557
Total		2.55	•				
	·						
Index Number Sub-group V(c).	}	· j		,		557	557

LABO

CONSUMER PRICE INT.

`i	
Articles	Unit of Quantity
1	
d) Wathing Soop—  1) Laundry— Ordinary washing and froning of cotton shirt.  2) Washing Soap— Smilght	Per piece
Total .	
ndex Number Sub-group V (d).	p
(e) Medical care— (i) Patent Medicine Anacin (2) Mixture (Daily)	Two tablets Per da
Total	
Index Number Sub-gro	- 1
(1) Hair Oil Tata	Co. Smal
(2) Barber charges (1) Hair cut shave. (11) Haircut (111) Shave	with Adu
(3) Talling	::
(i) Lifebuoy (ii) Hamam (4) Blade Six mor	ning 2 p
Total	ning 2 p
Index Number Sub-8	
(R) Education	and
(1) School fees Sid. X. (2) School Prathamik (Govt Public	for F Books, I Benit, ation)
Index Number Sub	
(O,C,P.) P.	1

(G.C.P.) Ra 4824-7 (

ZETTE-JULY 1979 ERS FOR WORKING CLASS FOR CENTRE—cond LABOUR GAZETTE—JULY 1979 CONSUMER PRICE INDEX NUMBERS FOR WORKING CLASS FOR AURANGABAD CENTRE—contd. Price per unit of quantity Buic Weight April 1979 Price per unit of quanity Index Number May 1979 propor-tional to total expenditur April 1979 Unit of Quantity No. 4. Articles Basic Price April 1979 May 1979 April 1979 May 1979 ı 3 R. P. 7 8 Rs. P. Rs. P. Rs. P. Rs. P. (d) Washing Soap—
(1) Laundry—
Ordinary washing and ironing of cotton shirt.
(2) Washing Soap—
Sunlight 4.86 11.0 0.25 Per piece 0.25 227 369 299 Per Cake 9 • 27 0.42 1.30 1.31 310 Total \_ 14-13 Index Number Sub-group V (d). H 356 281 283 (e) Aledical care— (l) Patent Medicine Anacin (2) Mixture (Daily) . 0-15 125 0.15 4.67 0.12 0.68 1.50 1.50 221 221 7.61 256 2 1.28 0.50 12.28 Total SI 500 0.20 0.20 0.04 Index Number Sub-group V(e). J# 205 134 0.81 0.84 0.41 IJ 556 3.75 4-00 (1) Personal Case— (1) Hair Oil Tata Co. 0.72 388 1.30 5.20 5.82 5.05 (2) Barber charges—
(1) Hair cut with shave,
(11) Haircut
(11) Shave 0.50 1.75 1.75 8.70 Adult Ш u∙37 0•19 1·25 0·50 317 125 (3) Toilet Soap (1) Lifebuoy (11) Hamam 1:40 } 2.74 0·48 0·48 1.50 Per Cake 302 256 1.46 1.48 (4) Blade Six morning 0.33 0.57 0.45 111 0.15 Total 17.59 0.40 0.19 Index Number Sub-group 337 (g) Education Reading— 7.00 233 (1) School fees for Std. X. (2) School Books Prathamik Ganit, (Govt Publication) 7.00 1.90 3.01 Per Student for per month 169 0.62 1.05 1.33 3.23 40.00 Total

Index Number Sub-group V(g).

(o.c.p.) Ra 4824-7 (727-3-80)

227

312

125

184.

400

317

312

260

343

233

196

207

LABC LABOUR GAZETTE-JULY 1979 1000 500 CONSUMER PRICE INDEX NUMBERS FOR WORKING CLASS FOR GROUPS FOR SEVEN AURANGABAD CENTRE—contd. Price per unit of quantity Weight Index Number propor-tional of total expenditure Articles Unit of Quantity Basic Price April 1979 May 1979 April 1979 May 1979 6 4 7 3 5 1 2 3 Rs. P. Rs. P. Rs. P. (h) Recreation and Amuse STATEMENT SHOWING THE CONSUMER PRICE INDEX NUMBERS FOR WORKING CLASS BY ( CENTRES OF MAHARASHTRA STATE FOR THE MONTH OF MAY 1979. ent— Cinema Lowest class Full ticket. 0-44 1.05 239 6.90 1.05 239 6.90 Total Index Number Sub-group V(h). 239 239 (i) Transport and Com-munication-(1) Rail— Fare for 50 km. Full ticket 6-19 1.04 2•25 2.25 216 216 (2) Bus— S.T. fare for 30 miles 5-30 1.50 2.90 2.90 193 193 (3) Postago— (1) Post card 1-10 0.05 0 • 15 ر 0-15 261 261 (2) Money Order For Rs.30. 0.45 1.00 1.00 Total 12.59 Index Number Sub-group V(i). 211 211 V. Miscellaneous Group (a) Pansupari 12-17 331 325 (b) Tobacco and Tobacco Products. 18.56 285 285 (c) Household utilities 2.55 557 557 (d) Washing Soap 14-13 283 281 (e) Medical care 12-28 184 184 (f) Personal care . 17.59 343 337 (g) Education and Reading. 3.23 207 207 (h) Recreation and Amu sement. 6.90 239 239 .... (i) Transport and Communication. 12.59 211 211 Total 100.00 Index Number for Miscellaneous Group V. 278 280 Ra 4824—7a To the second second

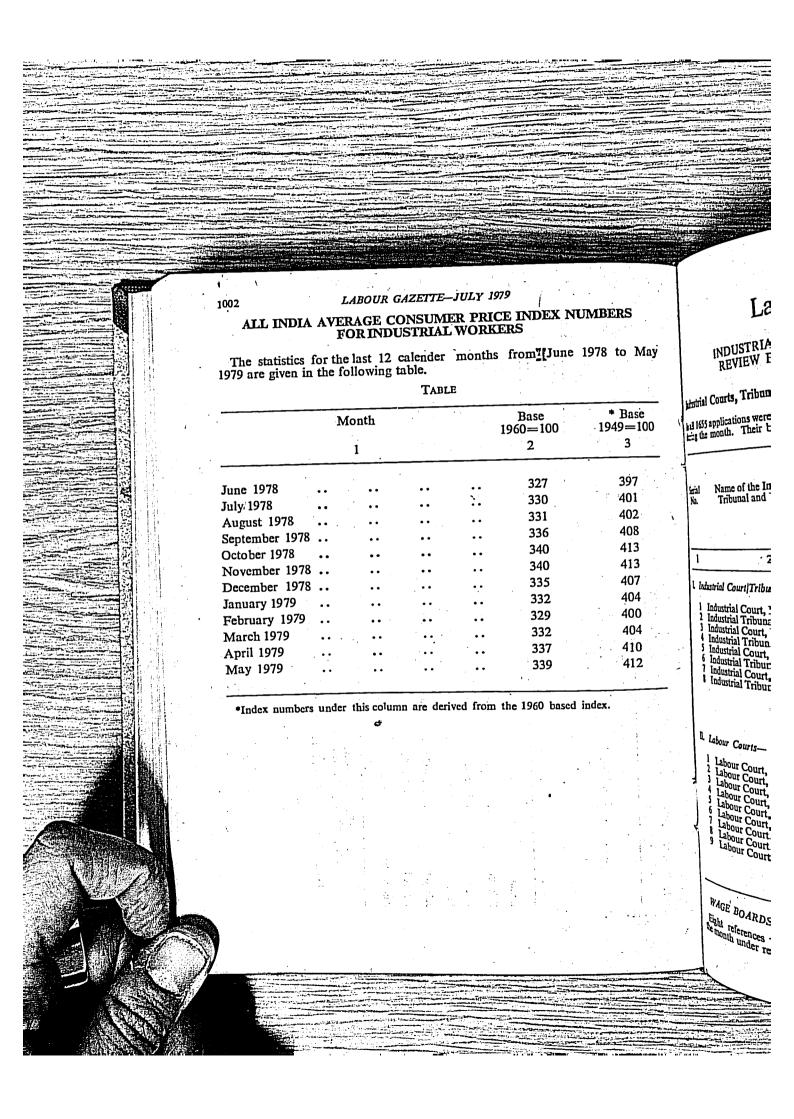
	10 B B 1 1 5 F	
B B B E	April 1979	OR WORKING
		8
	' <i>i</i>	<b>3</b>


### STATEMENT SHOWING THE CONSUMER PRICE INDEX NUMBERS FOR WORKING CLASS BY GROUPS FOR SEVEN CENTRES OF MAHARASHTRA STATE FOR THE MONTH OF MAY 1979.

Centre	Base Year	Food	Pan, supari, tobacco etc.	Fuel and light	Housing	Clothing, bedding and foot- wear	Mis- cellan- eous	Con- sumer Price Index Number	Equivalent old Index Number	Con- sumar Price Index Number	Equivalent old Index Number
1	2	3	4	5	6	7	8	Mny 1979 9	10	April 1979 11	12
Bombay	1960=100	351	383	433	153	358	280	335	1487	331	1470
Solapur	1960=100	361	350	. 424.	200	. 392	278	349	1333	347	1326
Nagpur	1960=100	355	329	366	187	409	248	333	1738	333	1733
Pune	1961=100	348	••••	407	130	363	259	321		319	
Jalgaon	1961=100	361	••••	420	158	340	277	337	1783	334	1767
Nanded	1961=100	367		461	196	327	292	348	853	345	845
Aurangabad	1961=100	, 374	,,	401	; 266	366	280	: 353	784	351	779

Note.—For arriving at the equivalent old index numbers the new index numbers may be multiplied by the linking factors mentioned against the respective centres as follows:—

BOMBAY: 4.44; SOLAPUR: 3.82; NAGPUR: 5.22; JALGAON: 5.29; NANDED: 2.45; AURANGABAD: 2.22,





#### Conciliation

An analysis of disputes handled by the Conciliation machinery in the State during, January 1979 under various Acts is given below:—

(a) Cause-wise analysis of the cases received during the month-

Act	٠.	Issues relating to pay,allowances and bonus	Employment, leave, hours of work and Miscellaneous causes	Total
(1) Industrial Disputes Act, 1947 (2) Bombay Industrial Relations Act, 1946 (3) Bombay Industrial Relations (Extension and Amendment) Act, 1964.	-:	121 28 	313 13	434
Total		149	326	475

(b) Result-wise analysis of the cases dealt with during the month—

Act	Pending at the begin- ing of the month	No. of cases received during the	Settled amicably	Ended in failure	With- drawn or not pursued by parties	Closed	Total (4 to 7)	Pending at the end of the month
1	2	month 3	4	5	. 6	7	8	9
L.D.Acr, 1947 B.I.R. Act, 1946 B.I.R. (Ext. and Amdt.) Act, 1964	47	434 41	65 8 ••	122 12 ••	- 41 16	308 49	536 85	1421 118 47
Total	1732	475	73	134	57	357	621	1586

Industry-wise and District-wise analysis of the cases received during the month under Bombay Industrial Relations. Act, 1946 and Bombay Industrial Relations (Extension and Amendment) Act, 1964 are given below:—

Act · 1	Cotton Textile 2	Silk Textile	Press	Textile Process- ing 5	Hosiery 6	Banking 7	Sugar 8	Misc.	Trans- port 10	Total
B.I.R.Act, 1946	23	6	1	2	'1	2	2	3	1	41

Act 1	Textile Industry 2	Paper Industry 3	Chemical Industry 4	Elec- tricity 6	Banking	Chemical Engl- neering 8	Local	Other Misc. 10	Total 11
B.I.R.(Extension and Amendment) Act, 1964.		 		 		••	•	•	

District-wise analysis is given below:-

Act 1	Bombay 2	Punc 3	Nashik 4	Solapur 5	Auranga- bad 6	Kolha- pur 7	Nagpur 8	Akola 9	otal 10
B.I.R.Act, 1946	12	2	2	4	4	3	7	7	41

Act	Amravati	Nagpur	Wardha	Chanda	Akola	Buldhana	Total
B.I.R. (Extension and						<u>·</u>	
Amendment) Act, 1964.				••	••	••	

Registration of Agreements, Settlements, Awades, etc.

INDUSTRIA

No. of Disputes
No. of Workers involve

No. of Man-days lost Industry-wise classifi

Name of the Industry
Group

Textile

Engineering

Chemical

Miscellaneous . April 1979

March 1979

10 of the dispute issues. 3 related no dispute on "leav to other causes.

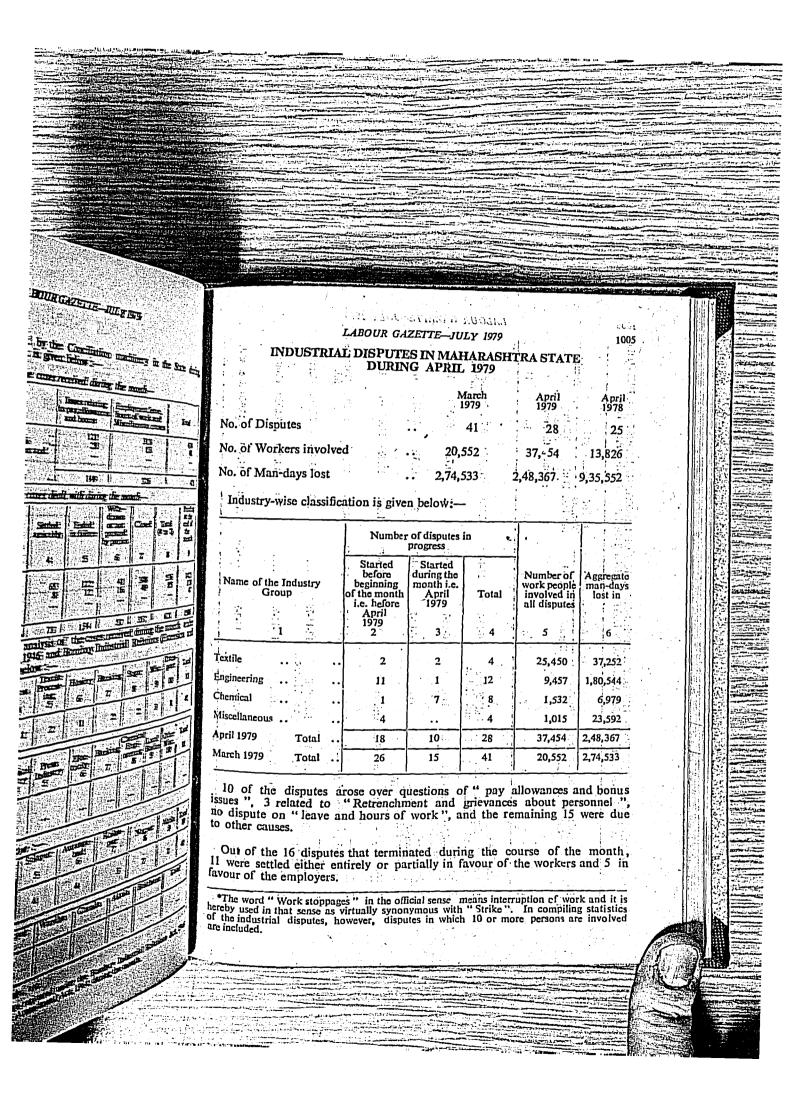
Total

Total

Out of the 16 displayour of the employ

The word "Work steen bereby used in that sense of the industrial disputational disputations of the included."

Agreements, Settlements and Awards were registered under the Bombay Industrial Relations Act, 1946 and Bombay Industrial Relations (Extension and Amendment) Act, 1964, during the month.



۰	•
•	۰,
>	<
	_

Serial	Name of the	Sector	S/L	Reason -	Date of work-	stoppages	No. of		ıys lost	- t.
No.	Concern	Beelor	3/1	Keason -	Began	Ended	Workers- Involved		Till the close of the month	· Result
1	2	3	4	5	6	7	. 8	9	10	11
Ва	nıbay—						4			
	e Premier Auto- mobiles Ltd., Kurla		S/L	Indiscipline and Violence	16-12-78	25-4-79	6,130	1,16,169	6,72,020	Compro- mised.
Th	<i>ane—</i> le Premier Auto- mobiles Ltd.	Pyt.	S/L	Do.	16-12-78	14-4-79	97	10,726	99,588	Do.
Th	<i>mbay</i> — e Premier Auto- nobiles Ltd., Wadala		S/L	Do.	16-12-78	25-4-79	740	15,519	82,842	Do.
	nc— loskar Paeumatic Co.	Pvt.	S/L	Others	9-1-79	11-4-79	1,400	11,200	11,06,000	Do.
5 <i>Bot</i> 14	nbay— Units of Textile	Pvt.	<b>s</b> -	Wages	16-4-79	17-4-79	18,298	18,298	18,298	
6 Bor	nbay—			•						ful.
	lden Chemicals Pvt. Ltd.	Pvt.	L	Indiscipline and Violence	12-11-78	••••	533	13,858	77,818	Conted.
Ind	ine— ian Aluminimum Co. Ltd.	Pvt.	L	Do.	14-11-78	••••	510	13,260	<b>72,</b> 930	Conted.
8 Na	nded-						·			
Na	nded Textile Mills	Pub.	S	Wages	14-2-79	4-4-79	3,078	11,873	1,25,240	Successivi.

Some Insured Persons tem diseases etc., requirbenefit called Extended Rs. 7,56,695.03 paid tow During the month 312 way of Maternity Benefit received was 3,72,820 du During the month a Sickness Benefit to 150 In allon for Family Planni: During the month Con amounting to Rs. 73,050 For recovery of arear had to be initiated in 4 During the month Fur was paid.

BENEFITS UP INSURANCE N. LABO

The Employees' State In of Maharashtra and provice of Maharashtra and provice comployment injury, Sicknessing two ways, namely by in two ways, namely by

Comparatively, fewer 1 afairly large number need 1979, 1,19,123 claims wer paid out as Sickness Bene

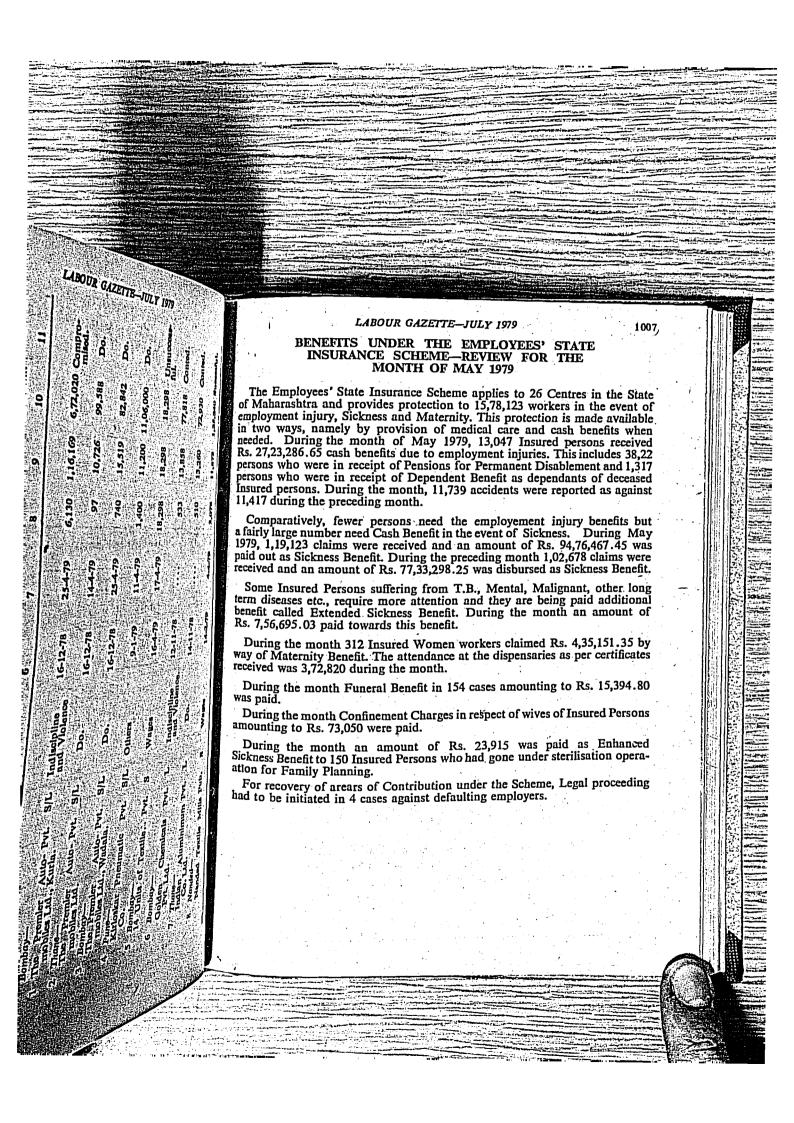
wer

recived and an amount

persons who were in receip persons who were in receip insured persons. During the 11,417 during the precedin

neded. During the mont 8, 27,23,286.65 cash bene

two ways, eeded. Duri





en de la companya de Have you seen the latest copy?

Why not ask for a free specimen copy?

## COMMERCE

THE PREMIER FINANCIAL WEEKLY OF INDIA

Editor: VADILAL DAGLI

Annual Subscription: Rs. 85 Half Year: Rs. 50

Students and Teachers are enrolled at introductory offer rate of Rs. 60 per year

Send enquiries to:

# Commerce (1935) Ltd.

Manek Mahal, 6th floor, 90, Veer Nariman Road, Churchgate, Bombay 400 020 Telephone: 253505

An indispensable Journal

PART I : Articles o PART II : Acts, Ru Tamilnad

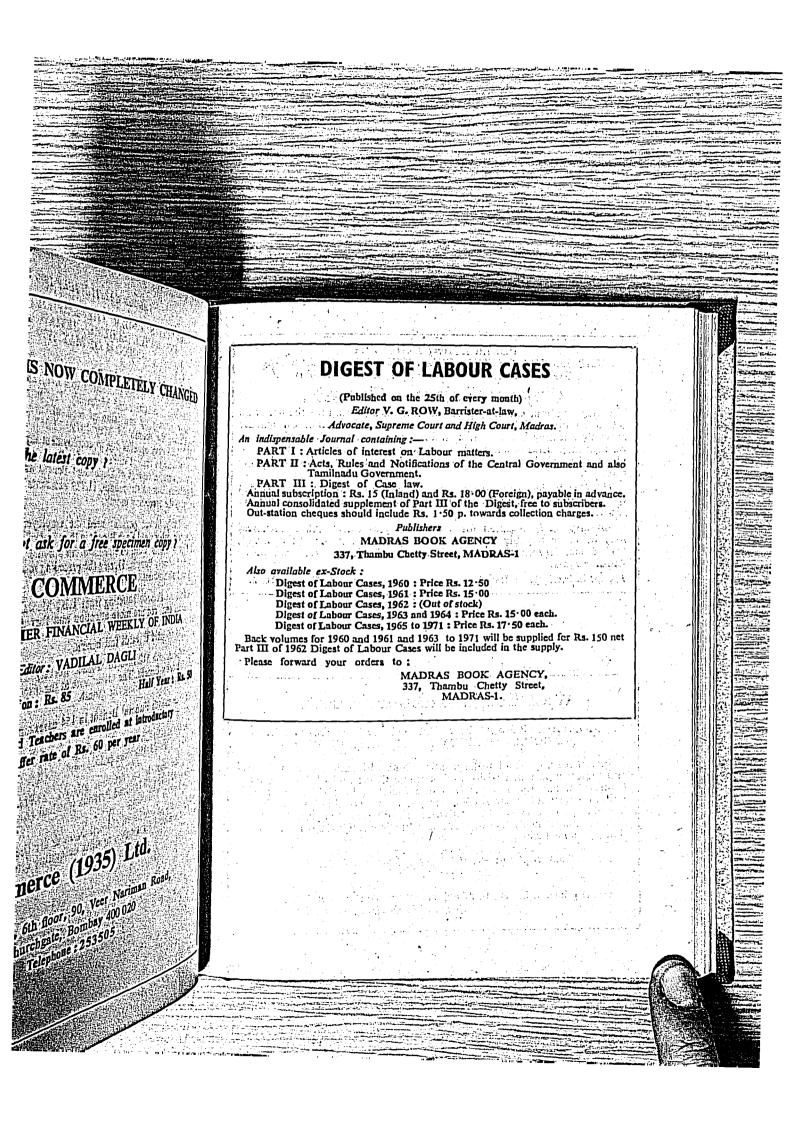
PART III : Digest Annual subscription: Annual consolidated s Out-station cheques al

Also available ex-Stc Digest of Labo - Digest of Labo

Digest of Labo Digest of Labo

Digest of Labo Back volumes for 19

Part III of 1962 Diges' Please forward yo





Gujarat Labour Gazette

Gujarat Labour Gazette, issued monthly, is a journal for the use of all interested in obtaining prompt and accurate information on matters specially affecting labour. It contains statistical and other information on consumer price index numbers for working class, industrial disputes, absenteeism, trade unions, glimpses of industrial awards, labour legislation, etc.

The Gazette has a reporting section in which important cases decided by Industrial Court, Industrial Tribunals and Gujarat High Court are reported.

Subscription is accepted for a calendar year only. All remittances may be made payable to the Commissioner of Labour, Ahmedabad, 'B' Block, 5th/6th Floor, Multi-Storeyed Building, Lal Darwaza, Ahmedabad-1.

Annual Subscription: Rs. 10.

Single Copy: Re. 1.

MAHARASI

Issu

The Manarashtra S containing among of the Bombay Sales T: Supreme Court, var Tribunals, Sales Tax tions of both Cent enactments, as also enrolled, and a list o

Obtainable from :—
(1) Government Boundstic Hote Cinema, Cola Bombay 400 0

#### West Bengal Labour Gazette

MONTHLY PUBLICATION OF THE DEPARTMENT OF ... LABOUR GOVERNMENT OF WEST BENGAL

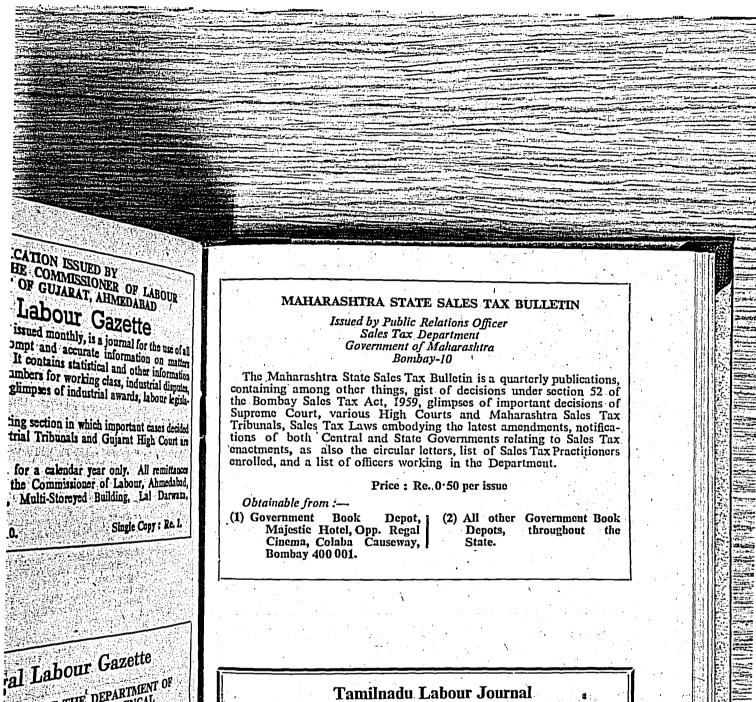
Special features—Labour Legislations and notifications—both Central and State; important decisions of Supreme Court and of various High Courts; summaries of awards of the State, Industrial Tribunal and Labour Courts; Labour Intelligence; notes on conciliations, collective bargaining, reports on the activities of different Directorates under Labour Department, labour welfare, statistical enquiries and information, special articles.

Rates of subscription: Re. 0.75 per copy—English 1s. 3d. Rs. 9 per annum

Subscriptions to be sent to: Superintendent, Government Printing, West Bengal, 38, Gopalnagar Road, Calcutta-27.

"The Tamilnadu
to give a brief reviving the field of indus
as well as Labour I stoppages, industriated reviving class, Industrial Tribuna cation also includ relating to industrial tribustrial tribus

Single Inland Foreign



TION OF THE DEPARTMENT OF RNMENT OF WEST BENGAL

egislations and notifications—both Central as of Supreme Court and of various High as of the State, Industrial Tribunal and of the State, Industrial Tribunal and the State, Industrial Tribunal and the State, Industrial Tribunal and the State, Industrial Tribunal and the State, Industrial Tribunal and the State, Industrial Tribunal and us of the Sinte, industrial Iribunal and illigence; notes on conciliations, collective activities of different Directorates under activities of different activities. ucuvines of anterent Directorates much welfare, statistical enquiries and informative welfare, statistical enquiries and

0.75 Per copy—English 1s. 3d. Superintendent, Government Printing, Vest Superintendent, Government Calculta 21. Bengal, 38, Gopalnagar Road, Calculta 22.

"The Tamilnadu Labour Journal" is a monthly publication aiming to give a brief review of the progress made by the State of Tamilnadu in the field of industrial relations. It caters to the needs of the employers as well as Labour by supplying statistical and other information on work stoppages, industrial disputes, trade unions, consumer price index number for working class, cost of living index number, summaries of awards of Industrial Tribunals and Labour Courts, agreements etc. The publication also includes articles from specialists in the various subjects relating to industrial relations.

	Si	ngle Copy	-	Annual subscription			
				Inland .	. Rs. 10.00		
٠	Foreign		Rs. 1·50	Foreign .	. Rs. 16.00		
				and the second	the second section of the second		

